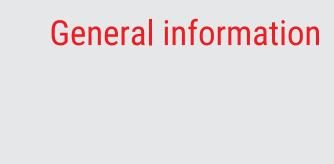


Contents

01	General information	5
02	Applications	13
03	Valve designs	47
	Diaphragm valves	
	Manually operated plastic diaphragm valves	
	Manually operated metal diaphragm valves	
	Pneumatically operated plastic diaphragm valves	
	M-block diaphragm valves	
	Diaphragm globe valves	94
	Manually operated diaphragm globe valves	
	Pneumatically operated diaphragm globe valves	
	Check valves	
	Butterfly valves	
	Manually operated butterfly valves	
	Pneumatically operated butterfly valves	132
	Motorized butterfly valves	
	Ball valves	
	Manually operated ball valvesPneumatically operated ball valves	
	Motorized ball valves	
04	Control systems	173
	Positioners and process controllers	
05	Measurement and control technology	183
	Electrical position indicators and combi switchboxes	
	Electrical position indicators	
	Combi switchboxes	
	Flowmeters	
	Electrical flowmeters	
	Pressure and temperature measurement devices	
06	Connection technology	227
07	Accessories	231
	Connection accessories	232
	Commissioning and maintenance accessories	234
	Clamping devices	235
	Position indicators and travel sensors	236
	Stroke limiters	237
	Manual override	238
	Sensor accessories	239
80	Valve knowledge	241
09	Product directory	258





GEMÜ Group

Through continuous innovative design and a focus on quality and proximity to our customers, GEMÜ is one of today's leading worldwide manufacturers of valves, measurement and control systems. We have achieved this status by investing extensively in application-focused research and development. After more than 55 years of healthy growth, Gert Müller, son of founder Fritz Müller, now directs our independent family-owned enterprise alongside his cousin Stephan Müller.





Reorganized – for even greater proximity to our customers.

With our wide product range, we offer solutions for the most varied customer groups.

To operate in a way that is more customer-oriented, strategic business units have been created:







Pharma, Food & Biotech

The Pharma, Food & Biotech business unit is the biggest business unit of the GEMÜ Group. With its large base of user knowledge and its efficient products, it is used for all the processes of the pharmaceutical, biotechnology and cosmetics industries as well as the food and beverage industries.

Industry


Due to the variety of industrial applications, the Industry business unit has specialized in five main industrial sectors. Regardless of whether it concerns industrial water treatment, chemical industry and environmental systems, mechanical engineering and processing industries or surface finishing, the Industry business unit can provide the right range for these and other areas of application.

Semiconductor

The Semiconductor business segment focuses on pure and ultra pure process media in many different areas of application. The focus here is on valves for systems in the production of semiconductors and microchips, the production of photovoltaic systems and batteries, and the manufacture of ultra high purity chemicals.







7



Global manufacture

We develop and manufacture virtually all products at six different locations. At sites in Germany, Switzerland, the USA, China, Brazil and France, we draw on our many years of experience in the manufacture of valves, measurement and control systems to offer you products and solutions worldwide which conform to GEMÜ standards of quality.

So that we can also continue to impress you with high quality and expert advice in the future, we are continually investing in modernizing our production centres.

Cleanroom plant

For critical fluid handling, there are stringent requirements for the purity and resistance of the components used. At the GEMÜ cleanroom plant in Emmen, Switzerland, our ultra pure valves, measurement and control systems and single-use products and medical products are injection-moulded, cleaned, assembled, tested and packaged under cleanroom conditions.

The factory uses the very latest manufacturing technologies and achieves cleanroom quality in accordance with ISO class 8 (in operation) as well as GMP class C. This level of quality applies to the entire manufacturing process – from material supply via production to subsequent assembly and packaging.

Diaphragm production


GEMÜ leaves nothing to chance in the development and manufacture of diaphragms. As well as many years of experience in the area of diaphragm valves, GEMÜ can draw on the Group's ever increasing expertise in the field of diaphragm production. In addition to the development of compounds, this also includes production and permanent control of the diaphragms during the manufacturing process. Random sampling of the finished products completes the comprehensive test cycle.

GEMÜ ensures its usual diaphragm quality thanks to the following measures:

- Raw materials are sourced exclusively from selected suppliers
- Comprehensive testing of the raw materials in our inhouse laboratory or in external, accredited institutions
- Storage of raw materials under controlled conditions
- Automated testing and documentation processes during production
- · State-of-the-art production facilities
- · The diaphragms are tested on our own test rigs







Technical consultation and service range

The correct installation and predictive maintenance of valves, measurement and control components are important prerequisites for efficient operation and optimum operating cycles for a plant. This is why we also support you in this regard and offer various additional services.

All-round service

Our well-trained advisors and service engineers support designers, equipment manufacturers and operators, in addition to service providers, in planning, configuring, commissioning and maintaining pipework components. They have in-depth knowledge of the market and can find the optimum technical and cost-effective product version for the relevant application from our comprehensive range. Repair and maintenance work can be carried out at the service centres or directly on site. If you wish, our qualified fitters can also assume responsibility for component inventory, data management and retrofitting for CONEXO.

Furthermore, we offer a variety of technical training courses. With a multi-stage training system and individual training models, we pass all the required knowledge and tools for installing and maintaining GEMÜ products on to employees from Installation and Service. This also includes an innovative, specially designed VR training course (virtual reality training). This lets you practise and internalize the movements required when carrying out maintenance work with CONEXO, for example.

Prepared for Industry 4.0

With CONEXO, we offer an RFID system architecture that enables clear identification of wearing parts, paperless maintenance and process documentation.

To meet the growing requirements of digitalization, we founded the start-up inevvo solutions in 2018. Its core expertise is the sale and further development of the CONEXO RFID system. This allows positive electronic identification of our valve components using the integrated RFID chip.

In addition, the CONEXO software supports the user with paperless maintenance. An app for mobile devices guides maintenance technicians through the fully customizable maintenance workflows step by step. Clear identification of components, coupled with innovative elements such as photo documentation or assessment schemes, ensures transparent and reliable maintenance. The recorded data can then be processed electronically. Further information can be obtained from www.inevvo-solutions.com









Applications



Semiconductor business segment

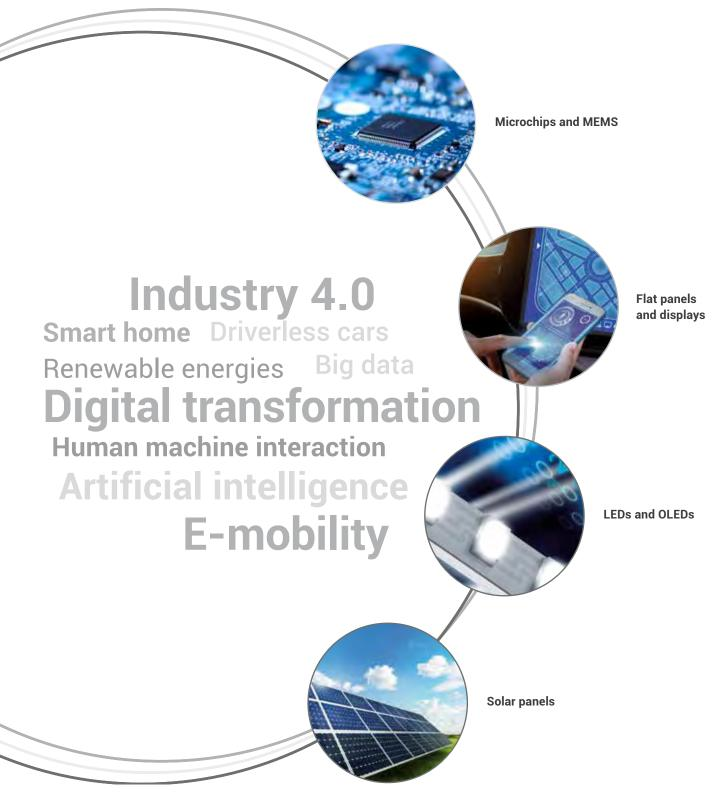
GEMÜ has excellent references for the use of valves in areas of application that have high purity requirements. Our products are used specifically for process equipment, ultra pure chemical supply systems, ultra pure water treatment plants and ultra pure water distribution installations.

Areas of application include the sectors of optics, medicine, photovoltaic systems, electronic systems and microelectronics, semiconductor production, the pharmaceutical industry, biotechnology and gene technology as well as precision mechanics and micromechanics.

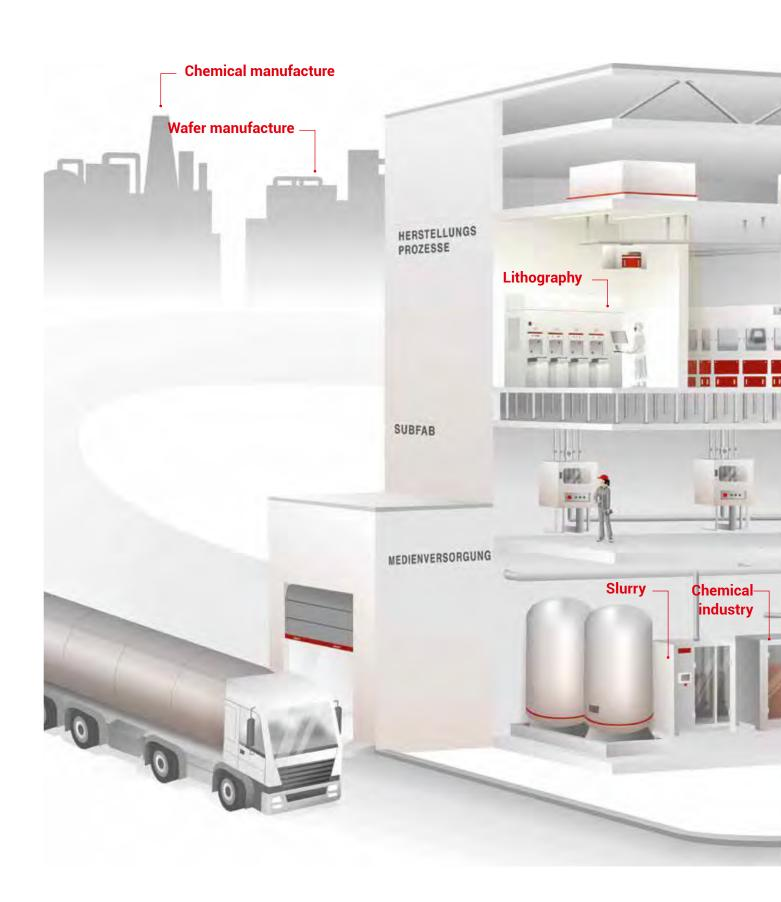
Valves for the age of digital transformation

Due to digitalization and increasing networking, highly efficient microchips, intelligent sensor technology and innovative end devices are increasingly in demand.

With our valves, we can provide you with products that put you in an ideal position to withstand the challenges of the digital age, such as rising pressure to reduce production costs, increasing automation and growing manufacturing complexity.



Areas of application







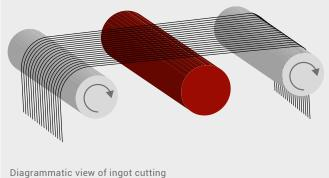
Wafer manufacture

Silicon (sand, quartz), which is a typical semiconductor (conductivity lies between that of conductors and nonconductors), is generally used to manufacture wafers. First, the silicon is melted and purified several times, chemically and metallurgically.

Out of this purified silicon melt, a silicon cylinder (ingot) is extracted from a seed crystal. Discs (wafers) of less than 1 mm are then sawn off from this. After that, the edges of the wafers are rounded off, lapped, etched and polished with diamond milling cutters.

The slurries used in the various process steps require reliable and robust valves, measurement and control systems.

- · High resistance to abrasive and corrosive media
- Long service life
- · Precise control of cutting and grinding slurries used



GEMÜ 687 Stainless steel diaphragm valves



Tried-and-tested functional principle

- · High Kv value
- · Long service life
- · Low-impact media handling

Highly resistant body materials

- Lined bodies made of SG iron or investment casting material with PFA/PP/hard rubber
- · Wide range of applications

Adaptable automation and sensor system

- · Position control
- Flow measurement
- Position feedback

Further product recommendations for wafer manufacture









Chemical manufacture

Numerous chemicals, slurries and solvents are required for semiconductor production. The varied processes in the chemical industry have stringent requirements for the valve technology employed here. Specific valve and component solutions are therefore much in demand when dealing with critical working media, high temperatures and high pressures.

- High purity materials and uncompromising resistance
- Long service life
- · Low-impact media handling at high Kv values



GEMÜ PurePlus ultra pure diaphragm valves made of PFA and PVDF



Tried-and-tested functional principle

- · High Kv value
- Long service life
- High resistance

Various valve body versions


- T body as an optimum solution for sampling
- 2/2-way body made of highly resistant PVDF

Adaptable automation and sensor system

- Pilot valves
- Flow measurement
- Positioner

Further product recommendations for chemical manufacture










Chemical supply

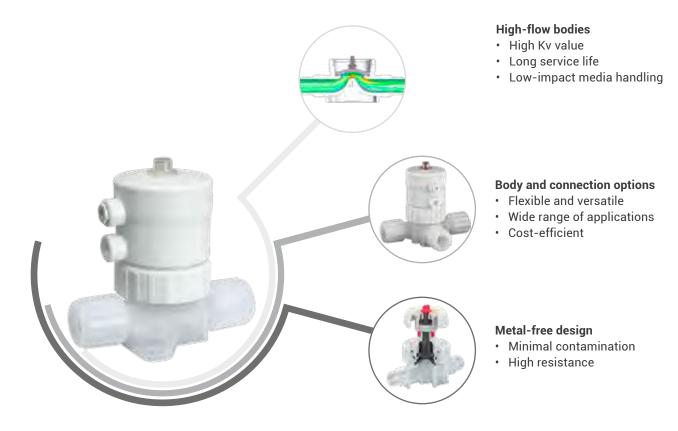
Chemicals are used in semiconductor production in virtually all processes, in particular for purifying, coating and etching. The corrosive, ultra high purity chemicals used there set stringent requirements in terms of the purity and resistance of the system and its components.

This is why diaphragm valves made of high-quality fluoropolymer plastics are particularly recommended for chemical mixing and supply systems.

- High purity materials and uncompromising resistance
- Long service life
- · Low-impact media handling at high Kv values



GEMÜ CleanStar Highly resistant diaphragm valves



Further product recommendations for chemical supply









Slurry supply

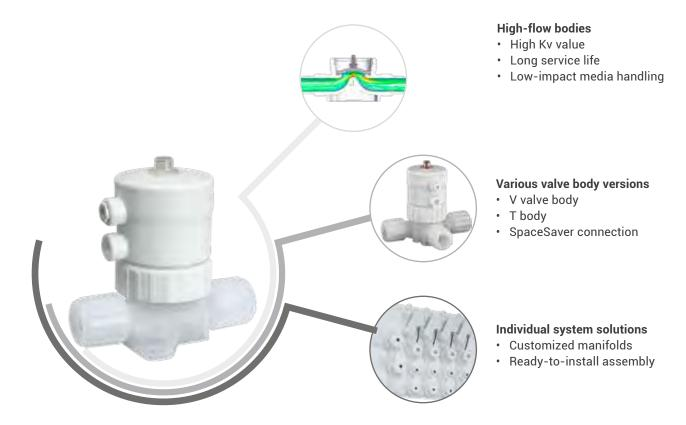
The safe of handling of abrasive media requires special attention right from the planning and design phase. Typically, abrasive media is required for differing process stages in semiconductor production.

GEMÜ products are used successfully in the production and supply of slurry as well as in the treatment and recycling of slurries.

- High purity materials and uncompromising resistance
- Long service life
- Low-impact media handling at high Kv values



GEMÜ CleanStar Highly resistant diaphragm valves



Further product recommendations for slurry supply









Solvent supply

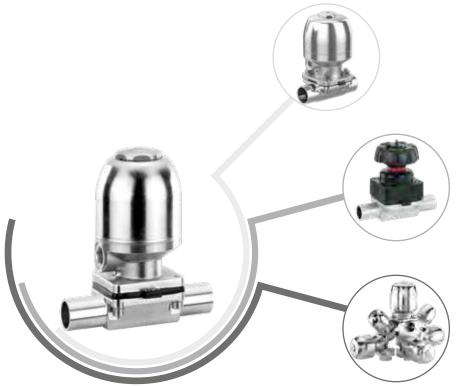
Organic solvents such as isopropanol, acetone and N-methylpyrrolidone (NMP) are generally used in the semiconductor industry to dissolve substances and for cleaning purposes. For example, in the lithography process, photoresist is removed with special solvents.

The critical and corrosive solvents set stringent requirements in terms of the chemical resistance and explosion protection of the system. This is why conductive materials such as stainless steel are generally used in this sector. PFA valves are also used in systems in which explosion protection is not relevant.

- Use of conductive materials acc. to ATEX certifications
- · High-grade surface finish of valve bodies
- · Low maintenance and installation costs



GEMÜ 650 BioStar stainless steel diaphragm valves



Tried-and-tested functional principle

- · High Kv value
- · Long service life
- Hermetic separation between medium and actuator

Various actuator versions

- Flexible and versatile
- · Wide range of applications
- Cost-efficient

Tailor-made block solutions

- · Can be adapted to suit the customer
- Space-saving design

Further product recommendations for solvent supply









Ultra pure water treatment

In process plants, ultra pure water and pure water play an increasingly significant role in the quality of the final products in high-tech production. Process plants require treated water at different levels of purity.

Therefore, GEMÜ diaphragm valves have proven valuable in the field of ultra pure water treatment and distribution installations in particular.

- High temperatures at simultaneously high pressures
- Low operating costs
- Any installation position and flow direction



GEMÜ PurePlus Ultra pure diaphragm valves made of PVDF



Tried-and-tested functional principle

- · High Kv value
- · Long service life
- · High resistance

Adaptable automation and sensor system

- · Pilot solenoid valves
- Flow measurement
- Positioner

Different body configurations

- T body as an optimum solution for sampling
- · Customized valve block solutions

Further product recommendations for ultra pure water treatment










Media distribution

"Valve manifold boxes" (VMBs) can be found on the level under the cleanroom. These act as an interface between the supply level and processing device and make the relevant media available to the processing devices.

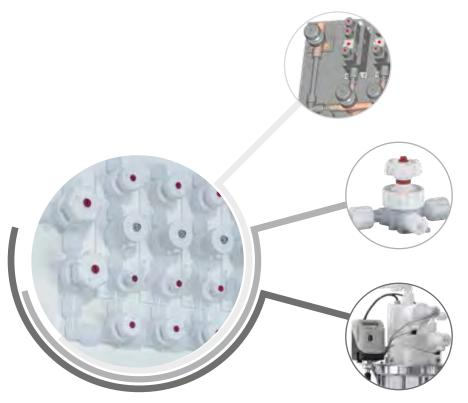
High flow and cost-efficiency are the decisive factors here, which is why GEMÜ CleanStar valves are offered as optimum complete manifolds for this application.

GEMÜ is responsible for engineering and design.

- High flow rates
- Simple installation
- Instrumentation



GEMÜ manifolds Valve manifolds as subsystems



Simple system integration

- Simple installation
- · "Plug and play"

Various valve body versions

- V valve body
- T body
- SpaceSaver connection

Complete system

- Valves, measurement and control components from a single source
- Can be adapted to suit the customer
- Pre-assembled delivery

Further product recommendations for media distribution









Lithography


Photolithography is a key process in semiconductor production. It involves circuit structures being transmitted onto the wafer through exposure.

To do so, light-sensitive paint is first applied to the wafers. Then the circuit structures located on a screen are transmitted onto the wafer using UV light. Areas with soluble paint are stripped again using a developer solution. The structures that develop then act as a template for the subsequent etching process.

- Compact design
- · Integrated automation components
- Dosing and control



GEMÜ PC50 iComLine M-block diaphragm globe valves



Versatile connection options and control versions

- Equal-percentage regulating cones
- · Linear regulating cones
- Customized regulating cones

Sensor integration

- Pressure measurement system
- Temperature sensors
- Flow measurement
- Heating elements

Modular design

- Flow-optimized design
- Simple replacement of individual block sections
- · Efficient inventory

Further product recommendations for the lithography process









Etching process

Etching processes are required to remove and clean layers of material from the silicon disc and to strip selectively determined areas of the wafer's surface (e.g. in line with the lithographically generated screens and structures). This is generally done using plasma-supported etching procedures, either wet chemical or free from moisture. Highly aggressive chemicals and gases are used in this case.

- Compact design
- Integrated automation components
- Extremely stringent requirements for purity and resistance



GEMÜ PC50 iComLine M-block diaphragm globe valves



Various connection options

- Flare
- Pillar
- · Butt weld spigot

Sensor integration

- Pressure measurement system
- Temperature sensors
- Flow measurement

Pretensioning element


- Long service life
- Tightness at fluctuating temperatures

Further product recommendations for the etching process









CMP

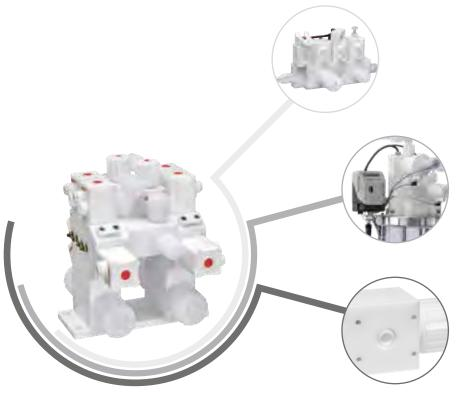
Chemical mechanical polishing (CMP) is one of the key technologies for manufacturing microelectronic switching circuits. To achieve the desired structures on the wafers, CMP process steps are sometimes repeated more than 30 times.

Particular significance is consequently given to handling slurries and cleaning media, which is why, in the process area, the GEMÜ iComLine series can definitively be counted on in this regard.

- Compact design
- Integrated automation components
- Extremely stringent requirements for purity and resistance



GEMÜ PC50 iComLine M-block diaphragm globe valves



Innovative valve design

- · Small footprint
- · Ideal for control applications
- · Very suitable for corrosive media

Sensor integration

- Pressure measurement system
- Temperature sensors
- Flow measurement

Sealing without O-ring

- Innovative sealing concept
- Fewer wearing parts
- Less maintenance

Further product recommendations for the CMP process










Analysis

The entire chemical and ultra pure water supply, chemical distribution, as well as chemical and waste water disposal and its treatment, is monitored and controlled using analysis. Integrating analysis into the process control system of semiconductor production also ensures, for instance, supply media with a stable etch rate based on automatic refilling. Through a precise control system and monitoring, media consumption is optimized and waste is reduced.

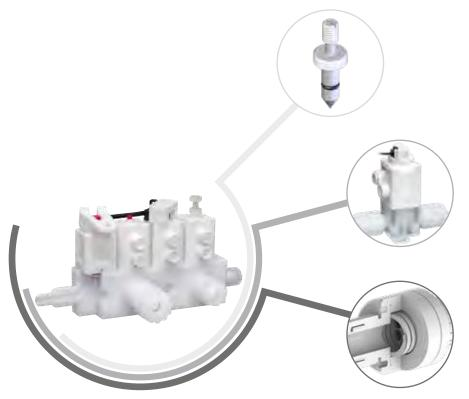
This requires compact valve solutions of small nominal sizes and sampling options that GEMÜ designs and manufactures in cooperation with its customers.

Process requirements

- · Dosing at minimum quantities
- Sampling options
- Extremely stringent demands regarding purity and resistance



GEMÜ PC50 iComLine M-block diaphragm globe valves



Fine-tuning options

- Sensor integration
- Integrated needle valves
- Integrated throttles

Electrical position indicator

- Intelligent process automation
- Available as retrofit solution

Integrated check valves

- Metal-free
- Cleanroom manufactured
- Compact design

Further product recommendations for processes of analysis









Waste water treatment

Industrial waste water treatment is important in state-ofthe-art semiconductor factories. The chemicals used to produce the wafers must be neutralized before disposal.


The waste water from the different processes sets strict demands for the components used in relation to physical and chemical resistance.

Process requirements

- · Physical and chemical resistance
- · High flow rates



GEMÜ R690 Low-maintenance plastic diaphragm valves



Flow-optimized valve body

- Optional flow direction
- Bodies and diaphragms available in different materials
- DN 15 to 100

Adaptable automation and sensor system

- Position control
- Flow measurement
- Position feedback

Tailor-made block solutions

- Valve block solutions can be adapted to suit the customer
- Space-saving design

Further product recommendations for waste water treatment









Chemical and slurry recovery

Recycling and recovering the chemicals/slurries that are used in semiconductor production processes is becoming increasingly important on both environmental and economic grounds.

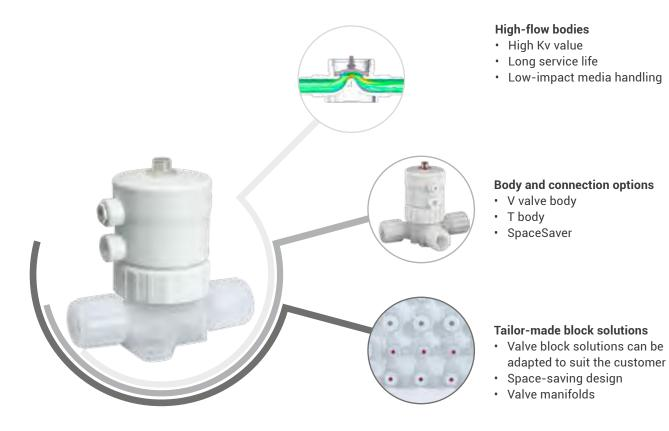
Here too, the valve solutions employed have a significant impact on the quality of the media recovered.

Process requirements

- Highest accuracy
- Highest purity
- Low costs



GEMÜ CleanStar Highly resistant diaphragm valves for corrosive and abrasive media



Further product recommendations for chemical and slurry recovery









Exhaust air purification and climate control

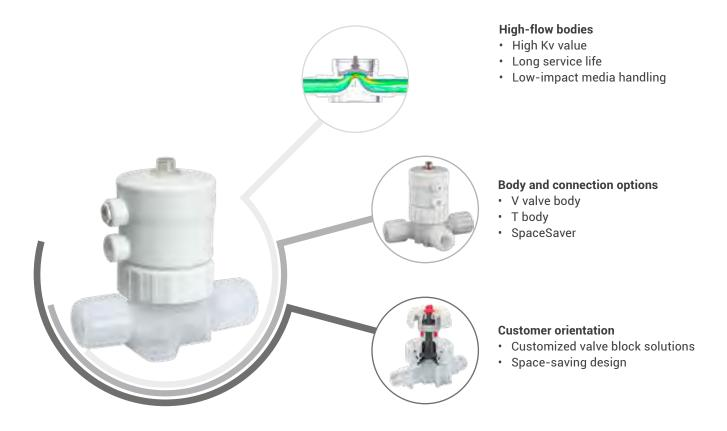
The various process steps in semiconductor production release process gases and other chemicals that are to some extent toxic, highly flammable or harmful for the environment. Therefore, state-of-the-art semiconductor factories feature professional exhaust air purification systems to emit these substances into the environment in a purified, harmless state.

Process requirements

- Purity
- Reliability
- Safety



GEMÜ CleanStar Ultra pure diaphragm valves




Further product recommendations for exhaust air purification and climate control











Valve types

Whether it is for water, gas or air – valves are used for shutting off or regulating a medium in piping. But which functional principle is the right one? The designations of various valve types are frequently more numerous than the types themselves. That is why we are giving you an overview here of the most common designs in the industrial plant and machinery sectors.

Valves with linear movement



Diaphragm valves

Diaphragm valves are the all-rounders in the world of valves.

One of their major advantages is that only two components come into contact with the working medium – the diaphragm and the valve body.

The flexible diaphragm becomes deformed via a compressor and, during the closing movement, is pressed onto the sealing weir of the valve body with a positive and non-positive fit.



Diaphragm globe valves

Valves that combine the advantages of the hermetic sealing of an actuator and the medium of a diaphragm valve with the advantages of a globe valve are designated as diaphragm globe valves.

The flexible PD (plug diaphragm) is compressed onto the valve seat for sealing. The actuator is hermetically separated from the medium by a diaphragm globe valve.

Rotating valves



Butterfly valves

If pipes are large, then butterfly valves are required. Most frequently, they are used for controlling mechanically pure liquids. In the right material combination, however, slightly abrasive liquids or gases pose no problem either.

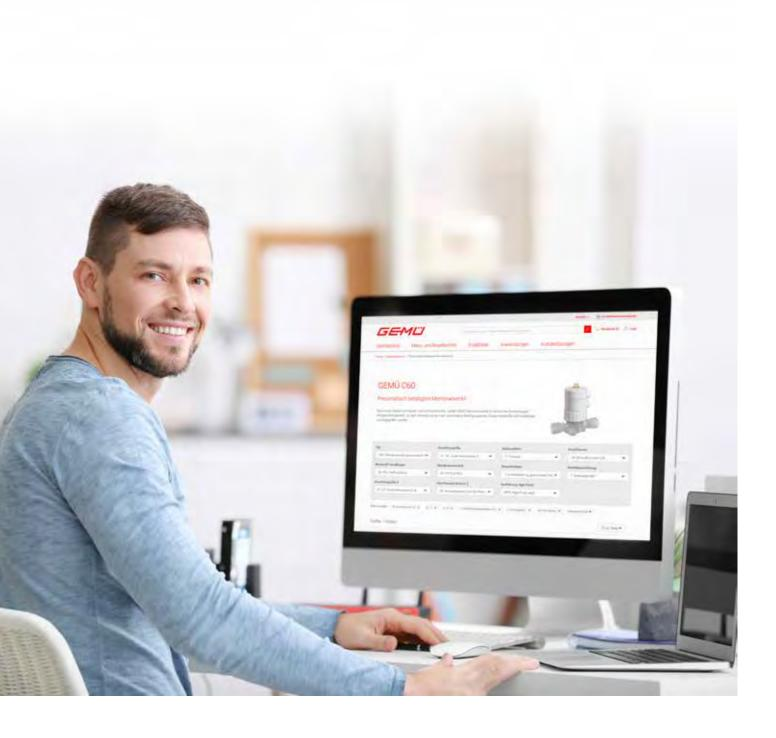
Butterfly valves comprise a ring-shaped body into which a liner and a butterfly disc are inserted. The disc swings 90° into the liner.



Ball valves

Ball valves are versatile and can also be used in extreme circumstances. This type of valve is particularly well-suited to safely shutting off liquid and gaseous media at a very high operating pressure.

The ball valve comprises a ball with a continuous hole, which sits in a body between sealing rings. The valve can be opened and closed by rotating it through 90°.

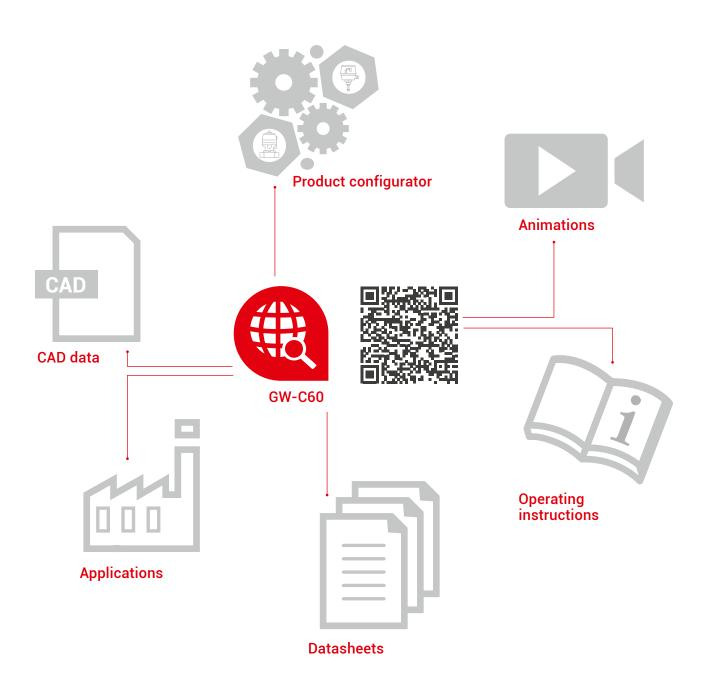


Configure easily online

With this product range, we want to offer you a quick overview of all standard products in our range. We have, therefore, listed the most important technical specifications for individual products in this catalogue. But there's still more to discover! On our website, you can find a great deal of further useful information, such as datasheets, operating instructions and animations, allowing you to configure a valve completely in line with your requirements.

Go directly to the online product page using the web code

The web code consists of the abbreviation "GW-" and the respective product type. For example, the GEMÜ C60 CleanStar diaphragm valve has the web code GW-C60. Enter the web code in the search window on the GEMÜ website <code>www.gemu-group.com</code> and you will be taken straight to the associated product page. Alternatively, you can scan the QR code.





Diaphragm valves

Description

Diaphragm valves are the all-rounders in the world of valves. One of their major advantages is that only two components come into contact with the working medium – the diaphragm and the valve body. Diaphragm valves are amongst the valve types with minimal deadleg and are, therefore, insensitive to particulate media and can be cleaned safely. They are the first choice for applications in which deposits of the medium are to be avoided at all costs.

The large material selection means that GEMÜ diaphragm valves are ideally suited for corrosive, abrasive or ultra pure media, which are often found in chemical engineering and in the industrial water treatment and processing industries.

Features

- · For ultra pure to heavily contaminated abrasive media
- Optional flow direction
- · Hermetic separation between medium and actuator
- · Very good cleanability

Typical working media

- · Inert and corrosive media
- · Clean and contaminated abrasive media
- Liquids and gases
- · Slurries and chemicals

Applications

- · Treatment of ultra pure, process and waste water
- · Chemical, slurry and solvent supply
- · Chemical production and filling
- · Ingot and wafer production
- Microchip manufacture
- Wet processes
- · Wafer cleaning
- Electroplating
- · Parts cleaning





Functional principle of diaphragm valves

Open





Closed

The diaphragm valve works thanks to the interaction of perfectly tuned components. These are the valve body, the shut-off diaphragm, the diaphragm fixing, the compressor as well as the actuator.

The flexible diaphragm becomes deformed via a compressor and, during the closing movement, is pressed onto the sealing weir of the valve body with a positive and non-positive fit. You can choose the flow direction here.

GEMÜ seal system

GEMÜ valve bodies are distinguished by a sealing bead running close to the seat diameter. The defined sealing edge between the valve body and the diaphragm makes it ideal for sterile applications. This measure reduces the ring-shaped gap between diaphragm and valve body in the external sealing area. This special feature makes GEMÜ diaphragm valves suitable for sterile applications. When developing our diaphragms, we also consider this crucial functional and design characteristic, which was developed by GEMÜ more than three decades ago and has been continually refined since then. This is the only way to ensure that our customers can rely on the valve as a complete unit.

GEMÜ diaphragms have been developed, tested, and approved for applications with GEMÜ valve bodies. Therefore GEMÜ does not recommend the use of other manufacturers' diaphragms with GEMÜ valve bodies. We shall not accept any liability resulting from the use of diaphragms of other manufacturers inside GEMÜ diaphragm valves.



GEMÜ seal system

Modular system for diaphragm valves

With the GEMÜ modular system, we offer you the opportunity to put together a suitable valve in line with your requirements. Discover all configuration options at www.gemu-group.com

Measurement and control technology

Electrical position indicators and combi switchboxes | Positioners and process controllers | Accessories



Actuators

Manual | Pneumatic | Motorized

Metal | Plastic



DiaphragmsEPDM | PTFE/EPDM | FKM



Bodies 2/2-way body | T body | Welding configurations | i-body | Multi-port body Metal | Plastic



Configure your valve online at www.gemu-group.com

Lined diaphragm valves

Lined valve bodies can be used if a valve is exposed to particularly heavy chemical or mechanical loads. The combination of robust body housing and durable plastics is preferable for corrosive media and safety-relevant systems, such as in the chemical industry.

At GEMÜ, we manufacture the injection moulding tools for the plastic linings ourselves.

Our special manufacturing processes and the sophisticated geometric suitability of the material transitions make lined GEMÜ valve bodies a long-term, high-quality application solution. For additional reliability of application, we carry out an individual inspection of each lining.

The lined GEMÜ valve bodies are produced exclusively using high-quality materials and only at selected and certified foundries.

This is how high-quality, lined diaphragm valves are developed at $\operatorname{GEM\ddot{U}}$

- Injection moulding is carried out via a central sprue from below through the valve weir, preventing the plastic layer from detaching from the metal body under vacuum operating conditions
- The metal/plastic material transition is designed at the pipe connections so that the plastic lining is fixed axially inside the pipe and no stress damage can occur as a result of thermal expansion
- A temperature-resistant coating on the metal bodies prepared for injection provides a high level of corrosion protection for the metal surface even underneath the plastic layer

Lining/injection moulding

GEMÜ injects the plastic valve body linings subject to strict quality controls, e.g. spark testing.

When selecting the materials for the lining, you can choose between polypropylene (PP) and fluoroplastics (PFA), as well as soft and hard rubber.

Using an extruder, fluid thermoplastics and elastomers are injected between the metal bodies and into the metal mould core inside the bodies. The lining thickness can, therefore, be defined precisely – and at a consistently high quality.

Coating

In demanding ambient conditions, valves also need special external protection. This is why GEMÜ offers different coating solutions:

- · Metal, paint or synthetic powder coating
- Coating applied by galvanization, painting or immersion/ enamelling
- · Thin coating, less material coating
- Materials such as zinc, chrome, epoxy, phenol resins, nylon or fluoroplastics are used as coating materials.





Single-use valves

GEMÜ also offers diaphragm valves for single use. These are designated as single-use valves and are used if it is crucial to avoid cross-contamination or if a simplified plant design is required. Secondary processes once required for cleaning and sterilization (CIP/SIP) are no longer at all necessary in single-use systems and processes. The necessary purity is guaranteed by using gamma rays to sterilize all the process components used.

Unlike with a conventional diaphragm valve, the two media wetted components (valve body and diaphragm) are sealed together. This produces the central component, the single-use valve body, which is removed from the manual actuator and disposed of after a single use. The actuator remains in the system for multiple use. The single-use diaphragm valve body and the actuator are joined using a clamp. These are locked together and unlocked through a defined opening and closing procedure.







Overview

GEMÜ type	C67 CleanStar	677HP PurePlus	617	R677					
Special feature	High-Flow valve body			High-Flow valve body					
Nominal sizes	DN 4 to 25	DN 15 to 100	DN 12 to 20	DN 15 to 100					
Media temperature	-10 to 150 °C	-20 to 80 °C	-10 to 80 °C	-10 to 80 °C					
Ambient temperature	0 to 60 °C	-10 to 60 °C	-10 to 50 °C	-10 to 50 °C					
Operating pressure	0 to 6 bar	0 to 10 bar	0 to 6 bar	0 to 10 bar					
Connection types									
Flange	-	-	-	•					
Flare	•	-	•	-					
Flare SpaceSaver	•	-	-	-					
PrimeLock®	•	-	-	-					
PrimeLock® SpaceSaver	•	-	-	-					
Solvent cement socket	-	-	•	-					
Spigot	•	•	•	•					
Super 300 Type Pillar®		_							
SpaceSaver	•	-	_	-					
Threaded connection	-	-	•	-					
Union end	•	-	•	•					
Body materials									
ABS	-	-	-	•					
Inliner PFA / Outliner	_	•	_	_					
PVDF	-	·	-	-					
Inliner PP-H/outliner PP	-	-	-	•					
Inliner PVDF/outliner PP	-	-	-	•					
PFA	•	-	-	-					
PP	-	-	•	•					
PP-H	•	-	•	-					
PVC-U	-	-	•	•					
PVDF	-	•	•	•					
Conformities									
EAC	•	•	•	•					
FDA	•	•	•	•					
NSF	-	-	•	•					
TA Luft (German Clean Air	•		_	_					
Act)									

Technical data depends on the respective configuration - see datasheet or Product Selection Tool

GEMÜ C67 CleanStar Manually operated diaphragm valve

The GEMÜ C67 HPW CleanStar ultra-pure 2/2-way diaphragm valve is manually operated. All media wetted parts are made of PFA or PTFE.

Features

- · High purity due to cleanroom manufacturing
- · High Flow version
- · High flow rates
- · Minimal deadleg
- · Optional flow direction
- · Also available as T valve
- The valve is available with ECTFE union nut as an option.
 Thus you achieve: brief equipment rinsing times, clearly improved
 Kv values (High Flow), high "MTBF" and reduced costs





Technical specifications

Media temperature: -10 to 150 °C

Ambient temperature: 0 to 60 °C

Operating pressure: 0 to 6 bar

Nominal sizes: DN 4 to 25

Connection types: Flare | Flare SpaceSaver | PrimeLock® | PrimeLock® SpaceSaver | Spigot |

Super 300 Type Pillar® SpaceSaver | Union end

Connection standards: DIN

Body materials: PFA | PP-H, grey | PP-H, natural | PVDF

Diaphragm materials: PTFE/EPDM

Conformities: EAC | FDA | TA Luft (German Clean Air Act)

Go online!





GEMÜ 677HP PurePlus Manually operated diaphragm valve

The GEMÜ 677 HPW 2/2-way diaphragm valve has a low maintenance plastic handwheel and is manually operated. An integral optical position indicator is standard.

Features

- · High flow rates
- · Minimal deadleg
- · Optional flow direction and installation position
- Due to its design particularly suitable for polishing agents and slurries
- · Extensive range of accessories





Technical specifications

Media temperature: -20 to 80 °C

Ambient temperature: -10 to 60 °C

Operating pressure: 0 to 10 bar

Nominal sizes: DN 15 to 100

Body configurations: 2/2-way body ∣ T body

Connection types: Spigot
Connection standards: DIN

Body materials: Inliner PFA / Outliner PVDF, carbon fibre reinforced | PVDF

Diaphragm materials:PTFE/EPDMConformities:EAC | FDA

Go online!





GEMÜ 617 Manually operated diaphragm valve

The GEMÜ 617 2/2-way diaphragm valve has a low maintenance plastic bonnet and is manually operated. An integral optical position indicator is standard.

Features

- · High flow rates
- · Integral optical position indicator
- · Choice of various body materials and connection types









Technical specifications

Media temperature:-10 to 80 °CAmbient temperature:-10 to 50 °COperating pressure:0 to 6 barNominal sizes:DN 12 to 20Body configurations:2/2-way body

Connection types: Flare | Solvent cement socket | Spigot | Threaded connection | Union end

Connection standards: BS | DIN | ISO

Body materials: PP, reinforced | PP-H, natural | PVC-U, grey | PVDF

Diaphragm materials: EPDM | FKM | NBR | PTFE/EPDM

Conformities: EAC | FDA | NSF

Go online!





GEMÜ R677 Manually operated diaphragm valve

The GEMÜ R677 2/2-way diaphragm valve has a low maintenance plastic bonnet and is manually operated. An integral optical position indicator is standard. The high-flow valve body provides compact dimensions at high flow rates.

Features

- · Same mounting height planes over multiple nominal sizes
- · Integral optical position indicator
- Compact system design thanks to flow-optimized high-flow valve bodies









Technical specifications

Media temperature:-10 to 80 °CAmbient temperature:-10 to 50 °COperating pressure:0 to 10 barNominal sizes:DN 15 to 100Body configurations:2/2-way body

Connection types: Flange | Spigot | Union end

Connection standards: ANSI | ASTM | BS | DIN | EN | ISO | JIS

Body materials: ABS | Inliner PP-H, grey / outliner PP, reinforced | Inliner PVDF/outliner PP, reinforced |

PP, reinforced $\, \mid \, \, \mathsf{PVC}\text{-U}, \, \mathsf{grey} \, \mid \, \, \mathsf{PVDF} \,$

Diaphragm materials: EPDM | FKM | NBR | PTFE/EPDM

Conformities: EAC | FDA | NSF

Go online







Overview

GEMÜ type	601 / 612 / 673	602	675	653 BioStar	654 BioStar
Nominal sizes	DN 4 to 65	DN 4 to 15	DN 15 to 150	DN 10 to 100	DN 4 to 100
Media temperature	-10 to 100 °C	-10 to 100 °C	-10 to 100 °C	-10 to 100 °C	-10 to 100 °C
Ambient temperature	0 to 60 °C	0 to 60 °C	0 to 60 °C	0 to 60 °C	0 to 60 °C
Operating pressure	0 to 10 bar	0 to 10 bar	0 to 10 bar	0 to 10 bar	0 to 10 bar
Connection types					
Clamp	•	•	-	•	•
Flange	•	•	•	•	•
Spigot	•	•	-	•	•
Threaded connection	•	•	•	•	•
Body materials					
1.4408	•	•	-	•	•
1.4408, lined	-	-	-	•	•
1.4435	•	•	-	•	•
1.4435 (316L)	•	•	-	•	•
1.4435 (BN2)	•	•	-	•	•
1.4539	•	•	-	•	•
EN-GJL-250	-	-	•	-	-
EN-GJS-400-18-LT, lined	•	-	•	-	-
EN-GJS-500-7, lined	-	-	•	-	-
Conformities					
3A	•	•	-	•	•
CRN	•	•	-	•	•
EAC	•	•	•	•	•
FDA	•	•	•	•	•
Oxygen	•	•	-	•	•
Reg. (EU) No. 10/2011	•	•	•	•	•
Regulation (EC) No. 1935/2004	•	•	•	•	•
Regulation (EC) No. 2023/2006	•	•	-	•	•
TA Luft (German Clean Air Act)	•	•	•	•	•
USP	•	•	-	•	•

GEMÜ 601 / 612 / 673 Manually operated diaphragm valve

The GEMÜ 601/612/673 2/2-way diaphragm valves have temperature-resistant plastic handwheels and are manually operated. A closing stroke limiter or a seal adjuster to increase service life of the diaphragm and an optical position indicator are integrated as standard.

Features

- · Compact design (ideal when space is at a premium)
- · CIP/SIP capable
- · Autoclave capability
- Long diaphragm service life thanks to patented closing stroke limiter
- Continuous minimum flow regulation thanks to closing stroke limiter
- · Optional PVDF handwheel available in white (not autoclavable)





Technical specifications

Media temperature: -10 to 100 °C

Ambient temperature: 0 to 60 °C

Operating pressure: 0 to 10 bar

Nominal sizes: DN 4 to 65

Body configurations: 2/2-way body | i-body | Multi-port body | T body | Tank valve body |

Welding configuration

Connection types: Clamp | Flange | Spigot | Threaded connection

Connection standards: ANSI | ASME | BS | DIN | EN | ISO | JIS | SMS

Body materials: 1.4408, investment casting material | 1.4435 (316L), forged material |

1.4435 (BN2), forged material | 1.4435, investment casting material | 1.4539 (904L), forged material | EN-GJS-400-18-LT, SG iron material

Body lining: PFA | PP

Diaphragm materials: EPDM | FKM | PTFE/EPDM

Conformities: 3A | CRN | EAC | FDA | Oxygen | Reg. (EU) No. 10/2011 |

Regulation (EC) No. 1935/2004 | Regulation (EC) No. 2023/2006 |

TA Luft (German Clean Air Act) | USP













GEMÜ 602 Manually operated diaphragm valve

The GEMÜ 602 2/2-way diaphragm valve has a stainless steel handwheel and is manually operated. Bonnet and internals are made entirely from stainless steel. A closing stroke limiter to increase service life of the diaphragm and an optical position indicator are integrated as standard.

Features

- · Compact design (ideal when space is at a premium)
- · CIP/SIP capable
- · Autoclave capability
- Long diaphragm service life thanks to patented closing stroke limiter
- Continuous minimum flow regulation thanks to closing stroke limiter





Technical specifications

Media temperature: -10 to 100 °C

Ambient temperature: 0 to 60 °C

Operating pressure: 0 to 10 bar

Nominal sizes: DN 4 to 15

Body configurations: 2/2-way body | i-body | Multi-port body | T body | Tank valve body |

Welding configuration

Connection types: Clamp | Flange | Spigot | Threaded connection

ANSI | ASME | BS | DIN | EN | ISO | JIS | SMS

Body materials: 1.4408, investment casting material | 1.4435 (316L), forged material |

1.4435 (BN2), forged material | 1.4435, investment casting material |

1.4539 (904L), forged material

Diaphragm materials: EPDM | FKM | PTFE/EPDM

Conformities: 3A | CRN | EAC | FDA | Oxygen | Reg. (EU) No. 10/2011 |

Regulation (EC) No. 1935/2004 | Regulation (EC) No. 2023/2006 |

TA Luft (German Clean Air Act) | USP

Go online





GEMÜ 675 Manually operated diaphragm valve

The GEMÜ 675 2/2-way diaphragm valve has a metal handwheel and is manually operated. An integral optical position indicator is standard.

Features

- · Suitable for particulate and abrasive media
- · Various lining materials are available for a wide range of media
- · Standard integral optical position indicator





Technical specifications

Media temperature:-10 to 100 °CAmbient temperature:0 to 60 °COperating pressure:0 to 10 barNominal sizes:DN 15 to 150Body configurations:2/2-way body

Connection types: Flange | Threaded connection
Connection standards: ANSI | BS | DIN | EN

Body materials: EN-GJL-250, cast iron material | EN-GJS-400-18-LT, SG iron material |

EN-GJS-500-7, ductile iron material

Body lining: Hard rubber | PFA | PP

Diaphragm materials: CR | EPDM | FKM | NBR | PTFE/EPDM

Conformities: EAC | FDA | Reg. (EU) No. 10/2011 | Regulation (EC) No. 1935/2004 |

TA Luft (German Clean Air Act)

Go online





GEMÜ 653 BioStar Manually operated diaphragm valve

The GEMÜ 653 2/2-way diaphragm valve has a stainless steel bonnet and is manually operated. The valve features a handwheel made of temperature and chemical resistant plastic. An integral optical position indicator is standard.

Features

- · CIP/SIP capable
- · Autoclave capability
- · Extensive range of accessories available
- Opening stroke and closing stroke limiter
- Handwheel locking available upon request (electric or mechanical)
- · Configurable with proximity switches for position feedback





Technical specifications

Media temperature:-10 to 100 °CAmbient temperature:0 to 60 °COperating pressure:0 to 10 barNominal sizes:DN 10 to 100

Body configurations: 2/2-way body | i-body | Multi-port body | T body | Tank valve body |

Welding configuration

Connection types: Clamp | Flange | Spigot | Threaded connection

ANSI | ASME | BS | DIN | EN | ISO | JIS | SMS

Body materials: 1.4408, investment casting material | 1.4435 (316L), forged material |

1.4435 (BN2), forged material | 1.4435, investment casting material |

1.4539 (904L), forged material

Body lining: PFA

Diaphragm materials: EPDM | FKM | PTFE/EPDM

Conformities: 3A | CRN | EAC | FDA | Oxygen | Reg. (EU) No. 10/2011 |

Regulation (EC) No. 1935/2004 | Regulation (EC) No. 2023/2006 |

TA Luft (German Clean Air Act) | USP

Go online





GEMÜ 654 BioStar Manually operated diaphragm valve

The GEMÜ 654 2/2-way diaphragm valve has a stainless steel bonnet and is manually operated. The valve has a handwheel made from stainless steel. An integral optical position indicator is standard.

Features

- · Handwheel design allows minimal heat sink
- · CIP/SIP capable
- · Autoclave capability
- Extensive range of accessories available
- · Opening stroke and closing stroke limiter
- Handwheel locking available upon request (electric or mechanical)
- · Configurable with proximity switches for position feedback





Technical specifications

Media temperature: -10 to 100 °C

Ambient temperature: 0 to 60 °C

Operating pressure: 0 to 10 bar

Nominal sizes: DN 4 to 100

Body configurations: 2/2-way body | i-body | Multi-port body | T body | Tank valve body |

Welding configuration

Connection types: Clamp | Flange | Spigot | Threaded connection

Connection standards: ANSI | ASME | BS | DIN | EN | ISO | JIS | SMS

Body materials: 1.4408, investment casting material | 1.4435 (316L), forged material |

1.4435 (BN2), forged material | 1.4435, investment casting material |

1.4539 (904L), forged material

Body lining: PFA

Diaphragm materials: EPDM | FKM | PTFE/EPDM

Conformities: 3A | CRN | EAC | FDA | Oxygen | Reg. (EU) No. 10/2011 |

Regulation (EC) No. 1935/2004 | Regulation (EC) No. 2023/2006 |

TA Luft (German Clean Air Act) | USP

Go online







Overview

GEMÜ type	C60 CleanStar	600HP	610
Special feature	High-Flow valve body		
Nominal sizes	DN 4 to 25	DN 40 to 50	DN 12 to 20
Media temperature	-10 to 150 °C	0 to 90 °C	-10 to 80 °C
Ambient temperature	0 to 60 °C	0 to 60 °C	-10 to 50 °C
Operating pressure	0 to 6 bar	0 to 6 bar	0 to 6 bar
Connection types			
Flange	-	-	-
Flare	•	-	•
Flare SpaceSaver	•	-	-
PrimeLock®	•	-	-
PrimeLock® SpaceSaver	•	-	-
Solvent cement socket	-	-	•
Spigot	•	•	•
Super 300 Type Pillar® SpaceSaver	•	-	-
Threaded connection	-	-	•
Union end	•	-	•
Body materials			
ABS	-	-	-
Inliner PFA / Outliner PVDF	-	•	-
Inliner PP-H/outliner PP	-	-	-
Inliner PVDF/outliner PP	-	-	-
PFA	•	-	-
PP	-	-	•
PP-H	•	-	•
PVC-U	-	-	•
PVDF	•	-	•
Conformities			
EAC	•	•	•
FDA	•	•	•
NSF	-	-	•
TA Luft (German Clean Air Act)	•	-	-

Technical data depends on the respective configuration - see datasheet or Product Selection Tool

GEMÜ type	630	R690	690HP PurePlus
			4
Special feature		High-Flow valve body	
Nominal sizes	DN 12 to 20	DN 15 to 100	DN 15 to 100
Media temperature	-10 to 80 °C	-10 to 80 °C	-10 to 80 °C
Ambient temperature	-10 to 50 °C	-10 to 50 °C	-5 to 50 °C
Operating pressure	0 to 6 bar	0 to 10 bar	0 to 10 bar
Connection types			
Flange	-	•	-
Flare	•	-	-
Flare SpaceSaver	-	-	-
PrimeLock®	-	-	-
PrimeLock® SpaceSaver	-	-	-
Solvent cement socket	•	-	-
Spigot	•	•	•
Super 300 Type Pillar®	_	_	_
SpaceSaver	_	_	_
Threaded connection	•	-	-
Union end	•	•	-
Body materials			
ABS	-	•	-
Inliner PFA / Outliner PVDF	-	-	-
Inliner PP-H/outliner PP	-	•	•
Inliner PVDF/outliner PP	-	•	-
PFA	-	-	-
PP	•	•	-
PP-H	•	-	-
PVC-U	•	•	-
PVDF	•	•	•
Conformities			
EAC	•	•	•
FDA	•	•	-
NSF	•	•	-
TA Luft (German Clean Air Act)	-	-	-

Technical data depends on the respective configuration - see datasheet or Product Selection Tool

GEMÜ C60 CleanStar Pneumatically operated diaphragm valve

The GEMÜ C60 CleanStar® ultra pure 2/2-way diaphragm valve has a plastic piston actuator and is pneumatically operated. A stroke limiter and an optical position indicator are integrated as standard. All media wetted parts are made of PFA or PTFE.

Features

- · High purity due to cleanroom manufacturing
- High Flow version
- · High flow rates
- Minimal deadleg
- · Optional flow direction
- · Also available as T valve
- The valve is available with ECTFE union nut as an option.
 Thus you achieve: brief equipment rinsing times, clearly improved
 Kv values (High Flow), high "MTBF" and reduced costs









Technical specifications

Media temperature: -10 to 150 °C

Ambient temperature: 0 to 60 °C

Operating pressure: 0 to 6 bar

Nominal sizes: DN 4 to 25

Body configurations: 2/2-way body ∣ T body

Connection types: Flare | Flare SpaceSaver | PrimeLock® | PrimeLock® SpaceSaver | Spigot |

Super 300 Type Pillar® SpaceSaver | Union end

Connection standards: DIN

Body materials: PFA | PP-H, grey | PP-H, natural | PVDF

Diaphragm materials: PTFE/EPDM

Conformities: EAC | FDA | TA Luft (German Clean Air Act)

Go online!





GEMÜ 600HP Pneumatically operated diaphragm valve

The GEMÜ 600 HP 2/2-way diaphragm valve has a low maintenance plastic piston actuator and is pneumatically operated. A stroke limiter, a manual override and an optical position indicator are integrated as standard.

Features

- · High flow rates
- · Minimal deadleg
- Optional flow direction and installation position
- Due to its design particularly suitable for polishing agents and slurries
- · Extensive range of accessories







Technical specifications

Media temperature: 0 to 90 °C Ambient temperature: 0 to 60 °C Operating pressure: 0 to 6 bar Nominal sizes: DN 40 to 50 **Body configurations:** 2/2-way body

Connection types: Spigot **Connection standards:** DIN

Body materials: Inliner PFA / Outliner PVDF

Diaphragm materials: PTFE/EPDM **Conformities:** EAC | FDA

Go online!





GEMÜ 610

Pneumatically operated diaphragm valve

The GEMÜ 610 2/2-way diaphragm valve has a low maintenance plastic piston actuator and is pneumatically operated. An integral optical position indicator is standard. Normally Closed (NC), Normally Open (NO) and Double Acting (DA) control functions are available.

Features

- · Same mounting height planes over multiple nominal sizes
- · High flow rates
- Integral optical position indicator and closing stroke limiter as standard
- · Option with electrical position indicator











Technical specifications

Media temperature:-10 to 80 °CAmbient temperature:-10 to 50 °COperating pressure:0 to 6 barNominal sizes:DN 12 to 20Body configurations:2/2-way body

Connection types: Flare | Solvent cement socket | Spigot | Threaded connection | Union end

Connection standards: BS | DIN | ISO

Body materials: PP, reinforced | PP-H, natural | PVC-U, grey | PVDF

Diaphragm materials: EPDM | FKM | NBR | PTFE/EPDM

Conformities: EAC | FDA | NSF

Go online





GEMÜ 630

Pneumatically operated diaphragm valve

The GEMÜ 630 2/2-way diaphragm valve has a low-maintenance plastic piston actuator and is pneumatically operated. An integral optical position indicator is standard. The valve is also equipped with a stroke limiter. Normally Closed (NC), Normally Open (NO) and Double Acting (DA) control functions are available.

Features

- · Variable spring set for applications with low control pressure
- Mounting plates for height compensation of differing body dimensions and nominal sizes available
- · Extensive range of accessories











Technical specifications

Media temperature:-10 to 80 °CAmbient temperature:-10 to 50 °COperating pressure:0 to 6 barNominal sizes:DN 12 to 20Body configurations:2/2-way body

Connection types: Flare | Solvent cement socket | Spigot | Threaded connection | Union end

Connection standards: ANSI | BS | DIN | EN | ISO

Body materials: PP, reinforced | PP-H, natural | PVC-U, grey | PVDF

Diaphragm materials: EPDM | FKM | NBR | PTFE/EPDM

Conformities: EAC | FDA | NSF

Go online





GEMÜ R690

Pneumatically operated diaphragm valve

The GEMÜ R690 2/2-way diaphragm valve has a low maintenance membrane actuator and is pneumatically operated. Normally Closed (NC), Normally Open (NO) and Double Acting (DA) control functions are available. The valve body provides compact dimensions at high flow rates.

Features

- · Same mounting height planes over multiple nominal sizes
- Compact system design thanks to flow-optimized high-flow valve bodies
- · Reduced control air consumption
- Modified spring sets available for applications with reduced control pressure











Technical specifications

Media temperature:-10 to 80 °CAmbient temperature:-10 to 50 °COperating pressure:0 to 10 barNominal sizes:DN 15 to 100Body configurations:2/2-way body

Connection types: Flange | Spigot | Union end

Connection standards: ANSI | ASTM | BS | DIN | EN | ISO | JIS

Body materials: ABS | Inliner PP-H, grey / outliner PP, reinforced | Inliner PVDF/outliner PP, reinforced |

PP, reinforced | PVC-U, grey | PVDF

Diaphragm materials: EPDM | FKM | NBR | PTFE/EPDM

Conformities: EAC | FDA | NSF

Go online





GEMÜ 690HP PurePlus Pneumatically operated diaphragm valve

The GEMÜ 690HP 2/2-way diaphragm valve has a low-maintenance membrane actuator and is pneumatically operated. "Normally closed" (NC), "Normally open" (NO) and "Double acting" (DA) control functions are available.

Features

- · Compact, lightweight construction and high performance
- · High flow rates
- Minimal deadleg
- · Proven long life membrane actuator
- · Leak detection hole
- · Simple diaphragm replacement





Technical specifications

Media temperature: -10 to 80 °C

Ambient temperature: -5 to 50 °C

Operating pressure: 0 to 10 bar

Nominal sizes: DN 15 to 100

Body configurations: 2/2-way body ∣ T body

Connection types: Spigot
Connection standards: DIN

Body materials: Inliner PP-H, grey / outliner PP, reinforced

Inliner PP-H, natural / Outliner PP, reinforced │ PVDF

Diaphragm materials: PTFE/EPDM

Conformities: EAC

Go online!







Overview

GEMÜ type	650 BioStar	605 / 625 / 687	615 / 695	620
				0
Nominal sizes	DN 4 to 100	DN 4 to 100	DN 10 to 50	DN 15 to 150
Media temperature	-10 to 100 °C	-10 to 100 °C	-10 to 80 °C	0 to 100 °C
Ambient temperature	0 to 60 °C	0 to 60 °C	0 to 60 °C	0 to 60 °C
Operating pressure	0 to 10 bar	0 to 8 bar	0 to 10 bar	0 to 10 bar
Connection types				
Clamp	•	•	•	-
Flange	•	•	•	•
Spigot	•	•	•	-
Threaded connection	•	•	•	•
Body materials				
1.4408	•	•	•	-
1.4408, lined	•	•	•	-
1.4435	•	•	•	-
1.4435 (316L)	•	•	•	-
1.4435 (BN2)	•	•	•	-
1.4539	•	•	•	-
CW617N	-	-	•	-
EN-GJL-250	-	-	•	•
EN-GJS-400-18-LT, lined	-	•	•	•
EN-GJS-500-7, lined	-	-	-	•
Conformities				
3A	•	-	-	-
BSE/TSE	•	•	•	-
CRN	•	•	-	-
EAC	•	•	•	•
FDA	•	•	•	•
Oxygen	•	•	•	-
Reg. (EU) No. 10/2011	•	•	•	-
Regulation (EC) No. 1935/2004	•	•	•	-
Regulation (EC) No. 2023/2006	•	•	•	-
SIL	•	•	-	-
TA Luft (German Clean Air Act)	•	•	-	•
USP	•	•	•	-

GEMÜ 650 BioStar Pneumatically operated diaphragm valve

The GEMÜ 650 BioStar 2/2-way diaphragm valve has a stainless steel piston actuator and is pneumatically operated. The valve is designed for use in a sterile environment. All actuator parts are made from stainless steel (except seals). The compression springs of diaphragm sizes 80 and 100 are made of epoxy coated spring steel. Normally Closed (NC), Normally Open (NO) and Double Acting (DA) control functions are available. An integral optical position indicator is standard.

Features

- · Compact design (ideal when space is at a premium)
- · CIP/SIP capable
- · Autoclave capability, depending on version
- · Controlled exhaust air duct available as an option
- Wide range of adaptation options for add-on components and accessories















Technical specifications

Media temperature:-10 to 100 °CAmbient temperature:0 to 60 °COperating pressure:0 to 10 barNominal sizes:DN 4 to 100

Body configurations: 2/2-way body | i-body | Multi-port body | T body | Tank valve body |

Welding configuration

Connection types: Clamp | Flange | Spigot | Threaded connection

Connection standards: ANSI | ASME | BS | DIN | EN | ISO | JIS | SMS

Body materials: 1.4408, investment casting material | 1.4435 (316L), forged material |

1.4435 (BN2), forged material | 1.4435, investment casting material |

1.4539 (904L), forged material

Body lining: PFA

Diaphragm materials: EPDM | PTFE/EPDM

Conformities: 3A | BSE/TSE | CRN | EAC | FDA | Oxygen | Reg. (EU) No. 10/2011 |

Regulation (EC) No. 1935/2004 | Regulation (EC) No. 2023/2006 | SIL |

TA Luft (German Clean Air Act) | USP

Go online





GEMÜ 605 / 625 / 687

Pneumatically operated diaphragm valve

The GEMÜ 605/625/687 2/2-way diaphragm valves have a low maintenance plastic actuator and are pneumatically operated. The valves have a metal distance piece. An integral optical position indicator is standard. Normally Closed (NC), Normally Open (NO) and Double Acting (DA) control functions are available.

Features

- · Hermetic separation between medium and actuator
- · CIP/SIP capable
- Wide range of adaptation options for add-on components and accessories













Technical specifications

Media temperature: -10 to 100 °C

Ambient temperature: 0 to 60 °C

Operating pressure: 0 to 8 bar

Nominal sizes: DN 4 to 100

Body configurations: 2/2-way body | i-body | Multi-port body | T body | Tank valve body |

Welding configuration

Connection types: Clamp | Flange | Spigot | Threaded connection

Connection standards: ANSI | ASME | BS | DIN | EN | ISO | JIS | SMS

Body materials: 1.4408, investment casting material | 1.4435 (316L), forged material |

1.4435 (BN2), forged material | 1.4435, investment casting material |

1.4539 (904L), forged material | CW617N, brass | EN-GJS-400-18-LT, SG iron material

Body lining: Hard rubber | PFA | PP

Diaphragm materials: EPDM | FKM | PTFE/EPDM

Conformities: BSE/TSE | CRN | EAC | FDA | Oxygen | Reg. (EU) No. 10/2011 |

Regulation (EC) No. 1935/2004 | Regulation (EC) No. 2023/2006 | SIL |

TA Luft (German Clean Air Act) | USP

GW-605











GEMÜ 615 / 695

Pneumatically operated diaphragm valve

The GEMÜ 615/695 2/2-way diaphragm valves have a low maintenance plastic actuator and are pneumatically operated. An integral optical position indicator is standard. Normally Closed (NC), Normally Open (NO) and Double Acting (DA) control functions are available.

Features

- Wide range of adaptation options for add-on components and accessories
- · CIP capable





Technical specifications

Media temperature:-10 to 80 °CAmbient temperature:0 to 60 °COperating pressure:0 to 10 barNominal sizes:DN 10 to 50

 Body configurations:
 2/2-way body | i-body | Welding configuration

 Connection types:
 Clamp | Flange | Spigot | Threaded connection

 Connection standards:
 ANSI | ASME | BS | DIN | EN | ISO | JIS | SMS

Body materials: 1.4408, investment casting material | 1.4435 (316L), forged material |

1.4435 (BN2), forged material | 1.4435, investment casting material | 1.4539 (904L), forged material | EN-GJL-250, cast iron material |

EN-GJS-400-18-LT, SG iron material

Body lining: Hard rubber | PFA | PP

Diaphragm materials: EPDM | FKM | NBR | PTFE/EPDM

Conformities: BSE/TSE | EAC | FDA | Oxygen | Reg. (EU) No. 10/2011 |

Regulation (EC) No. 1935/2004 | Regulation (EC) No. 2023/2006 | USP

Go online!









GEMÜ 620

Pneumatically operated diaphragm valve

The GEMÜ 620 2/2-way diaphragm valve has a low maintenance membrane actuator made of metal or plastic and is pneumatically operated. The valve has a metal distance piece. Normally Closed (NC), Normally Open (NO) and Double Acting (DA) control functions are available.

Features

- · Suitable for particulate and abrasive media
- Various lining materials are available, such as PFA, PP or hard rubber
- · Standard optical position indicator
- Wide range of adaptation options for add-on components and accessories





Technical specifications

Media temperature:0 to 100 °CAmbient temperature:0 to 60 °COperating pressure:0 to 10 barNominal sizes:DN 15 to 150Body configurations:2/2-way body

Connection types: Flange | Threaded connection

Connection standards: ANSI | BS | EN | ISO

Body materials: EN-GJL-250, cast iron material | EN-GJS-400-18-LT, SG iron material |

EN-GJS-500-7, ductile iron material

Body lining: Hard rubber | PFA | PP

 Diaphragm materials:
 CR | EPDM | FKM | NBR | PTFE/EPDM

 Conformities:
 EAC | FDA | TA Luft (German Clean Air Act)

Go online!





M-block diaphragm valves

GEMÜ P600M M-block plastic diaphragm valve

The plastic M-block diaphragm valve, GEMÜ P600M, comprises one or more diaphragm valve seats. These can be equipped with manual, pneumatic and motorized actuators. The downstream media is isolated using a diaphragm at the valve seat.

Features

- · Combining several valves and pipe sections in one compact unit
- · Reduced installation space
- Combining several functions in one blockControl, batch, distribute, flush, etc.
- Reduced number of welded and solvent cemented joints in the plant
- · Customised block construction





Technical specifications

Media temperature: -10 to 80 °C

Ambient temperature: -10 to 50 °C

Operating pressure: 0 to 10 bar

Nominal sizes: DN 6 to 50

Body configurations: Multi-port body

Connection types: Clamp | Spigot | Threaded connection | Union end

Connection standards: ASME | DIN | ISO

Body materials: PP-H, grey | PP-H, natural | PVC-U, grey | PVDF

Diaphragm materials: EPDM | FKM | NBR | PTFE/EPDM

GEMÜ P600M M-block stainless steel diaphragm valve

The M-block diaphragm valve in stainless steel, GEMÜ P600M, comprises one or more diaphragm valve seats. It is possible to choose between manual, pneumatic and motorized actuator variants. The downstream media is isolated using a diaphragm at the valve seat.

Features

- · Compact design saves space
- · Individual, customized and flexible design
- Reduced deadleg
- · Fewer connection points and weld seams
- · Huge variety of functions combined in the smallest of spaces
- · Hermetic separation between medium and actuator
- Wide range of adaptation options from measurement and control systems, in addition to accessories













Technical specifications

Media temperature:-10 to 100 °CAmbient temperature:0 to 60 °COperating pressure:0 to 10 barNominal sizes:DN 4 to 150Body configurations:Multi-port body

Connection types: Clamp | Flange | Spigot | Threaded connection

Connection standards: ANSI | ASME | BS | DIN | EN | ISO | JIS | SMS

Body materials: 1.4435 (316L), block material | 1.4435 (BN2), block material |

1.4539 (904L), block material

Diaphragm materials: EPDM | PTFE/EPDM

Conformities: 3A | BSE/TSE | CRN | EAC | FDA | Regulation (EC) No. 1935/2004 | USP

Add-on components for diaphragm valves

GEMÜ type	605	610	615	617	620	625	630	650
Measurement and control technology								
Electrical position indicator								
GEMÜ 1201 / 1211 / 1214 ▶ page 193					•		•	•
GEMÜ 1205 ▶ page 194					•		•	•
GEMÜ 1215 ▶ page 191	•	•	•		•	•	•	•
GEMÜ 1230 / 1231 / 1232 ▶ page 192	•	•	•		•	•	•	•
GEMÜ 1234 ▶ page 195	•	•	•		•	•	•	•
GEMÜ 1235 / 1236 ▶ page 196	•	•	•		•	•	•	•
GEMÜ 1242	•	•	•		•	•	•	•
Combi switchbox								
GEMÜ 4241 ▶ page 203		•	•			•		•
GEMÜ 4242 ▶ page 204	•	•	•		•	•	•	•
Pilot valve								
GEMÜ 0324	•	•	•		•	•	•	•
Control systems								
Positioner								
GEMÜ 1434 μPos ▶ page 178	•	•	•		•	•	•	•
GEMÜ 1435 ePos ▶ page 180	•	•	•		•	•	•	•
Positioner and process controller								
GEMÜ 1436 cPos ▶ page 179	•	•	•		•	•	•	•
Accessories								
Clamping devices ▶ page 235								•
Manual override > page 238					•			•
Stroke limiters ▶ page 237	•	•	•		•	•	•	•
Position indicators page 236	•	•	•		•	•	•	•
Sensor accessories ▶ page 239	•	•	•		•	•	•	•
Connection accessories page 232	•	•	•		•	•	•	•
Valve mounting accessories		•		•	•		•	

GEMÜ valves are fully assembled in our in-house Assembly department – with compatible accessories on request.







Our pre-assembled solutions are supplied to you preset and tested. Not only can you obtain all components from a single source, you also save on the time and effort required for logistics and installation of the plant on site, as well as for documentation.



GEMÜ type	653	654	687	695	C60	R677	R690
Measurement and control technology							
Electrical position indicator							
GEMÜ 1201 / 1211 / 1214 > page 193			•	•			•
GEMÜ 1205 ▶ page 194			•	•			•
GEMÜ 1215 ▶ page 191			•	•	•	•	•
GEMÜ 1230 / 1231 / 1232 ▶ page 192			•	•	•		•
GEMÜ 1234 ▶ page 195			•				
GEMÜ 1235 / 1236 ▶ page 196			•	•	•		•
GEMÜ 1242			•	•	•		•
Combi switchbox					ı		
GEMÜ 4241 ▶ page 203			•				
GEMÜ 4242 ▶ page 204			•	•	•		•
Pilot valve							
GEMÜ 0324			•	•	•		•
Control systems							
Positioner							
GEMÜ 1434 μPos ▶ page 178			•	•	•		•
GEMÜ 1435 ePos ▶ page 180			•	•			•
Positioner and process controller							
GEMÜ 1436 cPos ▶ page 179			•	•			•
Accessories							
Clamping devices ▶ page 235							
Manual override page 238			•	•			•
Stroke limiters ▶ page 237			•	•			•
Position indicators page 236			•	•			•
Sensor accessories ▶ page 239		•	•	•			•
Connection accessories ▶ page 232			•	•	•		•
Valve mounting accessories						•	•



Diaphragm globe valves

Description

Valves that combine the advantages of the hermetic sealing of an actuator and the medium of a diaphragm valve with the advantages of a globe valve are designated as diaphragm globe valves.

GEMÜ diaphragm globe valves are suitable both for open/close applications and for control and dosing applications. The PTFE diaphragms used reliably isolate the medium from the actuator. The valves are easy to clean and, in comparison with valves with bellows, have significantly reduced deadlegs. A pretensioning element included in the actuator guarantees external leak tightness, even with temperature fluctuations and settling of the plastic parts. The valves are available with a straight through body, angle valve body or as M-block systems.

Features

- · CIP/SIP capable and autoclavable
- Available with linear or equal-percentage control characteristic
- Hermetic separation of the actuator from the medium using a sealing diaphragm
- · High number of switching cycles
- · Various valve body connections available
- · Customized block designs possible
- Compact design
- No "lift effect" thanks to the use of the GEMÜ PD design

Typical working media

- · Inert and corrosive media
- · Liquids and gases

Applications

- · Dosing at minimum quantities
- · Suitable for media containing oil or grease
- · Isolation of sensitive process media
- All types of media for filling machines (vacuum, liquid, gaseous)
- Filling processes in hygienic and aseptic plants in the pharmaceutical, biotechnology, food and beverage industries





Functional principle of diaphragm globe valves





Diaphragm globe valves are based on an innovative seal system that GEMÜ has developed to combine the advantages of diaphragm valves with those of globe valves. Fast cycle duties and high switching frequencies can be achieved due to the basic design similar to that of a globe valve. Thanks to a cone-shaped diaphragm as a seal, the actuator is hermetically separated from the medium – as with diaphragm valves.

We also designate this patented seal as a PD (plug diaphragm). The flexible PD is compressed onto the valve seat for sealing. This allows the valve body to be perfectly adjusted to the PD. In addition to the traditional coneshaped PD, various PDs with control geometry are also available, which additionally distinguishes this product group as ideal for precise control tasks.

Modular system for diaphragm globe valves

With the GEMÜ modular system, we offer you the opportunity to put together a suitable valve in line with your requirements. Discover all configuration options at www.gemu-group.com

Measurement and control technology

Electrical position indicators and combi switchboxes | Positioners and process controllers | Accessories



Actuators

Manual | Pneumatic | Motorized

Metal | Plastic





Bodies 2/2-way body | Angle valve body | Multi-port body



Configure your valve online at www.gemu-group.com



Overview

GEMÜ type	C51 iComLine	C57 iComLine	567 BioStar control
Nominal sizes	DN 4 to 25	DN 4 to 25	DN 8 to 25
Media temperature	-10 to 150 °C	-10 to 150 °C	-10 to 160 °C
Ambient temperature	0 to 60 °C	0 to 60 °C	-10 to 60 °C
Operating pressure	0 to 6 bar	0 to 6 bar	0 to 10 bar
Connection types			
Clamp	-	-	•
Flare	•	•	-
PrimeLock®	•	•	-
Spigot	-	-	•
Super 300 Type Pillar®	•	•	-
Body materials			
1.4435 (316L)	-	-	•
1.4435 (BN2)	-	-	•
PFA	•	•	-
PTFE	•	•	-
Conformities			
3A	-	-	•
ATEX	-	-	•
EAC	•	•	-
FDA	•	•	•
Reg. (EU) No. 10/2011	-	-	•
Regulation (EC) No. 1935/2004	-	-	•
Regulation (EC) No. 2023/2006	-	-	•
USP	-	-	•

GEMÜ C51 iComLine Manually operated diaphragm globe valve

The GEMÜ C51 iComLine ultra-pure 2/2-way plastic diaphragm globe valve is manually operated using a hand lever (quarter turn). All media-wetted parts are made of PTFE. The external actuator parts are made of PVDF. In addition to 2/2-way valve bodies, customized multi-port valve block solutions can be produced.

Features

- · Low space requirement due to compact design
- · Ideally suited for corrosive media
- · High purity due to cleanroom manufacturing
- Manifolds are a space-saving design solution
- Choice of design with PTFE-coated screws and compression springs





Technical specifications

Media temperature: -10 to 150 °C Ambient temperature: 0 to 60 °C Operating pressure: 0 to 6 bar Nominal sizes: DN 4 to 25

Body configurations: 2/2-way body │ Multi-port body

Connection types: Flare | PrimeLock® | Super 300 Type Pillar®

Body materials: PFA | PTFE

Diaphragm materials: PTFE

Conformities: EAC | FDA

Go online!





GEMÜ C57 iComLine Manually operated diaphragm globe valve

The GEMÜ C57 iComLine ultra-pure 2/2-way plastic diaphragm globe valve is manually operated using a handwheel. All media-wetted parts are made of PTFE. The external actuator parts are made of PVDF. An integral optical position indicator is standard. In addition to 2/2-way valve bodies, customized multi-port valve block solutions can be produced.

Features

- · Low space requirement due to compact design
- · Ideally suited for corrosive media
- · High purity due to cleanroom manufacturing
- · Manifolds are a space-saving design solution
- Choice of design with PTFE-coated screws and compression springs





Technical specifications

Media temperature: -10 to 150 °C

Ambient temperature: 0 to 60 °C

Operating pressure: 0 to 6 bar

Nominal sizes: 1/4" (DN 4) to 1 1/4" (DN 25)

Body configurations: 2/2-way body | Multi-port body

Connection types: Flare | PrimeLock® | Super 300 Type Pillar®

Body materials: PFA | PTFE

Diaphragm materials: PTFE

Conformities: EAC | FDA

Go online





GEMÜ 567 BioStar control Manually operated control valve

The GEMÜ 567 BioStar Control 2/2-way diaphragm globe valve is designed for use in sterile applications. Flow rates range from 80 l/h to 12,500 l/h, depending on the version. The sealing concept of the valve is based on the GEMÜ PD design. All actuator parts (except the seals) are made from stainless steel.

Features

- · Hermetic separation between medium and actuator due to PD sealing technology
- · Easy, fast, and error-optimized maintenance
- Actuator can be replaced under operating pressure without contaminating the medium
- · FDA compliant as standard and suitable for contact with food according to Regulation (EC) No. 1935/2004
- · Highly suitable for precise control applications













Technical specifications

Media temperature: -10 to 160 °C Ambient temperature: -10 to 60 °C Operating pressure: 0 to 10 bar Nominal sizes: DN 8 to 25

Body configurations: Angle valve body │ Multi-port body

Connection types: Clamp | Spigot

Connection standards: ASME | DIN | EN | ISO

Body materials: 1.4435 (316L), block material | 1.4435 (BN2), block material

Seal materials: 1.4435/FKM/PTFE | PTFE

Conformities: 3A | ATEX | FDA | Reg. (EU) No. 10/2011 | Regulation (EC) No. 1935/2004 |

Regulation (EC) No. 2023/2006 | USP

Go online!







Overview

GEMÜ type	C50 iComLine	567 BioStar control	F40
		Control of the second of the s	
Nominal sizes	DN 4 to 25	DN 8 to 25	DN 8 to 25
Media temperature	-10 to 150 °C	-10 to 160 °C	-10 to 140 °C
Ambient temperature	0 to 60 °C	-10 to 60 °C	-10 to 60 °C
Operating pressure	0 to 6 bar	0 to 10 bar	0 to 7 bar
Connection types			
Clamp	-	•	•
Flare	•	-	-
PrimeLock®	•	-	-
Spigot	-	•	•
Super 300 Type Pillar®	•	-	-
Body materials			
1.4435	-	-	•
1.4435 (316L)	-	•	•
1.4435 (BN2)	-	•	-
PFA	•	-	-
PTFE	•	-	-
Conformities			
3A	-	•	•
ATEX	-	•	•
EAC	•	-	-
EHEDG	-	-	•
FDA	•	•	•
Reg. (EU) No. 10/2011	-	•	•
Regulation (EC) No. 1935/2004	-	•	•
Regulation (EC) No. 2023/2006	-	•	•
USP	-	•	•

GEMÜ C50 iComLine Pneumatically operated diaphragm globe valve

The GEMÜ C50 iComLine ultra-pure 2/2-way plastic diaphragm globe valve has a pneumatic actuator. All media wetted parts are made of PTFE. The external actuator parts are made of PVDF. An integral optical position indicator is standard. In addition to 2/2-way valve bodies, customized multi-port valve block solutions can be produced.

Features

- · Low space requirement due to compact design
- · Ideally suited for corrosive media
- · High purity due to cleanroom manufacturing
- Manifolds are a space-saving design solution
- Choice of design with PTFE-coated screws and compression springs









Technical specifications

Media temperature: -10 to 150 °C Ambient temperature: 0 to 60 °C Operating pressure: 0 to 6 bar

Nominal sizes: 1/4 " (DN 4) to 1 1/4 " (DN 25) **Body configurations:** 2/2-way body │ Multi-port body

Connection types: Flare | PrimeLock® | Super 300 Type Pillar®

Body materials: PFA | PTFE

Diaphragm materials: PTFE

Conformities: EAC | FDA

Go online!





GEMÜ 567 BioStar control Pneumatically operated control valve

The GEMÜ 567 BioStar Control 2/2-way diaphragm globe valve is designed for use in sterile applications. Flow rates range from 80 l/h to 12,500 l/h, depending on the version. The sealing concept of the valve is based on the GEMÜ PD design. All actuator parts (except the seals) are made from stainless steel. Normally Closed, Normally Open and Double Acting control functions are available.

Features

- Hermetic separation between medium and actuator due to PD sealing technology
- Easy, fast, and error-optimized maintenance
- Actuator can be replaced under operating pressure without contaminating the medium
- FDA compliant as standard and suitable for contact with food according to Regulation (EC) No. 1935/2004
- · Highly suitable for precise control applications













Technical specifications

Media temperature: -10 to 160 °C

Ambient temperature: -10 to 60 °C

Operating pressure: 0 to 10 bar

Nominal sizes: DN 8 to 25

Body configurations: Angle valve body | Multi-port body

Connection types: Clamp | Spigot

Connection standards: ASME | DIN | EN | ISO

Seal materials: 1.4435/FKM/PTFE | PTFE

Conformities: 3A | ATEX | FDA | Reg. (EU) No. 10/2011 | Regulation (EC) No. 1935/2004 |

Regulation (EC) No. 2023/2006 | USP

Go online!





GEMÜ F40

Pneumatically operated filling valve

The GEMÜ F40 2/2-way filling valve is designed for filling processes in aseptic and hygienic applications. Flow rates up to 18.500 l/h are possible depending on the version. The sealing concept of the valve is based on the GEMÜ PD design, whereby the actuator is hermetically separated from the medium. All actuator parts (except the seals) are made from stainless steel. Normally Closed and Normally Open control functions are available.

Features

- · Hermetic separation between medium and actuator due to PD sealing technology
- Long service life with over 10 million cycle duties
- Designed according to Hygienic Design guidelines and EHEDG certified
- · FDA compliant as standard and suitable for contact with food according to Regulation (EC) No. 1935/2004
- · Very fast and easy maintenance thanks to quick locking system and innovative cartridge spare parts system
- · Suitable for vacuum up to 20 mbar (a)













Technical specifications

Media temperature: -10 to 140 °C Ambient temperature: -10 to 60 °C Operating pressure: 0 to 7 bar Nominal sizes: DN 8 to 25

Body configurations: 2/2-way body │ Multi-port body

Connection types: Clamp | Spigot **Connection standards:** ASME | DIN | EN

Body materials: 1.4435 (316L), block material | 1.4435, investment casting material

Seal materials: PTFE

Conformities: 3A | ATEX | EHEDG | FDA | Reg. (EU) No. 10/2011 |

Regulation (EC) No. 1935/2004 | Regulation (EC) No. 2023/2006 | USP

Go online!





M-block diaphragm globe valves

GEMÜ PC50 iComLine M-block diaphragm globe valve for ultra pure applications

The purity of the process media used in many high-tech areas is increasingly decisive for the quality and quantity of the products. In order to offer our customers from this sector a flexible and cost-effective solution that also saves space, we focus on our plastic M-block systems. Due to their individual design, they can combine a wide variety of functions in the smallest of spaces. The GEMÜ PC50 iComLine actuators are based on the GEMÜ C50, C51 and C57 iComLine valve types. These are suitable for many areas of application with selection of the appropriate plastic material.

Features

- · Fully-integrated system solutions (valve functions, fittings, sensor system, check valves, tank/ housing walls)
- · Compact design, low space requirement, logistical advantage, reduction of installation time, few connection points, lowmaintenance and cost-effective
- Materials are media-specific, matched to requirements and cost-
- Cleanroom manufacturing (HP version), complies with SEMI F 57



Technical specifications

Media temperature: -10 to 200 °C Ambient temperature: 0 to 60 °C Operating pressure: 0 to 6 bar Nominal sizes: DN 4 to 40 **Body configurations:** Multi-port body

Connection types: Clamp | Flare | PrimeLock® | Super 300 Type Pillar® | Threaded connection |

Threaded socket | Union end | Yodogawa Nano Link

Body materials: | PP | PTFE TFM™ | PVC | PVDF | Stainless steel

Seal materials: **PTFE**

Conformities: META-Daten fehlen

Go online





GEMÜ P500M M-block diaphragm globe valve for filling processes

The GEMÜ P500M stainless steel M-block valve for filling processes, comprises one or more diaphragm globe valves. You can choose between manual, pneumatic and motorized versions. The downstream media is isolated at the valve seat of a diaphragm globe valve using a plug diaphragm (PD). This allows a hermetic separation between the actuator and the medium and ensures very good control accuracy.

Features

- · Compact design saves space
- · Individual, customized and flexible design
- · Fewer connection points and weld seams
- Huge variety of functions combined in the smallest of spaces
- Resistant sealing from modified PTFE (TFM[™]) no retightening required
- Quick and easy maintenance thanks to cartridge spare parts system
- · Suitable for fast and high cycle duties
- · Highly suitable for control applications
- Wide range of adaptation options from measurement and control systems, in addition to accessories







Technical specifications

Media temperature: -10 to 140 °C

Ambient temperature: -10 to 60 °C

Operating pressure: 0 to 7 bar

Nominal sizes: DN 6 to 25

Body configurations: Multi-port body

Connection types: Clamp | Flange | Spigot | Threaded connection

Connection standards: ANSI | ASME | BS | DIN | EN | ISO | JIS | SMS

Body materials: 1.4435 (316L), block material | 1.4435 (BN2), block material |

1.4539 (904L), block material

Seal materials: PTFE TFM™

Conformities: FDA | Reg. (EU) No. 10/2011 | Regulation (EC) No. 1935/2004 |

Regulation (EC) No. 2023/2006 | USP

Add-on components for diaphragm globe valves

GEMÜ type	567	C50	F40
Measurement and control technology			
Electrical position indicators			
GEMÜ 1201 / 1211 / 1214 > page 193			•
GEMÜ 1205 ▶ page 194			•
GEMÜ 1215 ▶ page 191		•	
GEMÜ 1230 / 1231 / 1232 ▶ page 192		•	•
GEMÜ 1234 ▶ page 195		•	•
GEMÜ 1235 / 1236 ▶ page 196		•	•
GEMÜ 1242			•
GEMÜ C12A ▶ page 190		•	
Combi switchboxes			
GEMÜ 4242 ▶ page 204			•
Pilot valve			
GEMÜ 0324		•	
Control systems			
Positioner			
GEMÜ 1434 μPos ▶ page 178	•	•	•
GEMÜ 1435 ePos ▶ page 180	•		
Positioner and process controller			
GEMÜ 1436 cPos ▶ page 181	•	•	•
Accessories			
Connection accessories ▶ page 232		•	
Stroke limiters ▶ page 237		•	•
Sensor accessories ▶ page 239			•

GEMÜ valves are fully assembled in our in-house Assembly department – with compatible accessories on request.







Our pre-assembled solutions are supplied to you preset and tested. Not only can you obtain all components from a single source, you also save on the time and effort required for logistics and installation of the plant on site, as well as for documentation.





Check valves

GEMÜ CV Check valve

The GEMÜ CV metal-free check valve comprises a PTFE body. All functional parts are also made of PTFE. PFA, PVDF and CPFA materials are available for the union nuts in the flare connections. Sealing is O-ring-free.

Features

- · Long life seal characteristics
- O-ring free seal system
- · Compact design
- · Low opening pressure
- · Special versions available for direct integration into a block valve





Technical specifications

Media temperature: 0 to 130 °C **Ambient temperature:** 0 to 100 °C **Operating pressure:** 0 to 6 bar **Nominal sizes:** DN 4 to 20 **Connection types:** Flare **Body materials:** PTFE Seal materials: PTFE **Conformities:** EAC

Go online!







Butterfly valves

Description

If pipes are large, then butterfly valves are required. Most frequently, they are used for controlling mechanically pure liquids. In the right material combination, however, slightly abrasive liquids or gases pose no problem either. Due to the variety of materials, the GEMÜ butterfly valves are universally compatible, for example in various industrial applications, in drinking water and waste water treatment and in the coastal and offshore sector.

For all nominal sizes, butterfly valves are effective as short shut-off valves with high flow rates. They are a cost-effective alternative to other valve types, where there are no stringent requirements regarding switching cycles, hygiene or control accuracy.

Features

- Large range of nominal sizes
- Short length
- Low weight
- Fast operating time
- · Simple installation and low maintenance requirements


Typical working media

- Liquids: Water, oils, acids, alkalis, surfactants, solvents, heating media/coolants
- Gases: Steam, air, nitrogen, natural gas, noble gases, vapour
- · Solids: Bulk materials

Applications

- · Treatment of process water, drinking water, waste water
- · Biogas plants
- Chemical industry
- · Fertilizer chemicals and agrochemicals
- Irrigation systems
- · Refineries and the petrochemical industry
- · Surface finishing/paint shop and coating
- · Heating and cooling systems
- · Distribution of gas and water
- Swimming pool processes
- Ship and offshore area
- Textile industry
- Paper/woodpulp industry
- Steel works
- Mining





Functional principle of butterfly valves





Butterfly valves comprise a ring-shaped body into which a liner is inserted. When fully opened, the butterfly disc carried in a shaft is parallel to the flow direction. The disc is rotated by 90° into the liner, which closes the butterfly valve. The liner isolates the inner housing from the medium and ensures that the butterfly valve is leak-tight inside and outside. When partially open, butterfly valves can also be used as control valves. (To be highlighted in a note in a separate text box: For control applications, GEMÜ offers adjusted position indicators as well as positioners and process controllers for quarter turn valves.)

GEMÜ's butterfly discs are spherical and polished, and achieve particularly low torques due to the optimized sealing concept between disc, shaft and liner.

Flange connections are the standard connections for butterfly valves. A distinction is made between different body configurations:

Wafer body configuration

- · Wafer-type flange design
- Low weight
- · Optional installation position

Lug body configuration

- Flange-mounted design (can be used as end-of-line valve)
- Optimized centring
- Simple installation
- · Optional installation position

U section body configuration

- Flange-mounted design (can be used as end-of-line valve)
- Optimized centring
- · Simple installation
- · Short installation length



Modular system for butterfly valves

With the GEMÜ modular system, we offer you the opportunity to put together a suitable valve in line with your requirements. Discover all configuration options at www.gemu-group.com

Measurement and control technology

Electrical position indicators and combi switchboxes | Positioners and process controllers | Accessories









Actuators

Manual | Pneumatic | Motorized

Metal | Plastic









Liners and discs Elastomer | Elastomer/thermoplastic Metal | Plastic













Bodies Metal | Plastic











Configure your valve online at www.gemu-group.com

Overview of series

Different series are advantageous depending on the area of application, as each application has quite specific requirements for isolation technology. Due to the GEMÜ modular system, the materials for butterfly discs and liners can also be adjusted to the process parameters for each series.

All series are available both with manual, pneumatic or motorized actuators and with a bare shaft.



GEMÜ Victoria series

GEMÜ 480, 481, 487 and 488 Victoria



- Soft-seated butterfly valve
- All-rounder with a large variety of materials

GEMÜ Edessa series

GEMÜ 490, 491, 497 and 498 Edessa



- PTFE seal butterfly valve
- Suitable for corrosive chemical applications due to selection of highly resistant materials

GEMÜ D450 series GEMÜ K410, 410, 417 and 423



- Soft-seated butterfly valve made of corrosion-resistant plastic
- · Disc outlet dimension designed on plastic piping

GEMÜ 410 series

GEMÜ D450, D451, D457 and D458



- Butterfly valve made of corrosion-resistant plastic
- Simple installation using union nut

Manually operated butterfly valves

Overview

GEMÜ type	487 Victoria	497 Edessa	417	D457
Media temperature	-10 to 150 °C	-20 to 200 °C	0 to 60 °C	5 to 90 °C
Operating pressure	0 to 16 bar	0 to 10 bar	0 to 6 bar	0 to 10 bar
Nominal sizes	DN 25 to 600	DN 25 to 1050	DN 15 to 50	DN 50 to 300
Connection types (body cor	nfiguration)			
Flange	-	-	-	•
Flange (lug)	•	•	-	-
Flange (U section)	•	-	-	-
Flange (wafer)	•	•	-	-
Union end	-	-	•	-
Body materials				
1.4435 (316L)	-	•	-	-
EN-GJS-400-15, coated	•	-	-	-
EN-GJS-400-18-LT, coated	-	•	-	-
PP	-	-	-	•
PVC-U	-	-	•	-
S355J2 + N	-	•	-	-
VE Duroplast, reinforced	-	•	-	-
Liner materials				
EPDM	•	-	•	•
FKM	•	-	•	•
NBR	•	-	-	-
PTFE / silicone	-	•	-	-
PTFE TFM™ / FKM	-	•	-	-
PTFE TFM™/EPDM	-	•	-	-
PTFE TFM™/silicone	-	•	-	-
PTFE/EPDM	-	•	-	-
PTFE/FKM	-	•	-	-
SBR, abrasion resistant	•	-	-	-

Technical data depends on the respective configuration - see datasheet or Product Selection Tool

GEMÜ type	487 Victoria	497 Edessa	417	D457
Disc materials				
1.4404 (316L)	-	•	-	-
1.4404 (316L), coated	-	•	-	-
1.4408	•	-	-	-
1.4408, coated	•	-	-	-
1.4408, polished	•	-	-	-
1.4469	-	•	-	-
2.4602 (alloy 22)	-	•	-	-
3.7035	-	•	-	-
EN-GJS-400-15, coated	•	-	-	-
PP-H	-	-	-	•
PVC-C	-	-	-	•
PVC-U	-	-	-	•
PVDF	-	-	•	-
Conformities				
ACS	•	-	-	-
ATEX	•	•	-	-
Belgaqua	•	-	-	-
DNV GL	•	-	-	-
DVGW Drinking water	•	-	-	-
DVGW Gas	•	-	-	-
EAC	•	•	•	•
FDA	•	•	-	-
SIL	-	•	-	-
TA Luft (German Clean Air Act)	-	•	-	-
USP	-	•	-	-
WRAS	•	-	-	-

GEMÜ 487 Victoria Manually operated butterfly valve

The GEMÜ 487 Victoria soft seated butterfly valve is manually operated. It has a metal hand lever or gearbox depending on customer requirements. The butterfly valve is available in nominal sizes DN 25 to 600 and standard installation lengths: ISO 5752/20 | EN 558-1/20 | API 609 category A (DIN 3202 K1) available in wafer, lug and U section body versions.

Features

- · Low torques thanks to special disc contour
- · Improved sealing
- · Extensive applications using a variety of materials
- Robust body coating in accordance with ISO 12944-6 C5-M
- · Lockable hand lever
- · Optional end position control
- · Min. 250 µm layer thickness body coating
- Bubble tight sealing, in accordance with EN 12266-1/P12, leak rate Δ

















Technical specifications

Media temperature: -10 to 150 °C

Ambient temperature: -10 to 70 °C

Operating pressure: 0 to 16 bar

Nominal sizes: DN 25 to 600

Body configurations: Lug | U section | Wafer

Connection standards: AS | ASME | BS | DIN | EN | ISO | JIS

Body materials: EN-GJS-400-15, SG iron material

Body coating: Epoxy

Liner materials: EPDM | FKM | NBR | SBR, abrasion resistant

Disc materials: 1.4408, investment casting material | 1.4408, polished investment casting material |

EN-GJS-400-15, SG iron material

Disc coating: EPDM | Epoxy | Halar® | Rilsan®

Conformities: ACS | ATEX | Belgaqua | DNV GL | DVGW Drinking water | DVGW Gas | EAC |

FDA | WRAS

Go online





GEMÜ 497 Edessa Manually operated butterfly valve

The GEMÜ 497 Edessa PTFE seal butterfly valve is manually operated. It has a metal hand lever or gearbox depending on customer requirements. The disc and shaft are one piece; the body and liner are available in different designs. The butterfly valve is available in nominal sizes DN 25 to 1050 ($1\frac{1}{2}$ "-36"), in the standard installation lengths: ISO 5752/20 | EN 558-1/20 | API 609 category A (DIN 3202 K1) and wafer and lug body versions available.

Features

- · Suitable for chemically corrosive media
- High-quality selection of materials can be combined in different ways
- High level of plant reliability thanks to one-piece shaft and springwasher-supported seal system
- Long service life thanks to shaft bearings and special disc and liner geometry
- · Lockable hand lever
- · Optional stainless steel hand lever











Technical specifications

Media temperature:-20 to 200 °CAmbient temperature:-20 to 95 °COperating pressure:0 to 10 barNominal sizes:DN 25 to 1050Body configurations:Lug | Wafer

Connection standards: AS | ASME | DIN | EN | ISO | JIS

Body materials: 1.4404, block material | EN-GJS-400-18-LT, SG iron material |

S355J2 + N, cast steel material | VE Duroplast, reinforced

Body coating: Epoxy

Liner materials: PTFE / silicone | PTFE TFM™ / FKM | PTFE TFM™/EPDM | PTFE TFM™/silicone |

PTFE/EPDM | PTFE/FKM

Disc materials: 1.4404 (316L), forged material | 1.4469, Duplex cast steel material |

2.4602 (alloy 22), block material | 3.7035, titan

Disc coating: PFA

Conformities: ATEX | EAC | FDA | SIL | TA Luft (German Clean Air Act) | USP

Go online





GEMÜ 417

Manually operated butterfly valve

The GEMÜ 417 butterfly valve has an ergonomically designed corrosion resistant plastic hand lever. It can be protected against accidental operation by the integrated locking device.

Features

- · Low weight
- · Corrosion resistant plastic body
- · Simple installation with union nut
- · Ergonomic handle with anti-twist system and locking device



EHC

Technical specifications

Media temperature: 0 to 60 °C **Ambient temperature:** -10 to 60 °C Operating pressure: 0 to 6 bar **Nominal sizes:** DN 15 to 50 **Connection types:** Union end **Connection standards:** BS | DIN Housing materials: PVC-U, grey **Liner materials:** EPDM ∣ FKM

Disc materials:PVDFConformities:EAC

Go online!





GEMÜ D457 Manually operated butterfly valve

The GEMÜ D457 soft seated butterfly valve is manually operated. It has a metal hand lever or gearbox according to customer requirements. The butterfly valve is available in nominal sizes DN 50 - 300 and has a Wafer body version.

Features

- · Low weight
- · Corrosion resistant plastic body
- · Disc outlet dimension designed on plastic piping
- · Lockable hand lever made of plastic with latch positions





Technical specifications

Media temperature: $5 \text{ to } 90 \,^{\circ}\text{C}$ Ambient temperature: $20 \text{ to } 60 \,^{\circ}\text{C}$ Operating pressure:0 to 10 barNominal sizes:DN 50 to 300

Connection types: Flange

Connection standards:ANSI | EN | JISHousing materials:PP, reinforcedLiner materials:EPDM | FKM

Disc materials: PP-H | PVC-C | PVC-U

Conformities: EAC

Go online!





Pneumatically operated butterfly valves

Overview

GEMÜ type	481 Victoria	491 Edessa	410	D451
Media temperature	-10 to 150 °C	-20 to 200 °C	0 to 60 °C	5 to 90 °C
Operating pressure	0 to 16 bar	0 to 10 bar	0 to 6 bar	0 to 10 bar
Nominal sizes	DN 25 to 600	DN 25 to 1050	DN 15 to 50	DN 50 to 300
Connection types (body cor	nfiguration)			
Flange	-	-	-	•
Flange (lug)	•	•	-	-
Flange (U section)	•	-	-	-
Flange (wafer)	•	•	-	-
Union end	-	-	•	-
Body materials				
1.4435 (316L)	-	•	-	-
EN-GJS-400-15, coated	•	-	-	-
EN-GJS-400-18-LT, coated	-	•	-	-
PP	-	-	-	•
PVC-U	-	-	•	-
S355J2 + N	-	•	-	-
VE Duroplast, reinforced	-	•	-	-
Liner materials				
EPDM	•	-	•	•
FKM	•	-	•	•
NBR	•	-	-	-
PTFE / silicone	-	•	-	-
PTFE TFM™ / FKM	-	•	-	-
PTFE TFM™/EPDM	-	•	-	-
PTFE TFM™/silicone	-	•	-	-
PTFE/EPDM	-	•	-	-
PTFE/FKM	-	•	-	-
SBR, abrasion resistant	•	-	-	-

Technical data depends on the respective configuration - see datasheet or Product Selection Tool

GEMÜ type	481 Victoria	491 Edessa	410	D451
Disc materials				
1.4404 (316L)	-	•	-	-
1.4404 (316L), coated	-	•	-	-
1.4408	•	-	-	-
1.4408, coated	•	-	-	-
1.4408, polished	•	-	-	-
1.4469	-	•	-	-
2.4602 (alloy 22)	-	•	-	-
3.7035	-	•	-	-
EN-GJS-400-15, coated	•	-	-	-
PP-H	-	-	-	•
PVC-C	-	-	-	•
PVC-U	-	-	-	•
PVDF	-	-	•	-
Conformities				
ACS	•	-	-	-
ATEX	•	•	-	-
Belgaqua	•	-	-	-
DNV GL	•	-	-	-
DVGW Drinking water	•	-	-	-
DVGW Gas	•	-	-	-
EAC	•	•	•	•
FDA	•	•	-	-
SIL	-	•	-	-
TA Luft (German Clean Air Act)	-	•	-	-
USP	-	•	-	-
WRAS	•	-	-	-

GEMÜ 481 Victoria Pneumatically operated butterfly valve

The GEMÜ 481 Victoria soft seated butterfly valve has a metal actuator and is pneumatically operated. Normally Closed, Normally Open and Double Acting control functions are available. The butterfly valve is available in nominal sizes DN 25 to 600 and standard installation lengths: ISO 5752/20 | EN 558-1/20 | API 609 category A (DIN 3202 K1) available in wafer, lug and U section body versions.

Features

- · Low torques thanks to special disc contour
- · Improved sealing
- Extensive applications using a variety of materials
- Robust body coating in accordance with ISO 12944-6 C5-M
- · Fast operating times
- · Optional accessories are installed, set and tested so they are ready for operation
- · Min. 250 µm layer thickness body coating
- · Bubble tight sealing, in accordance with EN 12266-1/P12, leak rate A

















Technical specifications

Media temperature: -10 to 150 °C Ambient temperature: -10 to 70 °C Operating pressure: 0 to 16 bar Nominal sizes: DN 25 to 600

Body configurations: Lug | U section | Wafer

Connection standards: AS | ASME | BS | DIN | EN | ISO | JIS

Body materials: EN-GJS-400-15, SG iron material

Body coating:

Liner materials: EPDM | FKM | NBR | SBR, abrasion resistant

Disc materials: 1.4408, investment casting material | 1.4408, polished investment casting material |

EN-GJS-400-15, SG iron material

Disc coating: EPDM | Epoxy | Halar® | Rilsan®

Conformities: ACS | ATEX | Belgaqua | DNV GL | DVGW Drinking water | DVGW Gas | EAC |

FDA | WRAS

Go online!





GEMÜ 491 Edessa Pneumatically operated butterfly valve

The GEMÜ 491 Edessa PTFE seal butterfly valve has a metal actuator and is pneumatically operated. Normally Closed, Normally Open and Double Acting control functions are available. The disc and shaft are one piece; the body and liner are available in different designs. The butterfly valve is available in nominal sizes DN 25 to 1050 ($1\frac{1}{2}$ "-36"), in the standard installation lengths: ISO 5752/20 | EN 558-1/20 | API 609 category A (DIN 3202 K1) and wafer and lug body versions available.

Features

- · Suitable for chemically corrosive media
- High-quality selection of materials can be combined in different ways
- High level of plant reliability thanks to one-piece shaft and springwasher-supported seal system
- Long service life thanks to shaft bearings and special disc and liner geometry
- Optional accessories are installed, set and tested so they are ready for operation











Technical specifications

Media temperature:-20 to 200 °CAmbient temperature:-20 to 95 °COperating pressure:0 to 10 barNominal sizes:DN 25 to 1050Body configurations:Lug | Wafer

Connection standards: AS | ASME | DIN | EN | ISO | JIS

Body materials: 1.4404, block material | EN-GJS-400-18-LT, SG iron material |

S355J2 + N, cast steel material | VE Duroplast, reinforced

Body coating: Epoxy

Liner materials: PTFE / silicone | PTFE TFM™ / FKM | PTFE TFM™/EPDM | PTFE TFM™/silicone |

PTFE/EPDM | PTFE/FKM

Disc materials: 1.4404 (316L), forged material | 1.4469, Duplex cast steel material |

2.4602 (alloy 22), block material | 3.7035, titan

Disc coating: PFA

Conformities: ATEX | EAC | FDA | SIL | TA Luft (German Clean Air Act) | USP

Go online!





GEMÜ 410

Pneumatically operated butterfly valve

The GEMÜ 410 butterfly valve has a low maintenance corrosion-resistant plastic piston actuator and is pneumatically operated. Normally Closed and Normally Open control functions are available. The valve body is available in a plastic design.

Features

- · Low weight
- · Corrosion resistant plastic body
- · Simple installation with union nut
- · Space-saving piston actuator made of plastic





Technical specifications

Media temperature: 0 to 60 °C Ambient temperature: -10 to 60 °C Operating pressure: 0 to 6 bar **Nominal sizes:** DN 15 to 50 **Connection types:** Union end **Connection standards:** BS | DIN Housing materials: PVC-U, grey **Liner materials:** EPDM ∣ FKM

Disc materials:PVDFConformities:EAC

Go online!





GEMÜ D451

Pneumatically operated butterfly valve

The GEMÜ D451 soft-seated butterfly valve has a metal actuator and is pneumatically operated. The Normally Closed, Normally Open and Double Acting control functions are available. The butterfly valve is available in nominal sizes DN 50–300 and has a wafer body version.

Features

- · Low weight
- · Corrosion resistant plastic body
- · Short operating times





Technical specifications

Media temperature:5 to 90 °CAmbient temperature:20 to 60 °COperating pressure:0 to 10 barNominal sizes:DN 50 to 300

Connection types: Flange

Connection standards:ANSI | EN | JISHousing materials:PP, reinforcedLiner materials:EPDM | FKM

Disc materials: PP-H | PVC-C | PVC-U

Conformities: EAC

Go online!





Motorized butterfly valves

Overview

GEMÜ type	423	D458	488 Victoria	498 Edessa
Media temperature	0 to 60 °C	5 to 90 °C	-10 to 150 °C	-20 to 200 °C
Operating pressure	0 to 6 bar	0 to 10 bar	0 to 16 bar	0 to 10 bar
Nominal sizes	DN 15 to 50	DN 50 to 300	DN 25 to 600	DN 25 to 1050
Connection types (body cor	nfiguration)			
Flange	-	•	-	-
Flange (lug)	-	-	•	•
Flange (U section)	-	-	•	-
Flange (wafer)	-	-	•	•
Union end	•	-	-	-
Body materials				
1.4435 (316L)	-	-	-	•
EN-GJS-400-15, coated	-	-	•	-
EN-GJS-400-18-LT, coated	-	-	-	•
PP	-	•	-	-
PVC-U	•	-	-	-
S355J2 + N	-	-	-	•
VE Duroplast, reinforced	-	-	-	•
Liner materials				
EPDM	•	•	•	-
FKM	•	•	•	-
NBR	-	-	•	-
PTFE / silicone	-	-	-	•
PTFE TFM™ / FKM	-	-	-	•
PTFE TFM™/EPDM	-	-	-	•
PTFE TFM™/silicone	-	-	-	•
PTFE/EPDM	-	-	-	•
PTFE/FKM	-	-	-	•
SBR, abrasion resistant	-	-	•	-

Technical data depends on the respective configuration - see datasheet or Product Selection Tool

GEMÜ type	423	D458	488 Victoria	498 Edessa
Disc materials				
1.4404 (316L)	-	-	-	•
1.4404 (316L), coated	-	-	-	•
1.4408	-	-	•	-
1.4408, coated	-	-	•	-
1.4408, polished	-	-	•	-
1.4469	-	-	-	•
2.4602 (alloy 22)	-	-	-	•
3.7035	-	-	-	•
EN-GJS-400-15, coated	-	-	•	-
PP-H	-	•	-	-
PVC-C	-	•	-	-
PVC-U	-	•	-	-
PVDF	•	-	-	-
Conformities				
ACS	-	-	•	-
ATEX	-	-	•	•
Belgaqua	-	-	•	-
CSA	•	•	•	•
DNV GL	-	-	•	-
DVGW Drinking water	-	-	•	-
DVGW Gas	-	-	•	-
EAC	•	•	•	•
FDA	-	-	•	•
SIL	-	-	-	•
TA Luft (German Clean Air Act)	-	-	-	•
USP	-	-	-	•
WRAS	-	-	•	-

GEMÜ 423 Motorized butterfly valve

The GEMÜ 423 butterfly valve has a low maintenance motorized quarter turn actuator. A manual override and an optical position indicator are integrated as standard.

Features

- · Low weight
- · Adjustable end positions by means of microswitches
- · Corrosion resistant plastic body
- Simple installation with union nut
- · Compact design





Technical specifications

Media temperature: 0 to 60 °C Ambient temperature: -10 to 60 °C Operating pressure: 0 to 6 bar Nominal sizes: DN 15 to 50 **Connection types:** Union end **Connection standards:** BS | DIN Housing materials: PVC-U, grey **Liner materials:** EPDM ∣ FKM

Disc materials: **PVDF**

Supply voltage: 100 - 120 V AC, 50/60 Hz | 12 - 24 V AC/DC | 220 - 240 V AC, 50/60 Hz |

24 - 240 V AC/DC | 380 - 480 V AC, 50/60 Hz

Operating time 90°: 4 to 100 s **Protection class:** IP 65, 66, 67, 68 **Conformities:** CSA | EAC

Go online!





GEMÜ D458 Motorized butterfly valve

The GEMÜ D458 butterfly valve is motorized. Various metal or plastic on/off or control actuators are available. A manual override and an optical position indicator are integrated as standard. The butterfly valve is available in nominal sizes DN 50 - 300 and has a Wafer body version.

Features

- · Low weight
- · Corrosion-resistant materials
- · Disc outlet dimension designed on plastic piping





Technical specifications

Media temperature:5 to 90 °CAmbient temperature:20 to 60 °COperating pressure:0 to 10 barNominal sizes:DN 50 to 300

Connection types: Flange

 Connection standards:
 ANSI | EN | JIS

 Housing materials:
 PP, reinforced

 Liner materials:
 EPDM | FKM

Disc materials: PP-H | PVC-C | PVC-U

Supply voltage: 100 - 120 V AC, 50/60 Hz | 12 - 24 V AC/DC | 220 - 240 V AC, 50/60 Hz |

380 - 480 V AC, 50/60 Hz

Operating time 90°:4 to 100 sProtection class:IP 65, 66, 67, 68Conformities:CSA | EAC

Go online!





GEMÜ 488 Victoria Motorized butterfly valve

The GEMÜ 488 Victoria soft-seated butterfly valve is motorized. Various metal or plastic on/off or control actuators are available. The butterfly valve is available in nominal sizes DN 25 to 600 and standard installation lengths: ISO 5752/20 | EN 558-1/20 | API 609 category A (DIN 3202 K1) available in wafer, lug and U section body versions.

Features

- · Low torques thanks to special disc contour
- · Improved sealing
- Extensive applications using a variety of materials
- Robust body coating in accordance with ISO 12944-6 C5-M
- · Manual override
- · Wide choice of motorized actuator types
- · Min. 250 µm layer thickness body coating
- · Bubble tight sealing, in accordance with EN 12266-1/P12, leak rate A





Technical specifications

Media temperature: -10 to 150 °C Ambient temperature: -10 to 70 °C Operating pressure: 0 to 16 bar Nominal sizes: DN 25 to 600

Body configurations: Lug | U section | Wafer

Connection standards: AS | ASME | BS | DIN | EN | ISO | JIS

Body materials: EN-GJS-400-15, SG iron material

Body coating:

Liner materials: EPDM | FKM | NBR | SBR, abrasion resistant

Disc materials: 1.4408, investment casting material | 1.4408, polished investment casting material |

EN-GJS-400-15, SG iron material

Disc coating: EPDM | Epoxy | Halar® | Rilsan®

Supply voltage: 100 - 120 V AC, 50/60 Hz | 12 - 24 V AC/DC | 220 - 240 V AC, 50/60 Hz |

380 - 480 V AC, 50/60 Hz

Operating time 90°: 4 to 100 s Protection class: IP 65, 66, 67, 68

Conformities: ACS | ATEX | Belgaqua | CSA | DNV GL | DVGW Drinking water | DVGW Gas |

EAC | FDA | WRAS

Go online





GEMÜ 498 Edessa Motorized butterfly valve

The GEMÜ 498 Edessa PTFE seal butterfly valve is motorized. Various metal or plastic on/off or control actuators are available. The disc and shaft are one piece; the body and liner are available in different designs. The butterfly valve is available in nominal sizes DN 25 to 1050 ($1\frac{1}{2}$ "-36"), in the standard installation lengths: ISO 5752/20 | EN 558-1/20 | API 609 category A (DIN 3202 K1) and wafer and lug body versions available.

Features

- · Suitable for chemically corrosive media
- High-quality selection of materials can be combined in different ways
- High level of plant reliability thanks to one-piece shaft and springwasher-supported seal system
- Long service life thanks to shaft bearings and special disc and liner geometry
- · Wide choice of motorized actuator types













Technical specifications

Media temperature:-20 to 200 °CAmbient temperature:-20 to 95 °COperating pressure:0 to 10 barNominal sizes:DN 25 to 1050Body configurations:Lug | Wafer

Connection standards: AS | ASME | DIN | EN | ISO | JIS

Body materials: 1.4404, block material | EN-GJS-400-18-LT, SG iron material |

S355J2 + N, cast steel material | VE Duroplast, reinforced

Body coating: Epoxy

Liner materials: PTFE / silicone | PTFE TFM™ / FKM | PTFE TFM™/EPDM | PTFE TFM™/silicone |

PTFE/EPDM | PTFE/FKM

Disc materials: 1.4404 (316L), forged material | 1.4469, Duplex cast steel material |

2.4602 (alloy 22), block material | 3.7035, titan

Disc coating: PFA

Supply voltage: 100 - 120 V AC, 50/60 Hz | 12 - 24 V AC/DC | 220 - 240 V AC, 50/60 Hz |

380 - 480 V AC, 50/60 Hz

 Operating time 90°:
 4 to 100 s

 Protection class:
 IP 65, 66, 67, 68

Conformities: ATEX | CSA | EAC | FDA | SIL | TA Luft (German Clean Air Act) | USP

Go online





Add-on components for butterfly valves

GEMÜ type	410	417	423	481	487	491	497	D451
Measurement and control technology								
Electrical position indicators								
GEMÜ 1201 / 1211 / 1214 ▶ page 193	•							
GEMÜ 1205 ▶ page 194	•							
GEMÜ 1215 ▶ page 191	•							
GEMÜ 1225 ▶ page 197	•	•	•					
GEMÜ 1230 / 1231 / 1232 > page 192	•							
GEMÜ 1235 / 1236 ▶ page 196	•			•		•		•
GEMÜ 1242	•			•		•		•
GEMÜ LSC ▶ page 198				•	•	•	•	•
GEMÜ LSF ▶ page 199				•	•	•	•	•
Combi switchboxes								
GEMÜ 4242 ▶ page 204	•			•		•		•
Pilot valve								
GEMÜ 0324	•							
Control systems								
Positioner								
GEMÜ 1434 μPos ▶ page 178	•							
GEMÜ 1435 ePos ▶ page 180	•			•		•		•
Positioner and process controller								
GEMÜ 1436 cPos ▶ page 181	•			•		•		•
Accessories								
Connection accessories > page 232	•							
Stroke limiters ▶ page 237	•							
Position indicators > page 236	•							
Sensor accessories ▶ page 239	•							

GEMÜ valves are fully assembled in our in-house Assembly department – with compatible accessories on request.








Our pre-assembled solutions are supplied to you preset and tested. Not only can you obtain all components from a single source, you also save on the time and effort required for logistics and installation of the plant on site, as well as for documentation.





Ball valves

Description

Ball valves are versatile and can also be used in extreme circumstances. With the ball that has been drilled through as a shut-off body, this valve type is particularly well-suited to safely shutting off liquid and gaseous media at a very high operating pressure. As media travels between the ball and the body when opening and closing, ball valves are suitable for mechanically pure, inert or corrosive liquids, gases or steam. Caution must be exercised with crystallizing media, as these can have a negative effect on functionality.

Features

- · High flow rates
- · Fast cycle duties
- · High operating pressures
- · High temperatures

Typical working media

- · Liquids: Water, glycol, cooling lubricant
- · Gases: Air, compressed air

Applications

- Generation and distribution of compressed air, water, industrial gas
- · Batch and filling processes
- · Heat exchangers and heating systems
- Heating and cooling processes in machines, systems and buildings
- Dyeing and cleaning
- · Filter systems and filter cleaning





Functional principle of ball valves





The ball valve comprises a ball with a continuous hole, which generally sits in a body between PTFE sealing rings. The ball is connected via an externally positioned shaft. The valve can be opened and closed by rotating it through 90°.

The deadleg needs to be taken into account for ball valves. Caution must be exercised with crystallizing media. If a medium is enclosed in the ball, this can have a negative impact on functionality and service life.

Ball holes

GEMÜ ball valves are available as both a 2/2-way straight through body and a 3/2-way valve with T or L ball. With these special designs, various customers can also use ball valves to bypass the media flow.

Full and reduced flow bore

There is a difference between ball valves with full flow bore and reduced flow bore. With a full flow bore, the hole in the ball has the same inside diameter as the connected piping. A major advantage of the version with full flow bore is that the full cross section of the pipe is free when open. This results in minimal pressure loss and a high Kvs value. This makes the ball valves ideal for high viscosity media, and they are the only named valves that are also piggable.

In the design with reduced flow bore, the inside diameter in the area of the ball is reduced. An altered pressure structure is, therefore, generated in the valve and outlet distance. The turbulence that this creates results in a jet effect that is, among other things, suitable for applications with dual-substance or multi-substance mixtures.

Modular system for ball valves

With the GEMÜ modular system, we offer you the opportunity to put together a suitable valve in line with your requirements. Discover all configuration options at www.gemu-group.com

Measurement and control technology

Electrical position indicators and combi switchboxes | Positioners and process controllers | Accessories







Actuators

Manual | Pneumatic | Motorized

Metal | Plastic







Bodies 2/2-way body | Multi-port body Metal | Plastic









Configure your valve online at www.gemu-group.com

Manually operated ball valves

Overview

GEMÜ type	740	797	717
Special feature	Option with cavity filled seat and high-grade surface finish	High pressures	
Media temperature	-20 to 220 °C	-20 to 180 °C	-20 to 100 °C
Ambient temperature	0 to 60 °C	-20 to 60 °C	-10 to 50 °C
Operating pressure	0 to 63 bar	0 to 137 bar	0 to 16 bar
Nominal sizes	DN 8 to 100	DN 8 to 100	DN 10 to 100
Connection types			
Clamp	•	-	-
Flange	-	•	•
Solvent cement socket	-	-	•
Spigot	•	•	•
Threaded connection	-	•	•
Union end	-	-	•
Connection standards			
ANSI	-	-	•
ASME	•	•	-
BS	-	-	•
DIN	•	•	•
EN	•	•	•
ISO	•	•	•
JIS	-	•	•
NPT SMS	•	•	•
Body configurations	•		-
2/2-way body	•	•	•
Multi-port body	-	-	•
Body materials	-		
1.4404 (CF3M)	•	-	_
1.4408	-	•	_
ABS	-	_	•
PP-H	-	-	•
PVC-C	-	-	•
PVC-U	-	-	•
PVDF	-	-	•
Conformities			
ATEX	•	•	-
EAC	•	-	•
FDA	•	•	-
FireSafe	-	•	-
TA Luft (German Clean Air Act)	•	•	-

Technical data depends on the respective configuration - see datasheet or Product Selection Tool

Manually operated sanitary ball valve

The GEMÜ 740 3-piece 2/2-way metal ball valve is manually operated. It has a plastic sleeved hand lever with a locking device. The seat seal is available either in PTFE or TFM™.

Features

- · Suitable for vacuum applications
- · Optionally available with cavity-filled seat
- · CIP/SIP capable
- Low maintenance and reliable spindle sealing
- · Reduced torque
- · High-grade surface finish









Technical specifications

Media temperature: -20 to 220 °C Ambient temperature: 0 to 60 °C Operating pressure: 0 to 63 bar Nominal sizes: DN 8 to 100 **Body configurations:** 2/2-way body **Connection types:** Clamp | Spigot

Connection standards: ASME | DIN | EN | ISO | SMS

Body materials: 1.4404 (CF3M), investment casting material

Seal materials: PTFE

Conformities: ATEX | EAC | FDA | TA Luft (German Clean Air Act)

Go online!





GEMÜ 797 Manually operated high-pressure ball valve

The GEMÜ 797 3-piece 2/2-way metal ball valve is manually operated. It has a plastic sleeved hand lever. The seat seal is made of PTFE. Due to a graphite reinforced body seal, the GEMÜ 797 ball valve is optionally also available as a FireSafe version.

Features

- · Low maintenance and reliable spindle sealing
- · Broad range of operating temperatures and pressures
- · Choice of various body materials and connection types
- Lockable hand lever
- · Suitable for vacuum applications
- · Fire-safe design according to API 607 optionally available







Technical specifications

Media temperature:-20 to 180 °CAmbient temperature:-20 to 60 °COperating pressure:0 to 137 barNominal sizes:DN 8 to 100Body configurations:2/2-way body

Connection types:Flange | Spigot | Threaded connectionConnection standards:ASME | DIN | EN | ISO | NPT | SMSBody materials:1.4408, investment casting material

Seal materials: PTFE

Conformities: ATEX | FDA | FireSafe | TA Luft (German Clean Air Act)

Go online





GEMÜ 717 Manually operated ball valve

The GEMÜ 717 2/2 or 3/2-way plastic ball valve has an ergonomically designed hand lever and is manually operated. The seat seal is made from PTFE and the O-ring seals can be made from either EPDM or FKM.

Features

- · High flow rates
- · Low weight
- · Choice of various body materials and connection types
- · Union nut with integrated spin-lock
- · 2/2 and 3/2-way versions available
- · Optionally available with control ball





Technical specifications

Media temperature: -20 to 100 °C Ambient temperature: -10 to 50 °C Operating pressure: 0 to 16 bar Nominal sizes: DN 10 to 100

Body configurations: 2/2-way body │ Multi-port body

Connection types: Flange | Solvent cement socket | Spigot | Threaded connection | Union end

Connection standards: ANSI | BS | DIN | EN | ISO | JIS | NPT

Body materials: ABS | PP-H, grey | PVC-C, chlorinated | PVC-U, grey | PVDF

Seal materials: EPDM | FFKM | FKM

Conformities: EAC

Go online!





Pneumatically operated ball valves

Overview

GEMÜ type	741	791	710
	4.5		
			250
Special feature	Option with cavity filled seat	High pressures	Plastic ball valve
	and high-grade surface finish		
Media temperature	-20 to 220 °C	-20 to 180 °C	-20 to 100 °C
Ambient temperature	0 to 60 °C	-20 to 60 °C	-10 to 50 °C
Operating pressure	0 to 63 bar	0 to 137 bar	0 to 16 bar
Nominal sizes	DN 8 to 100	DN 8 to 100	DN 10 to 100
Connection types Clamp	•		_
Flange	-	•	•
Solvent cement socket		_	•
Spigot	•	•	•
Threaded connection	_	•	•
Union end	-	-	•
Connection standards			
ASME	•	•	-
ASTM	-	-	•
BS	-	-	•
DIN	•	•	•
EN	•	•	•
ISO	•	•	•
JIS	-	-	•
NPT	-	•	-
SMS	•	•	-
Body configurations			
2/2-way body	•	•	•
Multi-port body	-	-	•
Body materials			
1.4404 (CF3M)	•	-	-
1.4408	-	•	-
ABS	-	-	•
PVC-C	-	-	•
PVC-U	-	-	•
PVDF	-	-	•
Conformities			
ATEX	•	•	-
EAC FDA	•	-	•
FireSafe	•	•	-
Regulation (EC) No.	-	•	-
1935/2004	•	-	-
TA Luft (German Clean Air Act)	•	•	-

Technical data depends on the respective configuration - see datasheet or Product Selection Tool

Pneumatically operated sanitary ball valve

The GEMÜ 741 3-piece 2/2-way metal ball valve has a metal actuator and is pneumatically operated. The seat seal is available either in PTFE (cavity filled) or in PTFE TFM™.

Features

- · Suitable for vacuum applications
- · Optionally available with cavity-filled seat
- · CIP/SIP capable
- Low maintenance and reliable spindle sealing
- Reduced torque
- · High-grade surface finish











Technical specifications

Media temperature: -20 to 220 °C Ambient temperature: 0 to 60 °C Operating pressure: 0 to 63 bar Nominal sizes: DN 8 to 100 **Body configurations:** 2/2-way body **Connection types:** Clamp | Spigot

Connection standards: ASME | DIN | EN | ISO | SMS

Body materials: 1.4404 (CF3M), investment casting material

Seal materials: PTFE

Conformities: ATEX | EAC | FDA | Regulation (EC) No. 1935/2004 | TA Luft (German Clean Air Act)

Go online!





Pneumatically operated high-pressure ball valve

The GEMÜ 791 3-piece 2/2-way metal ball valve has a metal actuator and is pneumatically operated. The seat seal is made of PTFE. Due to a graphite reinforced body seal, the GEMÜ 791 ball valve is optionally also available as a FireSafe version.

Features

- · Low maintenance and reliable spindle sealing
- · TA-Luft compliant
- · Broad range of operating temperatures and pressures
- Additionally encapsulated body seal
- · Suitable for vacuum applications
- · Fire-safe design according to API 607 optionally available







Technical specifications

Media temperature:-20 to 180 °CAmbient temperature:-20 to 60 °COperating pressure:0 to 137 barNominal sizes:DN 8 to 100Body configurations:2/2-way body

Connection types: Flange | Spigot | Threaded connection
Connection standards: ASME | DIN | EN | ISO | NPT | SMS
Body materials: 1.4408, investment casting material

Seal materials: PTFE

Conformities: ATEX | FDA | FireSafe | TA Luft (German Clean Air Act)

Go online!





Pneumatically operated ball valve

The 2/2 and/or 3/2-way GEMÜ 710 plastic ball valve has a pneumatic actuator, which can either be made from aluminium or plastic. The seat seal is made from PTFE and the O-ring seals can be made from either EPDM or FKM.

Features

- · High flow rates
- · Choice of various body materials and connection types
- 2/2 and 3/2-way versions available
- · Optionally available with control ball





Technical specifications

Media temperature: -20 to 100 °C Ambient temperature: -10 to 50 °C Operating pressure: 0 to 16 bar Nominal sizes: DN 10 to 100

Body configurations: 2/2-way body │ Multi-port body

Connection types: Flange | Solvent cement socket | Spigot | Threaded connection | Union end

Connection standards: ASTM | BS | DIN | EN | ISO | JIS

Body materials: ABS | PP-H, grey | PVC-C, chlorinated | PVC-U, grey | PVDF

Seal materials: EPDM | FFKM | FKM

Conformities: EAC

Go online!





Motorized ball valves

Overview

GEMÜ type	748	798
Special feature	Option with cavity filled seat and high- grade surface finish	High pressures
Media temperature	-20 to 220 °C	-20 to 180 °C
Ambient temperature	0 to 60 °C	-20 to 60 °C
Operating pressure	0 to 63 bar	0 to 137 bar
Nominal sizes	DN 8 to 100	DN 8 to 100
Supply voltage	12 - 250 V AC/DC	12 - 250 V AC/DC
Operating time 90°	11 to 20 s	11 to 20 s
Connection types		
Clamp	•	-
Flange	-	•
Spigot	•	•
Threaded connection	-	•
Connection standards		
ASME	•	•
DIN	•	•
EN	•	•
ISO	•	•
NPT	-	•
SMS	•	•
Body configurations		
2/2-way body	•	•
Body materials		
1.4404 (CF3M)	•	-
1.4408	-	•
Conformities		
ATEX	-	•
EAC	•	-
FDA	•	•
FireSafe	-	•
TA Luft (German Clean Air Act)	-	•

Technical data depends on the respective configuration - see datasheet or Product Selection Tool

GEMÜ 748 Motorized sanitary ball valve

The GEMÜ 748 3-piece 2/2-way metal ball valve is motorized. It has a plastic actuator housing. The seat seal is available either in PTFE or TFM™.

Features

- · Suitable for vacuum applications
- · Optionally available with cavity-filled seat
- · CIP/SIP capable
- Low maintenance and reliable spindle sealing
- · Reduced torque
- · High-grade surface finish









Technical specifications

Media temperature: -20 to 220 °C Ambient temperature: 0 to 60 °C Operating pressure: 0 to 63 bar Nominal sizes: DN 8 to 100 **Body configurations:** 2/2-way body **Connection types:** Clamp | Spigot

Connection standards: ASME | DIN | EN | ISO | SMS

Body materials: 1.4404 (CF3M), investment casting material

Seal materials: PTFE

Supply voltage: 12 - 250 V AC/DC

Operating time 90°: 11 to 20 s **Protection class:** IP 65

Conformities: EAC | FDA

Go online!





GEMÜ 798 Motorized high-pressure ball valve

The GEMÜ 798 3-piece 2/2-way metal ball valve is motorized. It has a plastic actuator housing. A manual override and an optical position indicator are integrated as standard. The seat seal is made of PTFE. Due to a graphite reinforced body seal, the GEMÜ 798 ball valve is optionally also available as a FireSafe version.

Features

- · Low maintenance and reliable spindle sealing
- · TA-Luft compliant
- · Broad range of operating temperatures and pressures
- Choice of various body materials and connection types
- · Suitable for vacuum applications
- · Available with Open/Close control or control module









Technical specifications

Media temperature:-20 to 180 °CAmbient temperature:-20 to 60 °COperating pressure:0 to 137 barNominal sizes:DN 8 to 100Body configurations:2/2-way body

Connection types:Flange | Spigot | Threaded connectionConnection standards:ASME | DIN | EN | ISO | NPT | SMSBody materials:1.4408, investment casting material

Seal materials: PTFE

Supply voltage: 12 - 250 V AC/DC

Operating time 90°: 11 to 20 s **Protection class:** IP 65

Conformities: ATEX | FDA | FireSafe | TA Luft (German Clean Air Act)

Go online!





Add-on components for ball valves

GEMÜ type	710	740	741	791	797
Measurement and control technology					
GEMÜ 1201/1211/1214 electrical position indicators	•				
GEMÜ 1205 electrical position indicator	•				
GEMÜ 1215 electrical position indicator	•				
GEMÜ 1230/1231/1232 electrical position indicators	•				
GEMÜ 1235/1236 electrical position indicators	•		•	•	
GEMÜ 1242 electrical position indicator	•		•	•	
GEMÜ LSC limit switch box	•	•	•	•	•
GEMÜ LSF inductive dual sensor	•	•	•	•	•
GEMÜ 4242 combi switchbox	•		•	•	
GEMÜ 0324 pilot valve	•				
Control systems					
GEMÜ 1434 μPos positioner	•				
GEMÜ 1435 ePos positioner	•		•	•	
GEMÜ 1436 cPos positioner and process controller	•		•	•	
Accessories					
Connection accessories	•				
Stroke limiters	•				
Optical position indicators	•				
Sensor accessories	•				

GEMÜ valves are fully assembled in our in-house Assembly department – with compatible accessories on request.








Our pre-assembled solutions are supplied to you preset and tested. Not only can you obtain all components from a single source, you also save on the time and effort required for logistics and installation of the plant on site, as well as for documentation.



See also

- **[** ▶ 000]
- [▶ 000]
- [▶ 000]
- [▶ 000]
- **[** ▶ 000]

- **□** [≥ 000]
- **□** [≥ 000]
- **□** [≥ 000]
- **1** [▶ 000]
- **□** [▶ 000]
- **[▶ 000**]
- Description [▶ 000]
- Description [▶ 000]
- Description [▶ 000]
- Description [▶ 000]





Positioners and process controllers

In process automation, positioners and process controllers take on the task of putting the installed valves in the desired position and achieving a defined process variable (e.g. temperature, pressure, volumetric flow). To do this, they compare the desired/set variable with the actual variable and output a corresponding positioning signal to the positioning element (control module) in the event of a deviation.

Our product range for valve process automation also comprises electro-pneumatic positioners for valves with pneumatic quarter turn or linear actuators.

Information for selecting positioners

A controlled system achieves optimum functionality not only through the selection of the positioner. All system components must be optimally adapted to each other. If this is not achieved, poor positioning and control results will be observed. The greater the requirements with regard to control accuracy, positioning ratio, cavitation and optimum operating and procurement costs are, the more carefully the selection must be made.

Further information can be found in the valve information section.

Independent of the correct valve design, the valve must be positioned with the positioner and the necessary sensors at the "correct place" in the pipe system. Only then is optimum functionality guaranteed.

With electro-pneumatic positioners, you should install pressure and flow sensors, for example, upstream of the valve, but temperature and pH value sensors downstream of the valve, whilst considering the required inlet/outlet distances.







Overview

GEMÜ type	1434 μPos	1436 eco cPos	1435 ePos	1436 cPos
			and the second	
Controller type	Positioner	Positioner	Positioner	Positioner and process controller
Ambient temperature	0 to 60 °C	0 to 60 °C	-20 to 60 °C	0 to 60 °C
Supply voltage	24 V DC	24 V DC	24 V DC	24 V DC
Flow rate				
15 NI/min	•	-	-	-
150 l/min	-	•	-	•
200 l/min	-	•	-	•
300 l/min	-	-	-	•
50 NI/min	-	-	•	-
90 NI/min	-	-	•	-
Measuring range				
Max. 30 mm, linear	•	•	•	•
Max. 50 mm, linear	-	•	•	•
Max. 75 mm, linear	-	•	•	•
Max. 90°, radial	-	•	•	•
Electrical connection types				
Cable gland	-	-	•	-
Connectors	•	•	•	•
Communication modes				
DeviceNet	-	-	-	•
Profibus	-	-	-	•
ProfiNet	-	-	-	•
Programmable outputs				
No	•	•	-	-
Yes	-	-	•	•
Input option				
No	•	•	-	-
Yes	-	-	•	•
Conformities				
EAC	•	•	•	•

Technical data depends on the respective configuration - see datasheet or Product Selection Tool

GEMÜ 1434 µPos Intelligent electro-pneumatic positioner

The GEMÜ 1434 µPos digital electro-pneumatic positioner is used to control small to medium nominal size process valves with single acting linear actuators. The solid compact housing has a transparent cover. LEDs for status indication are integrated. Due to factory preconfiguration, this product does not require a display with operating keys. Pneumatic and electrical connections are arranged so as to save space and enable easy access. All these features make the GEMÜ 1434 μPos a cost-effective solution for control valves with basic requirements.

Features

- · No air consumption when idle
- Simple mounting to various valve actuators
- Simple commissioning due to automatic initialisation
- Speed-AP function for fast mounting and initialisation
- Easy operation due to balanced pre-configuration
- · Compact design





Technical specifications

Ambient temperature: 0 to 60 °C Operating pressure: 0 to 10 bar Mode of action: Single acting Flow rate: 15 NI/min

Measuring range: Max. 30 mm, linear

Supply voltage: 24 V DC

Electrical connection types: M12 plug | M12 socket

Conformity: EAC

Go online!





GEMÜ 1436 eco cPos Intelligent electro-pneumatic positioner

The GEMÜ 1436 eco cPos digital electro-pneumatic positioner is used to control process valves with single acting linear or quarter turn actuators. The positioner, travel sensor, switching valves and status LEDs are integrated into the robust and compact housing. Due to factory preconfiguration, this product does not require a display with operating keys. The pneumatic and electrical connections are arranged in one mounting direction to save space and enable easy access. All these features make this positioner a cost-effective solution for control valves with basic requirements.

Features

- · No air consumption when idle
- · Simple mounting to various valve actuators
- · Simple commissioning due to automatic initialisation
- Speed^{-AP} function for fast mounting and initialisation
- · Easy operation due to balanced pre-configuration
- · High flow rates





Technical specifications

Ambient temperature: 0 to 60 °C

Operating pressure: 1,5 to 7 bar

Mode of action: Single acting

Flow rate: 150 l/min | 200 l/min

Measuring range: Max. 30 mm, linear | Max. 50 mm, linear | Max. 75 mm, linear | Max. 90°, radial

Supply voltage: 24 V DC

Electrical connection types: M12 connector

Conformity: EAC

Go online!





GEMÜ 1435 ePos Intelligent electro-pneumatic positioner

The GEMÜ 1435 ePos digital electro-pneumatic positioner is used to control process valves with single acting or double acting linear or quarter turn actuators, and detects the position of the valve using an external travel sensor. It has a robust aluminium housing with protected operating buttons and an LCD display which allows the product to be individually adapted to the control task. The operating times can be adjusted by integrated throttles. Connection and mounting to NAMUR is also possible. Therefore, the GEMÜ 1435 ePos is an optimal solution for control tasks with high requirements, especially in applications with harsh environmental conditions.

Features

- · Simple handling and commissioning
- · Simple electrical connection by detachable terminals
- · Automatically optimises the valve control during initialisation
- · No air consumption when idle
- · Robust coated aluminium housing





Technical specifications

Ambient temperature: -20 to 60 °C

Operating pressure: 0 to 6 bar

Mode of action:

Double acting | Single acting

Flow rate:

50 NI/min | 90 NI/min

Measuring range: Max. 30 mm, linear | Max. 50 mm, linear | Max. 75 mm, linear | Max. 90°, radial

Supply voltage: 24 V DC

Electrical connection types: M12 cable gland | M12 connector | M16 cable gland

Conformity: EAC

Go online





GEMÜ 1436 cPos Intelligent positioner and integrated process controller

The GEMÜ 1436 cPos digital electro-pneumatic positioner has an optional integrated process controller to control process valves with single acting or double acting linear or quarter turn actuators. When using the optional process controller, the signals from the sensors (e.g. flow, level, pressure, temperature) are detected and the media adjusted according to the specified set value. GEMÜ 1436 cPos has a robust aluminium housing with protected operating buttons and an LCD display which allows the product to be individually adapted to complex control tasks. With additional equipment, the positioner can be used directly in fieldbus environments.

Features

- Digital inputs (option) for variable function control for automation
- Fieldbus interfaces e.g. Profibus DP, Profinet and DeviceNet (option)
- · No air consumption when idle
- · Simple mounting to various valve actuators
- · Access rights via different user levels
- · High flow rates





Technical specifications

Ambient temperature: 0 to 60 °COperating pressure : 1,5 to 7 bar

Mode of action:Double acting | Single actingFlow rate:150 l/min | 200 l/min | 300 l/min

Measuring range: Max. 30 mm, linear | Max. 50 mm, linear | Max. 75 mm, linear | Max. 90°, radial

Supply voltage: 24 V DC

Electrical connection types: M12 connector

Communication modes: DeviceNet | Profibus | ProfiNet


Conformity: EAC

Go online!









Electrical position indicators and combi switchboxes

Monitoring the valves installed is essential for all automated processes or systems with particular safety or quality requirements. The end positions of process valves can be measured using electrical position indicators. This is why position indicators are often also designated as limit switches or actuators. A signal transmits the position of the valve, measured using the integrated sensor, to the plant control system. In comparison with electrical position indicators, combi switchboxes also have integrated pilot valves.

Our electrical position indicators and combi switchboxes can be adapted to the pneumatic actuators of globe and diaphragm valves, as well as to quarter turn valves such as butterfly valves and ball valves. Our products range from programmable position indicators and combi switchboxes with automatic initialization through to systems with proximity switches or microswitches and solutions for the explosion-proof area. AS-Interface, DeviceNet and IO-Link are available as communication interfaces.





Electrical position indicators

Overview

GEMÜ type	C12A	1215	1230 / 1231 / 1232	1201 / 1211 / 1214	1205
Linear measuring range			2 to 20 mm	2 to 70 mm	2 to 70 mm
Radial measuring range					
Ambient temperature	-10 to 55 °C	-15 to 60 °C	-20 to 60 °C	-20 to 60 °C	-20 to 60 °C
Optical position indicators					
High visibility LED	-	-	-	-	-
Mechanical	-	•	-	-	-
On-site LED	-	-	•	-	-
Electrical connection types					
Cable gland	-	•	•	•	•
Connectors	-	•	•	•	-
Threaded connection	-	-	-	-	-
Switch types					
2-wire proximity switch (NAMUR)	-	-	•	•	-
Microswitch	-	•	•	•	•
3-wire proximity switch	-	-	•	•	-
Communication modes					
IO-Link	-	-	-	-	-
Supply voltage					
10 - 30 V DC	-	-	•	•	-
24 V DC	-	•	•	•	-
250 V AC	-	•	•	•	•
5 - 24 V DC ± 10 %	•	-	-	-	-
8 V DC	-	-	•	•	-
Conformities					
ATEX	-	•	•	•	•
CSA	-	-	•	-	-
EAC	-	•	•	•	•
IECEx	-	-	-	-	-
SIL	-	-	-	-	-
UL	-	-	•	-	-

Technical data depends on the respective configuration - see datasheet or Product Selection Tool

GEMÜ type	1234	1235 / 1236	1225	LSC	LSF
		T		-	
Linear measuring range	1 to 10 mm	2,0 to 74,4 mm			
Radial measuring range		0 to 90°	0 to 90°	0 to 90°	0 to 90°
Ambient temperature	-10 to 70 °C	-10 to 70 °C	0 to 70 °C	-25 to 80 °C	-25 to 85 °C
Optical position indicators					
High visibility LED	-	•	-	-	-
Mechanical	-	-	-	•	-
On-site LED	•	•	•	•	•
Electrical connection types					
Cable gland	-	-	•	•	-
Connectors	•	•	-	•	•
Threaded connection	-	-	-	•	-
Switch types					
2-wire proximity switch					•
(NAMUR)	-	-	-		•
Microswitch	-	-	•	•	-
3-wire proximity switch	-	-	-	•	•
Communication modes					
IO-Link	-	•	-	-	-
Supply voltage					
10 - 30 V DC	-	-	-	•	•
24 V DC	•	•	•	•	-
250 V AC	-	-	-	-	-
5 - 24 V DC ± 10 %	-	-	-	-	-
8 V DC	-	-	-	•	•
Conformities					
ATEX	-	-	-	•	•
CSA	-	-	-	-	•
EAC	•	•	•	-	-
IECEx	-	-	-	•	•
SIL	-	-	-	•	-
UL	-	-	-	-	•

Technical data depends on the respective configuration - see datasheet or Product Selection Tool

GEMÜ C12A **Electrical position indicator**

The photoelectric sensor detects the position of the valve spindle without touching it. An electrical signal transmits the respective position of the valve (open/closed) to the plant control system. The connection is established using 24 V DC.

Features

- · Simple installation
- Suitable for GEMÜ iComLine®
- · Compact design
- Open / Closed position feedback as standard
- · Comes pre-assembled or as a retrofit kit



Technical specifications

Ambient temperature: -10 to 55 °C

Linear measuring range: **META-Daten fehlen** to 6 mm

Supply voltages: 5 - 24 V DC ± 10 %

Protection class: IP 64

Electrical connection types: META-Daten fehlen Switch types: META-Daten fehlen **Conformities:** META-Daten fehlen





GEMÜ 1215 Electrical position indicator

The GEMÜ 1215 electrical position indicator indicates one position of the valve. It is designed so that it can be mounted to GEMÜ valves via a female thread in the actuator housing. It can be used up to a switching cycle number of 10⁶.

Features

- The housing can be rotated through 360°
- In addition to electrical position indication an optical position indicator is also installed
- · Compact, solid housing





Technical specifications

Ambient temperature: -15 to 60 °C

Supply voltages: 24 V DC | 250 V AC

Protection class: IP 65

Electrical connection types: Cable gland | Connectors

Switch types: Microswitch
Conformities: ATEX | EAC

Go online!





GEMÜ 1230 / 1231 / 1232 **Electrical position indicators**

GEMÜ 1230/1231/1232 electrical position indicators are suitable for mounting on pneumatically operated linear valves. The position of the valve spindle is reliably detected and reported to the plant control system via microswitches or inductive proximity switches, using play-free and non-positive mounting. The product has been designed specially for valves with a stroke from 2 to 20 mm.

Features

- · Simple mounting and retrofitting to GEMÜ linear actuators
- · Compact, solid housing
- Option with LED indication
- Adjustable switch point tolerances
- · Can be fitted to GEMÜ valves or third-party actuators







Technical specifications

Ambient temperature: -20 to 60 °C Linear measuring range: 2 to 20 mm

Supply voltages: 10 - 30 V DC | 24 V DC | 250 V AC | 8 V DC

Protection class: IP 65

Electrical connection types: Cable gland | Connectors

Switch types: 2-wire proximity switch (NAMUR) | Microswitch | 3-wire proximity switch

Conformities: ATEX | CSA | EAC | UL













GEMÜ 1201 / 1211 / 1214 Electrical position indicators

GEMÜ 1201/1211/1214 electrical position indicators are suitable for mounting on pneumatically operated linear valves. The position of the valve spindle is reliably detected and reported to the plant control system via microswitches or inductive proximity switches, using play-free and non-positive mounting. The product has been designed specially for valves with a stroke of 2 to 60 mm.

Features

- Simple mounting and retrofitting to GEMÜ linear actuators
- · Attachment to other valve makes possible
- · Compact, solid housing
- · Low-wear switches, contactless detection







Technical specifications

Ambient temperature: -20 to 60 °C Linear measuring range: 2 to 70 mm

Supply voltages: 10 - 30 V DC | 24 V DC | 250 V AC | 8 V DC

Protection class: IP 65

Electrical connection types: Cable gland | Connectors

Switch types: 2-wire proximity switch (NAMUR) | Microswitch | 3-wire proximity switch

Conformities: ATEX | EAC

GW-1201



Go online!









GEMÜ 1205 Electrical position indicator ATEX

The GEMÜ 1205 electrical position indicator has electro-mechanical microswitches in a flameproof enclosure. Two valve positions, open and/or closed can be remotely indicated.

Features

- · Can be fitted to GEMÜ valves or third-party actuators
- Compact, solid aluminium housing
- Adjustable switch point tolerances





Technical specifications

Ambient temperature: -20 to 60 °C Linear measuring range: 2 to 70 mm Supply voltages: 250 V AC **Protection class:** IP 65

Electrical connection types: Cable gland Switch types: Microswitch **Conformities:** ATEX | EAC





GEMÜ 1234 Electrical position indicator

The GEMÜ 1234 electrical position indicator for linear actuators has a microprocessor controlled intelligent position sensor with an integrated analogue travel sensor system. Optical position indication is made by LEDs.

Features

- · Adjustable switch point tolerances
- · Open / Closed position feedback as standard
- · Quick cable connection
- Easy to fit
- · On-site end position programming
- Can be fitted to GEMÜ valves or third-party actuators



EAC

Technical specifications

Ambient temperature:-10 to 70 °CLinear measuring range:1 to 10 mmSupply voltages:24 V DCProtection class:IP 65

Electrical connection types: Connectors

Conformities: EAC

Go online!





GEMÜ 1235 / 1236 Electrical position indicator

GEMÜ 1235 / 1236 electrical position indicators are suitable for mounting on pneumatically operated linear actuators. The position of the valve spindle is reliably electronically detected and evaluated using play-free and non-positive mounting. Intelligent microprocessor controlled functions make commissioning and support during operation easier. The current position of the valve is displayed via high visibility LEDs and fed back via electrical signals.

Features

- · Communication and programming interface IO-Link
- · Adjustable switch point tolerances
- Speed^{-AP} function for fast mounting and initialisation
- High visibility position indicator by LED
- · Can be fitted to GEMÜ valves or third-party actuators
- · On-site or remote end position programming via programming input





Technical specifications

Ambient temperature: -10 to 70 °C Linear measuring range: 2,0 to 74,4 mm

Radial measuring range: 0 to 90° Supply voltages: 24 V DC **Protection class:** IP 67

Electrical connection types: Connectors **Communication modes:** IO-Link Conformities: EAC









GEMÜ 1225 Electrical position indicator

The GEMÜ 1225 electrical position indicator for GEMÜ 410, 411, 415, 417, 423 and 428 butterfly valves has two adjustable trip cams which are positively operated by the switching shaft.

Features

- · Can be fitted on quarter turn valves
- · Retrofitting possible
- · Integrated LED display





Technical specifications

Ambient temperature:0 to 70 °CRadial measuring range:0 to 90°Supply voltages:24 V DCProtection class:IP 45

Electrical connection types: Cable gland
Switch types: Microswitch

Go online!





GEMÜ LSC

Limit switch box for quarter turn actuators

The GEMÜ LSC limit switch box is suitable for mounting to manually and pneumatically operated quarter turn valves. It is also fitted with an optical position indicator for visual confirmation of position.

Features

- · Adjustable switch point tolerances
- · Compact, solid housing
- · Can be attached to all quarter turn valves in accordance with the VDI/VDE 3845 standard interface
- · Simple mounting and retrofitting to quarter turn actuators
- · Up to four position feedback messages
- · Solenoid valve connection (optional)
- · 3D optical position indicator (optional)
- OPEN/CLOSE LED display (optional)
- · Low temperatures to -40 °C (optional)









Technical specifications

Ambient temperature: -25 to 80 °C Radial measuring range: 0 to 90°

Supply voltages: 10 - 30 V DC | 24 V DC | 8 V DC

Protection class: IP 67

Electrical connection types: Cable gland | Connectors | Threaded connection

Switch types: 2-wire proximity switch (NAMUR) | Microswitch | 3-wire proximity switch

Conformities: ATEX | IECEx | SIL





GEMÜ LSF

Inductive dual sensor for quarter turn valves

The GEMÜ LSF inductive dual sensor is suitable for mounting to manually and pneumatically operated quarter turn valves. It is also fitted with an optical position indicator for visual confirmation of position.

Features

- · Simple mounting and retrofitting to quarter turn actuators
- · Compact, solid housing
- Can be attached to all quarter turn valves in accordance with the VDI/VDE 3845 standard interface
- · OPEN/CLOSED LED display







Technical specifications

Ambient temperature: -25 to 85 °C Radial measuring range: 0 to 90°

Supply voltages: 10 - 30 V DC | 8 V DC

Protection class: IP 67

Electrical connection types: Connectors

Switch types: 2-wire proximity switch (NAMUR) | 3-wire proximity switch

Conformities: ATEX | CSA | IECEx | UL

Go online!





Combi switchboxes

Overview

GEMÜ type	4240	4241	4242				
Linear measuring range	5 to 75 mm	5 to 75 mm	2 to 75 mm				
Radial measuring range	0 to 90°	0 to 90°	0 to 90°				
Ambient temperature	0 to 60 °C	0 to 50 °C	0 to 60 °C				
Flow rate							
14 NI/min	-	-	•				
23 Nl/min	-	_	•				
250 NI/min	•	•	•				
Electrical connection types							
Cable gland	•	•	-				
Connectors	-	•	•				
Switch types							
2-wire proximity switch (NAMUR)	•	•	-				
Microswitch	•	-	-				
3-wire proximity switch	•	-	-				
Communication modes							
AS-Interface	-	-	•				
DeviceNet	-	-	•				
IO-Link	-	-	•				
Supply voltage							
24 V DC	•	_	•				
8 V DC	•	•	-				
Conformities							
ATEX	-	•	•				
EAC	-	•	•				
ETL Listed C US	-	-	•				
IECEx	-	•	•				
SIL	-	-	•				

 $\label{thm:configuration} \textbf{Technical data depends on the respective configuration - see datasheet or Product Selection Tool \\$

GEMÜ 4240 Combi switchbox

The GEMÜ 4240 combi switchbox is suitable for mounting to pneumatically operated linear actuators. The position of the valve spindle is reliably detected electronically and reported via microswitches or proximity switches, using play-free and non-positive mounting. Integrated pilot valves enable direct activation of the process valve connected to them. The product has been designed specially for valves with a stroke of 5 to 75 mm.

Features

- · Position feedback via microswitches, optionally via 2-wire NAMUR proximity switches or 3-wire proximity switches
- · Adjustable switch point tolerances using locking levers
- Can be fitted to GEMÜ valves or third-party actuators
- · Integrated manual override



Technical specifications

Ambient temperature: 0 to 60 °C Linear measuring range: 5 to 75 mm Radial measuring range: 0 to 90° Flow rate: 250 NI/min

Supply voltages: 24 V DC | 8 V DC

Protection class: IP 65, IP 67 **Electrical connection types:** Cable gland

Switch types: 2-wire proximity switch (NAMUR) | Microswitch | 3-wire proximity switch





GEMÜ 4241 Combi switchbox

The GEMÜ 4241 combi switchbox is suitable for mounting to pneumatically operated linear actuators. The position of the valve spindle is reliably electronically detected and fed back via the play-free and non-positive mounting by means of a 2-wire proximity switch (NAMUR). Integrated pilot valves enable direct activation of the process valve connected to them.

Features

- · Position feedback via 2-wire proximity switch (NAMUR)
- · Adjustable switch point tolerances using locking levers
- · Can be fitted to GEMÜ valves or third-party actuators
- · Integrated manual override
- · Explosion protection for zone 1 and 21









Technical specifications

Ambient temperature: 0 to 50 °C
Linear measuring range: 5 to 75 mm
Radial measuring range: 0 to 90°
Flow rate: 250 NI/min
Supply voltages: 8 V DC
Protection class: IP 65, IP 67

Electrical connection types: Cable gland | Connectors

Switch types: 2-wire proximity switch (NAMUR)

Conformities: ATEX | EAC | IECEx

Go online!





GEMÜ 4242

Combi switchbox with integrated pilot valve

The GEMÜ 4242 combi switchbox is suitable for mounting to pneumatically operated linear actuators. The position of the valve spindle is reliably electronically detected and evaluated using play-free and non-positive mounting. Integrated pilot valves enable direct activation of the process valve connected to them. Intelligent microprocessor controlled functions make commissioning and support during operation easier. The current position of the valve is displayed via high visibility LEDs and fed back via electrical signals.

Features

- · Fieldbus connection AS-Interface and DeviceNet (optional)
- · Communication and programming interface IO-Link
- · Adjustable switch point tolerances
- Speed-AP function for fast mounting and initialisation
- · High visibility position indicator by LED
- · Can be fitted to GEMÜ valves or third-party actuators
- On-site or remote end position programming via programming input
- · Integrated manual override







DevlereNe









Technical specifications

Ambient temperature: 0 to 60 °C
Linear measuring range: 2 to 75 mm
Radial measuring range: 0 to 90°

Flow rate: 14 NI/min | 23 NI/min | 250 NI/min

Supply voltages: 24 V DC

Electrical connection types: Connectors

Protection class: IP 65, IP 67

Communication modes: AS-Interface | DeviceNet | IO-Link

Conformities: ATEX | EAC | ETL Listed C US | IECEx | SIL







Flowmeters

With the help of a flowmeter, the volume of a liquid or gas that flows through a pipe can be determined. GEMÜ offers various valve designs for this:

Variable area flowmeter

A measuring float is lifted by the volumetric flow in a conical metering tube until equilibrium is achieved between the weight of the measuring float and the force caused by the flow resistance. The measuring float is lifted higher or lower according to the volumetric flow.

Turbine flowmeter

A turbine wheel in the flowmeter is driven by the volumetric flow. The flow velocity can be determined by measuring the rotational speed. The measuring turbines here provide various electrical output signals for further processing.

Magnetically inductive flowmeter

A magnetically inductive flowmeter is suitable only for electrically conductive media. The functional principle is based on Faraday's law of electromagnetic induction.

Ultrasonic flowmeter

For ultrasonic flowmeters, the flow is determined with the help of audible signals. GEMÜ uses the phase difference method here. Two sensors opposite each other alternately send and receive ultrasonic signals. With a standing medium, both sensors receive the sent ultrasonic signals within the same phase, i.e. no difference in phase occurs. With a flowing medium, a phase shift takes place. This phase difference is directly proportional to the flow velocity. The flow volume is determined from the flow velocity and the pipe diameter.





Variable area flowmeter

Overview

GEMÜ type	800	800HP	850	850HP	840			
	Ī	4-13		4-64				
Measuring range - Liquids	0,5 to 33000 l/h	20 to 1000 l/h	0,1 to 1600 l/h	200 to 7000 l/h	2500 to 50000 l/h			
Measuring range - Gases	0,2 to 450 Nm ³ /h		0,02 to 37,5 Nm ³ /h					
Media temperature	-20 to 120 °C	-20 to 120 °C	-20 to 120 °C	-20 to 120 °C	5 to 90 °C			
Operating pressure	0 to 15 bar	0 to 10 bar	0 to 15 bar	0 to 10 bar	0 to 10 bar			
Nominal sizes	DN 20 to 65	DN 32 to 50	DN 10 to 25	DN 15 to 25	DN 65 to 65			
Connection types								
Flange	•	•	•	•	-			
Spigot	•	•	•	•	•			
Union end	•	•	•	•	-			
	Metering tube materials							
PA	•	-	•	-	-			
PSU	•	-	•	-	-			
PVC-U	•	-	•	-	•			
PVDF	-	•	-	•	-			
Float materials								
PP, black	•	-	•	-	•			
PVC-U, red	•	-	•	-	•			
PVDF	•	•	•	•	-			
Stainless steel 1.4571	•	-	•	-	-			
Conformities								
ATEX	-	-	•	-	-			
EAC	•	•	•	•	•			

Technical data depends on the respective configuration - see datasheet or Product Selection Tool

GEMÜ 800 Variable area flowmeter

The GEMÜ 800 flowmeter operates according to the variable area principle and has a transparent metering tube. The scale printed onto the metering tube is suited to the medium. Dovetail sections moulded onto the metering tube allow for easy mounting of adjustable visual flow indicators, limit switches and a continuous readout transmitter.

Features

- · Good level of accuracy, simple operation
- · Corrosion resistant plastic body
- · Clear and large size printed scale
- ATEX version available as an option
- · Over 500 standard scales and 13,000 special scales are available with further scales on request





Technical specifications

Measuring range - Liquids: 0,5 to 33000 l/h Measuring range - Gases: 0,2 to 450 Nm3/h

Error of measurement: ± 1% of final value and ± 3% of measured value

Media temperature: -20 to 120 °C **Operating pressure:** 0 to 15 bar Nominal sizes: DN 20 to 65

Connection types: Flange | Spigot | Union end

Metering tube materials: PA | PSU | PVC-U

Float materials: PP, black | PVC-U, red | PVDF | Stainless steel 1.4571

Conformities: EAC





GEMÜ 800HP Variable area flowmeter

The GEMÜ 800 HP flowmeter operates according to the variable area principle and has a transparent metering tube. The scale printed onto the metering tube is suited to the medium. Dovetail sections moulded onto the metering tube allow for easy mounting of adjustable visual flow indicators, limit switches and a continuous readout transmitter.

Features

- · Good level of accuracy, simple operation
- · Corrosion resistant plastic body
- · Clear and large size printed scale
- · ATEX version available as an option



Technical specifications

Measuring range - Liquids:20 to 1000 l/hMedia temperature:-20 to 120 °COperating pressure:0 to 10 barNominal size:DN 32

Connection types: Flange | Spigot | Union end

Metering tube materials: PVDF Float materials: PVDF Conformities: EAC

Go online!





GEMÜ 850 Variable area flowmeter

The GEMÜ 850 flowmeter operates according to the variable area principle and has a transparent metering tube. The scale printed onto the metering tube is suited to the medium. Dovetail sections moulded onto the metering tube allow for easy mounting of adjustable visual flow indicators, limit switches and a continuous readout transmitter.

Features

- · Good level of accuracy, simple operation
- · Corrosion resistant plastic body
- · Clear and large size printed scale
- ATEX version available as an option
- · Over 500 standard scales and 13,000 special scales are available with further scales on request





Technical specifications

Measuring range - Liquids: 0,1 to 1600 l/h Measuring range - Gases: 0,02 to 37,5 Nm³/h

Error of measurement: ± 1% of final value and ± 3% of measured value

Media temperature: -20 to 120 °C **Operating pressure:** 0 to 15 bar Nominal sizes: DN 10 to 25

Connection types: Flange | Spigot | Union end Metering tube materials: PA | PSU | PVC-U, transparent

Float materials: PP, black | PVC-U, red | PVDF | Stainless steel 1.4571

Conformities: ATEX | EAC





GEMÜ 850HP Variable area flowmeter

The GEMÜ 850 HP flowmeter operates according to the variable area principle and has a transparent metering tube. The scale printed onto the metering tube is suited to the medium. Dovetail sections moulded onto the metering tube allow for easy mounting of adjustable visual flow indicators, limit switches and a continuous readout transmitter.

Features

- · Good level of accuracy, simple operation
- · Corrosion resistant plastic body
- · Clear and large size printed scale
- · ATEX version available as an option



Technical specifications

Measuring range - Liquids:200 to 7000 l/hMedia temperature:-20 to 120 °COperating pressure:0 to 10 barNominal size:DN 15

Connection types: Flange | Spigot | Union end

Metering tube materials:PVDFFloat materials:PVDFConformities:EAC

Go online!





GEMÜ 840 Variable area flowmeter

The GEMÜ 840 flowmeter operates according to the part flow principle The device consists of three parts: Main flow unit, part flow unit and manual diaphragm valve.

Features

- · Good level of accuracy, simple operation
- · Impact resistant, corrosion resistant
- Large measuring range 3 50 m³/h (depending on orifice
- · Part flow metering tube can also be easily replaced without downtime





Technical specifications

Measuring range - Liquids: 2500 to 50000 l/h

Media temperature: 5 to 90 °C Operating pressure: 0 to 10 bar Nominal size: DN 65 **Connection types:** Spigot Metering tube materials: PVC-U

Float materials: PP, black | PVC-U, red

Conformities: EAC





Electrical flowmeters

GEMÜ C38 SonicLine Ultrasonic flowmeter

GEMÜ C38 SonicLine is an ultrasonic flowmeter operating according to the phase difference method. Two sensors in opposite position reciprocally send and receive ultrasonic signals. With a standing medium, both sensors receive the sent ultrasonic signals within the same phase, i.e. no difference in phase occurs. With a flowing medium a phase shifting takes place. This phase difference is directly proportional to the flow velocity. The flow volume is determined from the flow velocity and the pipe diameter.

Features

- · High accuracy and repeatability
- Extremely fast detection of measured values (250 measured values/sec.)
- · Free tube cross section no moving parts
- Suitable for dynamic processes (dosing time < 1 s)
- · High chemical resistance
- · Integrated dosing function





Technical specifications

Measuring range - Liquids: 1,8 to 7200 l/h

Error of measurement: $\pm 1 \%$ of measured value ($\pm 3 \text{ mm/s}$)

Media temperature: 0 to 80 °C **Operating pressure:** 0 to 6 bar Nominal sizes: DN 6 to 20 **Connection types:** Flare Metering tube materials: PFA **Electrical connection types:** M12 plug Supply voltages: 24 V DC **Conformities:** EAC | FDA

Go online!







Pressure and temperature measurement devices

The pressure and temperature of a medium can be measured with the help of pressure and/or temperature measurement devices. These parameters are an important basis for process control, monitoring and automation.

GEMÜ offers electrical measuring transducers and switches for this. Pressure and temperature switches are actuated depending on the medium's pressure or temperature. Measuring transducers convert the pressure or temperature into an electrical signal that can be transmitted to the plant control system. In addition, our range includes pressure measurement devices for sanitary/hygienic applications.

GEMÜ C30 HydraLine Pressure gauge

The GEMÜ C30 pressure measurement device is equipped with a PFA transmitter and an analogue pressure gauge. The body is made from PFA/PTFE and can be directly integrated into the pipe system by flare unions. The pressure is transmitted by a monitoring liquid (standard IPA (isopropyl alcohol) / DI water, further liquids on request).

Features

- The proven GEMÜ CleanStar® technology is the basis of the transmitter
- Working medium hermetically isolated from the gauge by a patented PFA double diaphragm
- Pressure gauge can be positioned through 360° enabling individual user options
- Production, assembly, calibration and packaging in cleanroom ISO 6
- · Minimal deadleg





Technical specifications

Measuring range:-1 to 6 barMedia temperature:5 to 60 °COperating pressure :-1 to 6 bar

Housing material:

Body materials: PFA | PTFE

Connection type: Flare | NPT thread

Conformities: FDA

Go online





GEMÜ C31 HydraLine Pressure gauge

The GEMÜ C31 pressure measurement device is equipped with a pressure transmitter. The transducer is rotatable through 360°. The body is made from PFA/PTFE and can be directly integrated into the pipe system by flare unions. The pressure is transmitted by a monitoring liquid (standard IPA (isopropyl alcohol) / DI water, further liquids on request).

Features

- The proven GEMÜ CleanStar® technology is the basis of the transmitter
- Working medium hermetically isolated from the gauge by a patented double diaphragm
- Pressure gauge can be positioned through 360° enabling individual user options
- Production, assembly, calibration and packaging in cleanroom ISO 6
- · Minimal deadleg





Technical specifications

Measuring range: -1 to 6 bar

Error of measurement: $\pm 0.5 \%$ of final value

Media temperature: 5 to 60 °C

Operating pressure: -1 to 6 bar

Housing material:

Body materials: PFA | PTFE

Connection type: Flare | NPT thread

Output signals: 4 - 20 mA
Conformities: FDA

Go online!





GEMÜ C32 HydraLine Pressure gauge

The GEMÜ C32 pressure measurement device is an electronic pressure measurement device. The pressure measurement device is equipped with a digital display and a ceramic capacitive sensor. This sensor is isolated from the process by a double diaphragm system. No pressure transmission fluid is required. The body is made from PFA/PTFE and can be directly integrated into the pipe system by flare unions.

Features

- Minimal deadleg
- · No transmission fluid "Dry solution"
- · Non-metallic ultra pure ceramic sensor
- · Vented double diaphragm isolates the sensor
- · No additional auxiliary power required
- · 5 different units of pressure can be freely set
- · Production, assembly, calibration and packaging in cleanroom ISO 6





Technical specifications

Measuring range: 0 to 6 bar

Error of measurement: ± 0.5 % of final value

Media temperature: 0 to 60 °C **Operating pressure:** 0 to 6 bar Housing material: **PVDF**

Body materials: PFA | PTFE

Connection type: Flare | NPT thread

Output signals: 4 - 20 mA **Conformities:** FDA

Go online!





GEMÜ 3140

Pressure transducer and pressure switch

The GEMÜ 3140 pressure transducer/switch is ideal for precise measurements in a wide pressure range. The sensor is suitable for use with both highly viscous and contaminated media and is also suitable for corrosive media due to its high-quality material selection. A variety of electrical and mechanical connections are available, depending on the version. The LED display version boasts a rotatable 4-digit display.

Features

- Featuring a rotatable LED display and IO-Link interface, depending on version
- · Suitable for highly viscous, contaminated and corrosive media
- · Appropriate in-line housing optionally available
- · ATEX and SIL2 design optionally available
- · Accuracy 0.5% FSO (in accordance with IEC 60770)
- · Optional installation position
- · Ceramic sensor



Technical specifications

Measuring range: 0 to 40 bar

Error of measurement: $\pm 0.5 \%$ of final value

Media temperature: -40 to 125 °C

Operating pressure: 0 to 40 bar

Housing material: 1.4404

Body materials: 1.4404 | PVDF

Connection type: Threaded connection

Output signals: 0 - 10 V | 0 - 20 mA | 4 - 20 mA | NPN | PNP

Conformities: ATEX | EAC | SIL | UL

Go online!





GEMÜ 3240

Temperature transducer and temperature switch

The GEMÜ 3240 temperature transducer/switch is ideal for precise measurements in a wide temperature range. The sensor is suitable for both highly viscous, as well as contaminated media. It is also suitable for corrosive media thanks to the high-quality material selection. Furthermore, it stands out thanks to its extremely short installation length. The electrical output signals can optionally be changed over between power, current or switching outputs.

Features

- · With rotatable LED display and IO-Link interface
- · Suitable for highly viscous, contaminated and corrosive media
- · Switching output as standard
- Switchable electrical output
- · Accuracy in accordance with IEC60770: 0.35% FSO
- · Extremely short installation length
- · Temperature sensor PT1000 / class A





Technical specifications

Temperature measuring -40 to 150 °C

range:

Error of measurement: $\pm 0.35 \%$ of final value

Media temperature: -40 to 150 °C

Operating pressure: 0 to 160 bar

Housing material: 1,4404

Body materials: 1.4404 | PVDF

Connection type: Threaded connection


Output signals: 0 - 10 V | 4 - 20 mA | NPN | PNP

Conformities: EAC

Go online







GEMÜ FlareStar PFA fittings

Over 100 different types of fitting are produced under cleanroom conditions in compliance with DIN 16901-140. The fitting bodies are made of PFA, while the union nuts are made of PFA, PVDF or CPFA. We stock all the connections available on the market too.

Features

- · For leak free performance with minimum dead space in ultra pure fluid applications
- · High reliability, even in high vibration applications
- Simple operation
- Available as "Space saver version", for space-saving connection
- Over 1000 different versions for commonly available connections



Technical specifications

Media temperature: 20 to 200 °C Operating pressure: 0 to 6 bar Nominal sizes: DN 4 to 32

Connection types: Flare | Flare SpaceSaver | Spigot | Threaded connection

Materials: PFA | PTFE | PVDF

GEMÜ TubeStar Tube

TubeStar is a product range comprising ultra-pure and standard PFA tubing. The tubes are particularly suitable for applications with high-purity media and other chemicals.

Features

- The values from the dynamic leach out tests are well below the SEMI F57 standard (high purity version)
- · Outstanding chemical and physical properties
 - High-purity design, Teflon® PFA 450 HP (Chemours)
- · Excellent pressure resistance
- · Good flexural fatigue strength
- High transparency



Technical specifications

Media temperature:-70 to 250 °COperating pressure:2 to 20 barTube sizes:1/4" to 1¼"Materials:PFA

Accessories

Connection accessories

GEMÜ 1035 Union end



The GEMÜ 1035 union end can be used for GEMÜ plastic valves and flowmeters and is available in various materials (PVC-U, PP, PVDF) and nominal sizes (DN 10 to 100).

GEMÜ 1034 Full face flange with solvent cement socket



The GEMÜ 1034 plastic flange is suitable for GEMÜ plastic valves.

GEMÜ 1031 Threaded socket



The GEMÜ 1031 threaded socket is suitable for GEMÜ plastic valves with weld or solvent cement spigots.

GEMÜ CF Union nut



The GEMÜ CF union nut is suitable for GEMÜ plastic valves with flare connection. It is available in PFA, PVDF or carbon fibre reinforced PFA. All parts are manufactured in cleanroom conditions and have extremely high chemical resistance.

GEMÜ 2023 Pneumatic fitting



We offer various pneumatic fittings under the GEMÜ 2023 model. Various connection sizes are available with female thread, male thread, connector, plug-in nipple or quick connectors.

GEMÜ 122x

Connection accessories

GEMÜ 1219 Cable socket / cable plug M12



The GEMÜ 1219 is a connector (cable socket / cable plug) M12, 5-pin. Straight and/or 90° angled plug type. Defined cable length or with threaded connection without cable. Various materials available for the fixing nut.

GEMÜ 1750 Silencer



The GEMÜ 1750 silencer can be used to reduce the noise caused by leaking compressed air. It is available either in brass or plastic.

GEMÜ 1470 NAMUR control air adapter



The GEMÜ 1470 adapter makes it possible to connect the control air connector on the defined NAMUR interface.

GEMÜ 1755 Double threaded nipple



GEMÜ 1755 is a metal double nipple and is available in various materials and designs.

GEMÜ 2022 Throttle valve



The GEMÜ 2022 throttle valves are available as throttle valve, throttle check valve and dual throttle check valve. In pneumatic actuators they are used to regulate the compressed air depending on the function for the supply or exhaust air. The operating time of the pneumatic actuator can be varied by reducing the compressed air. The throttle valves are used to adjust the compressed air, independent of the flow direction. When using throttle check valves, one direction of the supply or exhaust air is adjusted and the other direction remains unregulated. With the dual throttle check valves the compressed air of the supply and exhaust air can be adjusted independently of one another.

Commissioning and maintenance accessories

GEMÜ CFSTF Service tool for flare union nuts



The GEMÜ CFSTF service tool is used for the assembly of GEMÜ CF flare union nuts in PFA, PVDF and carbon fibre reinforced PFA. A precisely defined torque can be achieved when using it in combination with a torque wrench.

GEMÜ 1098 Flaring mandrel



The GEMÜ 1098 flaring mandrel is an assembly tool for flare connections.

GEMÜ WG600 Angle gauge



To simplify the assembly of 2/2-way diaphragm valve bodies made from stainless steel, we have developed a patented angle gauge. The angle gauge allows the correct mounting position of a diaphragm valve body to be set quickly and easily.

GEMÜ PPF Multifunction adapter



With the GEMÜ PPF multifunction adapter, the penetration of foreign particles during the installation of diaphragm valves can be prevented. It can also be used to conduct welding gas when welding the bodies onto the piping. It is also possible to supply and conduct passivation media or to carry out an endoscopic examination of the weld seams.

GEMÜ SERVICE-IO-LINK-KIT Programming set



The GEMÜ service IO-Link set comprises an IO-Link master, an adapter and a cable gland. The programming set is suitable for all GEMÜ IO-Link interfaces.

GEMÜ 1434 000 Z IK Initialisation kit



The GEMÜ 1434 000 Z IK initialization kit is intended for onsite initializing of GEMÜ 1434 μ Pos and GEMÜ 1436 eco cPos intelligent positioners. The initialization kit is connected to the system's connection cable on the one side and to the positioner's connector plug on the other. You can disconnect it again when initialization is complete.

Clamping devices

GEMÜ 1107 Tool to keep actuator open



The GEMÜ 1107 tool to keep the actuator open holds pneumatically operated diaphragm valves in the open position even if no control medium is applied to them. You can choose to secure it using a padlock. The GEMÜ 1107 tool to keep the actuator open can, for example, be used for autoclaving.

GEMÜ 1109 Tool to keep actuator closed



The GEMÜ 1109 tool to keep the actuator closed holds diaphragm valves in the closed position, even if a control medium is applied to them. You can choose to secure this using a padlock.

Position indicators and travel sensors

GEMÜ 1300 Optical position indicator with transparent cap



GEMÜ 1310 Optical position indicator with transparent cap



GEMÜ 4231 Travel sensor for quarter turn actuators



GEMÜ 1300 is a plastic optical position indicator with transparent cap for pneumatically operated globe and diaphragm valves.

GEMÜ 1310 is a plastic optical position indicator with transparent cap for pneumatically operated globe and diaphragm valves. It has an indicator spindle with metal core. There is also the option to connect two mounting brackets for proximity switches.

The GEMÜ 4231 travel sensor is intended for the attachment to valves with quarter turn actuators with 90° travel and is used to determine the valve position. It is used as a travel sensor for the GEMÜ 1434 μPos , GEMÜ 1435 ePos and GEMÜ 1436 cPos intelligent positioners, which can be connected using either the open cable ends or an M12 cable connector (depending on the design and/or selection of the controller).

GEMÜ 4232 Travel sensor for linear actuators



The GEMÜ 4232 travel sensor is intended for the attachment to valves with linear actuators and is used to determine the valve position. It is used as a travel sensor for the GEMÜ 1434 μ Pos, GEMÜ 1435 ePos and GEMÜ 1436 cPos intelligent positioners, which can be connected using either the open cable ends or an M12 cable connector (depending on the design and/or selection of the controller).

Stroke limiters

GEMÜ 1101 / 1104 / 1110 / 1114 / 1151 / 1152 / 1161 Opening stroke limiter



GEMÜ 1108 Closing stroke limiter



GEMÜ 1106 Opening stroke and closing stroke limiter



Pneumatic linear actuators of GEMÜ butterfly valves, ball valves, diaphragm valves and globe valves are not fully opened by opening stroke limiters. This limits the maximum flow through a valve. The opening stroke limiter is available either with handwheel, transparent cap, position indicator or manual override.

GEMÜ 1108 is a mechanical closing stroke limiter with integrated optical position indicator and transparent cap for pneumatically operated linear actuators. It is used when open/close valves should not be closed fully and a minimal flow should be ensured.

The GEMÜ 1106 stroke limiter limits both the opening and closing of a valve, thereby setting a minimum and maximum flow. It is available with or without a stainless steel or plastic protective cap.

GEMÜ 1118 Seal adjuster



GEMÜ 1116 Opening stroke limiter with seal adjuster



The GEMÜ 1118 seal adjuster is a closing stroke limiter that can only be adjusted within the lower stroke range. In these cases, it reduces the compression of the diaphragm on the sealing weir, thereby increasing the diaphragm service life.

The GEMÜ 1116 model combines an opening stroke limiter with a diaphragm protection function. This allows the opening stroke to be set as required. The closing stroke can only be adjusted within the lower stroke range.

Manual override

GEMÜ 1002 Handwheel



GEMÜ 1002 is a manual override for pneumatic linear actuators for diaphragm, globe and control valves. An integral optical position indicator is standard. The manual override cannot be used as a closing stroke limiter.

GEMÜ 1450 NAMUR mounting bracket



GEMÜ 1450 is a NAMUR mounting bracket for pneumatically operated diaphragm valves and globe valves. An integral optical position indicator is standard. The product is available either with or without handwheel as a manual override. It has height adjustable trip cams. The mounting parts are included.

GEMÜ 1460 NAMUR mounting bracket



GEMÜ 1460 is a NAMUR mounting bracket for pneumatically operated linear actuators. The product is available either with or without handwheel as a manual override. It has height adjustable trip cams. The mounting parts are included.

GEMÜ 1461 NAMUR mounting bracket



Sensor accessories

GEMÜ 1200 Proximity switch



The GEMÜ 1200 proximity switch is

position contactlessly and displays it

a sensor that detects the valve

via an electrical signal.

GEMÜ 1210 Mounting bracket for proximity switches



The GEMÜ 1210 is an enclosed proximity switch mount in stainless steel for two proximity switches M8 x 1 or M12 x 1 (only suitable for GEMÜ 550 and GEMÜ 650). An integral optical position indicator is standard. The basic version does not contain any proximity switches.

GEMÜ 1216 Mounting bracket for proximity switches



GEMÜ 1216 is an open proximity switch mount for two proximity switches M8 x 1 for pneumatically operated linear actuators. It has two adjustable trip cams and can be ordered either with or without stroke limiter. The switching interval is dependent on the proximity switches used. The basic version does not contain any proximity switches.

GEMÜ 125x Limit switches



Limit switches with bistable reed contact (change-over contact or make contact) can be combined with GEMÜ flowmeters with magnetic float. They can be easily mounted and adjusted by clamping them onto the flowmeter. The electrical connection is via a cable gland. An ATEX version is available on request.

GEMÜ 127x Instrument sensor



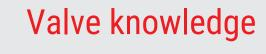
Instrument sensors are suitable for continuous flow monitoring of GEMÜ flowmeters with magnetic float. They can be easily mounted and adjusted by clamping them onto the flowmeter. The electrical connection is via a cable gland.

GEMÜ 1276 Digital display unit



The GEMÜ 1276 digital display unit is available as types M11 (4-digit) and M21, M31 (5-digit). The device can be programmed at the front using a disconnectable keypad.

Programming is made using the easy to understand menu guidance.



Surface processing

The requirements for functional surfaces are directly related to hygiene safety in pharmaceutical production systems. In the media-wetted area, it is essential that the valves used exhibit optimum cleaning behaviour and maximum corrosion resistance. On a macroscopic level, this is implemented by means of a design that meets the Hygienic Design criteria. Materials are selected according to the resistance criteria for the media and processes used. On a microscopic level, the focus for this functional surface is on an appropriate topography and morphology.

In addition to hygiene class DIN 11866 or ASME BPE, GEMÜ offers the appropriate grade of surface finish depending on customer requirements.



All manufacturing processes are involved in producing a functional surface. All mechanical machining measures from grinding through to electropolishing are precisely synchronized with each other.



Machining

The requirement for a defined surface must be taken into account as early as during the machining of the valve bodies with a geometrically defined cutting edge, for example during milling or turning.



Welding

Each welding procedure involves the manipulation of the structure and surface. The tempering colours that develop here must be considered and evaluated accordingly. Ultimately, you are providing information on the structural morphology. Tempering colours are removed using precisely defined pickling processes. The valve bodies are also electropolished if the customer requests this.



Grinding

The grinding processes have a significant impact on the quality of the surfaces. In addition to the manual grinding procedure, GEMÜ also employs alternative methods, such as slide machining and flow grinding.



Electropolishing

A key factor in producing a functional surface for stainless steels is the electropolishing process. With the surface technology centre, GEMÜ is integrating all capabilities from its own company and also has a great deal of expertise in manufacturing functional surfaces.



Passivation

So that the quality of the surface is also ensured long-term, it is passivated according to a defined procedure immediately after the manufacturing process. This ensures that there is a complete protective layer that prevents corrosion.

Highly automated butterfly valve manufacture

At GEMÜ, we place great importance on carrying out the most important production steps in-house, allowing us to monitor the processes that are decisive for quality. The high level of vertical integration of our automated butterfly valve manufacture is an example of this. With the help of state-of-the-art robot technology and a sophisticated transport system, the unmachined parts of our butterfly valves are then mechanically machined precisely. Using a whirl-sintering method, we also coat the butterfly valve bodies with an even layer of high-strength corrosion protection.



All manufacturing steps are involved in producing a robust coating. All mechanical machining measures, from sand blasting through to powder coating, are precisely synchronized with each other.



Mechanical processing

All butterfly valve bodies are milled in one clamping position in our state-of-theart machining centre at GEMÜ Valves China. This allows us to achieve precise shape and positional tolerances.



Sand blasting

We take strict care in further processing that the moulded parts are free from oil, grease, salt and other impurities. Moulding sand, rust and casting flash from the unmachined part is removed from the surface by sand blasting.



Heating

To keep the workpiece at a uniform surface temperature without oxidation, a heating line passes through the butterfly valve body. To comply with our standards of quality, avoiding blue/purple oxidized cast iron is very much a priority.



Coating and hardening

Using the whirl-sintering method, the butterfly valve body is immersed in a basin with coating powder. The powder melts on to the hot butterfly valve body and therefore interconnects to form a robust and durable surface. The residual heat in the workpiece causes it to harden.



Inspection

GEMÜ always carries out a final inspection at the end of the manufacturing process.

Each GEMÜ butterfly valve is tested before delivery for quality features such as pressure, tightness and torque.

Connections

GEMÜ offers you a huge variety of connections for easily and properly connecting the valves with the piping.

Which connection type is most suitable depends on the operating requirements and parameters, such as pressure and temperature. Essentially, the connections in pipeline and system construction are subdivided into two categories:

- Detachable connection: The piping can be disconnected again, for example for maintenance purposes. This includes union ends, clamps, threads, flare connections and flanges.
- Non-detachable connection: The piping is connected without an additional seal, minimizing weak points and deadlegs. Examples include solvent cement sockets and spigots.





Union end

Union ends comprise a threaded spigot with male thread, a union nut with corresponding female thread, an insert as a union and a seal (O-ring). By replacing the insert, a variety of thread variants can be covered. Union ends are frequently used in plastic piping and for small nominal sizes.



Clamp

The clamp connection combines two clamp connectors with one intermediate gasket and is locked down with a hinged clip. Valves can therefore be replaced very quickly. Thanks to the minimal deadleg design, barely any waste materials remain in the seal area. This connection type is frequently used for stainless steel lines of small nominal sizes.



Flange

Grooved or loose flanges are joined together at the flange connection using nuts and bolts. They are sealed using a gasket. A liner is used as a gasket for wafer-type valves. This connection is suitable for large nominal sizes as well as high temperatures and operating pressures.



Flare

Flare connections are a type of clamp connection. They involve a flared tube being slipped over a fitting body equipped with male thread and fixed in place with a union nut. This type of connection is mainly used for high-purity applications.



Thread

Threaded connections have a female or male thread and can be bolted together with the appropriate counterpart. A special threaded connection is, for example, a union end. For hygienic and sterile connections, there are also aseptic unions, in which a female union and threaded spigot are bolted together with a union nut.



Spigot

With this connection type, the valve is connected to the piping by welding (butt weld spigot) or solvent cementing (solvent cement spigots). This minimizes the deadleg in the area around the connections. Whilst special tools are used for welding, plastics such as PVC can be solvent cemented easily and without the need for expensive tools.

Kv value

Kv value definition:

The Ky value is the flow coefficient of a valve.

It is used as a calculation basis for designing and planning processes. Valves of different designs and nominal sizes can be compared with each other using the Kv value.

As valves always have an influence on the volumetric flow, the correct selection of the valve in terms of the Kv value is very important.

Kv	Kv value of an individual valve in conjunction
	with a stroke reading

Kv₁₀₀ Kv value of an individual valve when open 100% (may deviate +/- 10% from Kv₂)

Kv value of a valve series at rated stroke

Kv value determination:

In order to compare the varied geometries, valve designs and nominal sizes of different valves, the Kv value is always determined under the same conditions.

Medium: Water (H_20) Temperature: 5 to 40 °C

pressure outlet side 1 bar

Measurement unit: m³/h

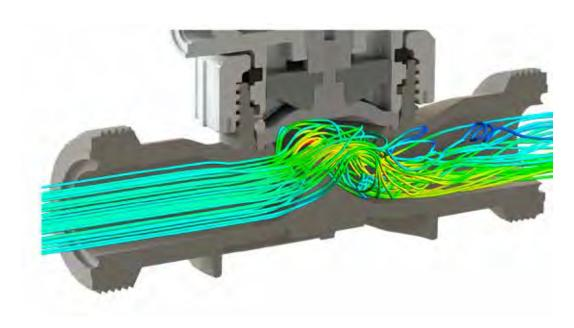
In the US market, the data is usually in US gallons per minute. This value is designated as the Cv value.

Cv value: Measured in US gallons per minute, at a differential pressure Δp of 1 PSI with water

Kv value: Measured in m³ per hour, at a differential

pressure Δp of 1 bar with water

1 Cv = 1.17 x Kv 1 Kv = 0.86 x Cv

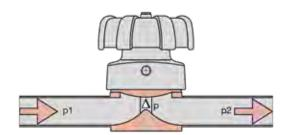


Diaphragm valve flow simulation

Calculation basis for Kv values:

Formulae are used here that take into account all the parameters and physical variables deviating from the test. Since liquids, gases and steam are subject to different laws, different formulae are also used.

The original calculation formulae are very extensive, so simplified standard formulae are used in most cases. Here, it is important that they cannot be fully abbreviated and that the units used for the Q value and the Kv value respectively are identical.



Pressure loss	Kv	for water	for liquid	for steam	for gases
$\Delta p < \frac{p_1}{2}$ $\left(p_2 > \frac{p_1}{2}\right)$	Kv	$=\frac{Q}{\sqrt{\Delta p}}$	$= \frac{Q}{31.6} \cdot \sqrt{\frac{\rho_1}{\Delta p}}$	$=\frac{\dot{m}}{31.6}\cdot\sqrt{\frac{v'}{\Delta p}}$	$= \frac{Q_{N}}{514} \cdot \sqrt{\frac{\rho_{N} \cdot T_{1}}{\Delta p \cdot p_{2}}}$
$\Delta p > \frac{p_1}{2}$ $\left(p_2 < \frac{p_1}{2}\right)$	Kv	$=\frac{Q}{\sqrt{\Delta p}}$	$= \frac{Q}{31.6} \cdot \sqrt{\frac{\rho_1}{\Delta p}}$	$=\frac{\dot{m}}{31.6}\cdot\sqrt{\frac{2\cdot v''}{p_1}}$	$= \frac{Q_{N}}{257 \cdot p_{1}} \cdot \sqrt{p_{N} \cdot T_{1}}$

Kv	m³/h	Flow coefficient of the valve	ρ1	kg/m³	Density of the material in the operating state T_1 and p_2
Q	m³/h	Volumetric flow	ρ_{N}	kg/m³	Density of the gas at 0 °C and 1014 mbar
Q _N	Nm³/h	Volumetric flow of the gas at 0 °C and 1014 mbar	v'	m³/kg	Spec. steam volume at T ₁ and p ₂
$\dot{m}_{max}/\dot{m}_{min}$	kg/h	Maximum/minimum mass flow to be regulated	٧"	m³/kg	Spec. steam volume at $\frac{p_1}{2}$ and T_1
p ₁	bar	Absolute pressure upstream of the positioning element (at Q)	m	kg/h	Mass flow
P ₂	bar	Absolute pressure downstream of the positioning element (at Q)	T,	К	Media temperature
Δp	bar	(Δ p) - pressure differential p ₁ - p ₂ at Q			

Configuration of a control circuit

According to DIN 19226, control or controlling is a process in which the variable to be controlled is continuously measured, compared with the reference variable and influenced in the sense of adjustment to the reference variable. The characteristic feature of control is the closed action circuit in which the controlled variable continuously influences itself within the control circuit.

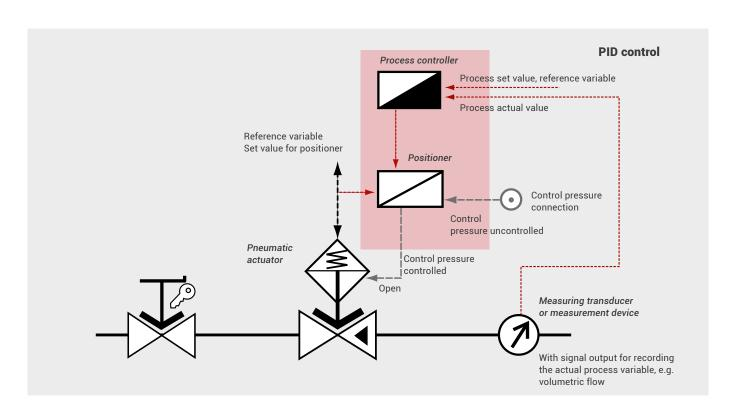
The right design of the control circuit is necessary for good, reliable functionality. The valve and the control or regulating device must be closely adapted to each other.

Example: Electro-pneumatic process control

Positioners and process controllers are available as single and "2 in 1" devices. If the travel is measured mechanically, the positioner must be mounted directly on the positioning element (valve). With electronic travel detection, the positioner can be positioned away from the positioning element.

The control is characterised by:

- Type of control/regulation
- Accuracy of the control
- · Controlled system and its influential factors
- Controller type (2-point, 3-point, P, PI, PD, PID etc.)
- Control task (pressure, temperature, filling level, flow, pH value, etc.)
- Control range of the valve (Kv value)



The example shows a diaphragm valve with a pneumatic membrane actuator in control function "normally closed" (single acting) and a manually operated/lockable diaphragm valve. In the control of volumetric/mass flow, the measuring element (actual value transmitter) should be positioned upstream of the positioning element (valve).

In this way, the volumetric flow on the measurement device is damped so that the control does not experience sudden measuring step jumps. The actual value transmitter must be positioned downstream of the positioning element for pressure and temperature control.

Increase control accuracy, save costs – things to bear in mind

The greater the accuracy of the control, the higher the costs for the components and commissioning as a rule. Under certain process conditions, high-precision controls can only be implemented after substantial effort. This is why you should consider very carefully before planning how accurate the control must be.

The design of a control circuit, the corresponding system layout and the selection of all the necessary components also depends on the level of control accuracy that is sought. The tighter the tolerances of the control, the more precisely the components operate and the higher the reproducibility has to be. Tight tolerances for a control mean that the valve must be selected and designed very carefully:

- Exact calculation of the necessary minimum and maximum Kv value
- Design of the valve and the control fitting in line with this optimum control range
- · Jolt-free actuator without slipping-sticking effect
- Long stroke distance, combined with small increase in cross-section at the valve seat
- How the valve controls depends on the design; for a shutoff function (close tight), an additional open/close valve may be required
- Selection of the right controller type and controller
- Precise coordination of process controller, positioner, valve, sensor system and measuring transducer



Basic terms relating to valve control

Open loop control

Control is to be understood as a process in which one or more process variables are influenced by one or more input variables of a system. The current state of the system is not normally taken into account. A control is an open action circuit without an automatic set-actual comparison. Faults are not detected by the system.

Closed loop control

In a closed loop, the actual value and the controlled variable of a system are measured continuously and compared with the set value, the reference variable. This aims to ensure that the target variable is achieved and remains constant.

The difference between these two variables is the control difference or the control error. Depending on the measured difference, a positioning process is initiated to adapt the control difference to the reference variable. Regulation is therefore a closed loop process.

Example:

To fill a container with a constant drain, a valve – the positioning element – is opened. The filling level and the filling speed can be influenced by the position of the valve. When the desired filling level has been reached or the filling speed is to be changed, the valve must be actuated again. By monitoring the process over a certain period of time and repeatedly readjusting the valve position, it will be possible to keep the filling level constant after a certain time. However, this example works only if the process does not change.

Example:

The fermentation of biomass is strongly influenced by the ambient conditions, as different bacterial groups favour certain temperature ranges. To optimize the gas return, a constant process temperature of between 50 and 57 °C should be maintained in the fermentation tanks. Disturbance variables, e.g. external temperature, can be compensated for through temperature control. Control action is consequently taken if the target variable is exceeded or fallen short of. This is a closed action path.



Discontinuous control

A process which takes place in several steps is known as discontinuous control. The correcting variable on the controller jumps back and forth between discrete values. Depending on how many states the correcting variable can adopt, it refers to two, three or multi-point controllers. A two-point controller has only two switching states, "OPEN" and "CLOSED".

Due to the erratic switching of the controller, the controlled variable fluctuates within a certain range around the set value. By installing energy stores and through the correct setting of time constants, the controlled variable can be kept constant without too great a fluctuation even in discontinuous control.

However, this also strongly depends on the controlled system to be designed, any disturbance variables and the selection of the positioning elements and sensors.

The fluctuation width of the controlled variable depends on different factors (e.g. reaction time of the control circuit, characteristic of the valve).

Closed loop control

Continuous controllers intervene continuously in the process and influence the positioning element accordingly. The positioning process runs permanently. The correcting variable of the controller can adopt any value within the given fluctuation width.

A sensor continuously measures the process variable and passes on the signal to the positioner. This compares it with the set value and influences the valve position accordingly.



Basic terms relating to valve control

Controlled variable x (actual value):

The variable to be controlled in a process is referred to as x. Controlled variables in plant engineering are, for example, temperature, pressure, flow, pH value, hardness.

Reference variable w (set value):

The reference variable indicates the value which the process variable should adopt. Its value in the form of an electrical variable (current or voltage), for example, is compared with the controlled variable x.

Control difference e = w-x

The control difference is the difference between the controlled variable and the reference variable. It is the input variable for the controlled element. The control error is exactly the same size as the control difference but with the inverse sign.

Correcting variable y

The correcting variable is the output variable of the controller and has a direct influence on the positioning element. It depends on the control parameters of the controller and the control error.

Disturbance variable z

Factors which have an undesirable influence on a process and therefore change the controlled variables are referred to as disturbance variables.

Positioning range yh

The correcting variable y of a controller is within the positioning range. This can be defined accordingly depending on the controller used.

Positioning element

The positioning element influences the process to match the controlled variable to the reference variable. Positioning elements in plant engineering are, for example, valves, pumps and heat transfer elements.

Controlled element

The controlled element creates the correcting variable from the control difference. The controlled element is part of the controller.

Dead zone

If a controlled variable only reacts to the changes at the positioning element after a certain time, we refer to controlled systems with dead zone. Examples of such controlled systems are compressible media pressure control or the continuing flow of a medium from a pipe into a container after a valve has been closed.

Energy store

Control processes may run with delays due to the energy stores occurring in every controlled system. This is clearly seen in heating processes in systems. Pipes, containers and valves also have to achieve a temperature increase. At the same time, the energy loss to the environment increases with rising Δt . Energy stores have a damping effect on the temperature rise in the system in this case.



Controlled systems are basically characterised by their time behaviour. This determines the effort and the accuracy with which a control task can be tackled.

The jump response of the controlled system is used to represent this system dynamic. The jump response shows how the controlled variable reacts to changes in the correcting variable. Controlled systems are divided into four basic types by their timing. At the same time, a distinction must be made between systems with compensation and systems without compensation. In systems with compensation, a new end value is set whilst systems without compensation do not achieve a new equilibrium.

P controlled systems

In P controlled systems, the controlled variable always changes proportionally to the correcting variable. Adaptation takes place without a time delay.

I controlled systems

An I controlled system exhibits an integral behaviour and has no compensation. The controlled system does not achieve an equilibrium if the correcting variable is not zero. The correcting variable changes continuously so that the controlled variable rises or falls permanently.

Systems with dead zone

In controlled systems with dead zone, the controlled variable only reacts to the positioning intervention after a certain delay. This frequently leads to oscillations, especially when the controlled variable and the correcting variable change periodically in relation to each other and

offset to the dead zone. Dead zones are usually caused in the process sequence or in the plant design (lead times, lag times, positioning of the sensor, controller and positioning element, etc.). Many of these influential variables can be optimized by appropriate plant design for control-specific requirements. Everything else must be influenced by an appropriate design of the control circuit.

Systems with energy stores

Control processes may run with delays due to the use of energy stores occurring in every controlled system. This is clearly seen in heating processes in systems. Pipes, containers and valves also have to achieve a temperature increase. At the same time, the energy loss to the environment increases with rising Δt . Energy stores have a damping effect on the temperature change in this case. Compensation vessels and bladder accumulators in hydraulic systems, for example, have the same effect, they delay the change in pressure.

Whether and to what extent the energy stores influence the control dynamic is different in every system. It may be ignored in the design of the control circuit depending on the influence on the control circuit.

Complex controlled systems are usually a mixture of the four basic types above with and without compensation. For this reason, the most common positioners are also combinations of the types described above.



Basic terms relating to valve control

Controller selection and controller design

It is important to conduct an exact analysis of the controlled system in order to design the control circuit and its components. Make sure that valves are only assigned one function in a control circuit to guarantee perfect design and operation. The selection of the controller depends on the controlled system (integral or proportional), the delays and energy stores, the desired speed of the control and whether a remaining control error is acceptable.

The following brief characteristics can be used as a rough quideline:

- P controllers are used in easy to control systems in which a remaining control difference is acceptable.
- I controllers are suitable for systems with a low control dynamic. The systems should not contain any long delays.
- Proportional derivation controllers are suitable for systems with major delays in which a remaining control error is not a problem.
- PI controllers achieve a dynamic control behaviour. They can also be used for systems with delays.
- PID controllers are always used when the operating time of a PI controller is insufficient in systems with longer delays. PID controllers are the fastest and most accurate controllers for complex control tasks.

Control tasks

The following table gives you an initial idea of which controls are to be preferred for different applications. It is only a rough guide; every controlled system must be designed to meet the requirements of the actual plant.

Application	Controller type			
	Р	PI	PID	
Pressure	0	•	•	
Flow	-	•	0	
Filling level	•	_	-	
Temperature	0	•	•	
pH value	0	•	•	

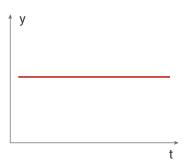
- Very suitable
- o Conditionally suitable
- Not suitable

Controlled element	Control error	Actuating speed
Р	permanent	fast
1	idle	slow
PD	permanent	very fast
PI	idle	fast
PID	idle	very fast

P controller

A P controller is a proportionally acting controller. The initial variable (correcting variable y) is always proportional to the control difference. P controllers respond very quickly and have an immediate positioning effect. but they have a permanent control difference between the reference variable and the controlled variable.

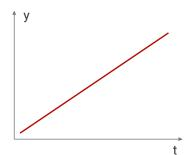
The proportional action factor Kp to be set on the controller influences the reaction of the controller to a control error. A large Kp leads to a stronger control intervention and lower control errors. Too high a proportional action factor can, however, lead to oscillations.



I controllers

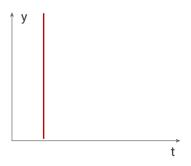
I controllers are integrally acting controllers. A proportional relation exists between control error and actuating speed. I controllers are slower than P controllers but eliminate the control difference completely. The I component in a controller therefore leads to an increase in the accuracy.

The speed of the controller depends on the integral action time Tn. The greater the integral action time, the slower the controller responds. This is because the correcting variable y only rises slowly. If too small an integral action time Tn is selected so that the controller reaches the specified reference variable faster, oscillations may occur.



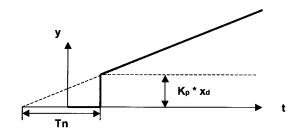
D controllers

D controllers are controllers with a differentiating action. D controllers only affect the speed with which the control difference changes. They therefore react very quickly independently of the control difference. High positioning amplitudes are achieved even at low control difference. It does not recognise a constant control error. D controllers are only used in practice in connection with P and I controllers.



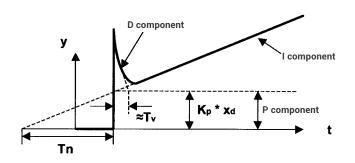
PI controllers

A P and an I controller are connected in parallel in a PI controller. It reacts very quickly and leads to a full control without remaining control error. The control behaviour is influenced by the proportional action factor Kp and the integral action time Tn. PI controllers are very variable in their control.



PID controller

In the PID controller, a D component is connected to the PI controller. This leads to faster transient oscillation of the control, i.e. reaching the idle state. PID controllers are particularly suitable for controlled systems with large energy stores, i.e. for higher order systems.



Product directory

GEMÜ 1002	238	GEMÜ 410	
GEMÜ 1031	232	GEMÜ 417	130
GEMÜ 1034	232	GEMÜ 423	144
GEMÜ 1035	232	GEMÜ 4231	236
GEMÜ 1098	234	GEMÜ 4232	236
GEMÜ 1101	237	GEMÜ 4240	202
GEMÜ 1104		GEMÜ 4241	
GEMÜ 1110		GEMÜ 4242	
GEMÜ 1114		GEMÜ 481 Victoria	
GEMÜ 1151		GEMÜ 487 Victoria	
GEMÜ 1152		GEMÜ 488 Victoria	
GEMÜ 1161		GEMÜ 491 Edessa	
GEMÜ 1106		GEMÜ 497 Edessa	
GEMÜ 1107		GEMÜ 498 Edessa	
GEMÜ 1108		GEMÜ 567 BioStar control	
GEMÜ 1109		GEMÜ 600HP	
GEMÜ 1116		GEMÜ 601	
GEMÜ 1118		GEMÜ 612	
GEMÜ 1200		GEMÜ 673	
GEMÜ 1201		GEMÜ 602	
GEMÜ 1211		GEMÜ 605	
GEMÜ 1214		GEMÜ 625	
GEMÜ 1205		GEMÜ 687	
GEMÜ 1210		GEMÜ 610	
GEMÜ 1215		GEMÜ 615	
GEMÜ 1216		GEMÜ 695	
GEMÜ 1219		GEMÜ 617	
GEMÜ 1225		GEMÜ 620	
GEMÜ 122x	232	GEMÜ 630	
GEMÜ 1230	192	GEMÜ 650 BioStar	
GEMÜ 1231	192	GEMÜ 653 BioStar	. 69
GEMÜ 1232	192	GEMÜ 654 BioStar	. 70
GEMÜ 1234	195	GEMÜ 675	. 68
GEMÜ 1235	196	GEMÜ 677HP PurePlus	. 61
GEMÜ 1236	196	GEMÜ 690HP PurePlus	. 81
GEMÜ 125x		GEMÜ 710	
GEMÜ 1276		GEMÜ 717	
GEMÜ 127x		GEMÜ 740	
GEMÜ 1300		GEMÜ 741	162
GEMÜ 1310		GEMÜ 748	
GEMÜ 1434 µPos		GEMÜ 791	
GEMÜ 1434 000 Z IK		GEMÜ 797	
GEMÜ 1434 000 Z IK GEMÜ 1435 ePos		GEMÜ 798	
GEMÜ 1436 cPos		GEMÜ 800	
GEMÜ 1436 CPOS GEMÜ 1436 eco cPos		GEMÜ 800HP	
GEMÜ 1450		GEMÜ 840	
GEMÜ 1460		GEMÜ 850	
GEMÜ 1461		GEMÜ 850HP	
GEMÜ 1470		GEMÜ C12A	
GEMÜ 1750		GEMÜ C30 HydraLine	
GEMÜ 1755		GEMÜ C31 HydraLine	
GEMÜ 2022		GEMÜ C32 HydraLine	
GEMÜ 2023		GEMÜ C38 SonicLine	
GEMÜ 3140		GEMÜ C50 iComLine	
GEMÜ 3240	224	GEMÜ C51 iComLine	100

1
6
0
2
4
7
9
1
5
8
8
8
9
3
0
2
4
3
0
4
9
4

Hypalon® is a registered trademark of DuPont
Rilsan® is a registered trademark of Arkema
PrimeLock® is a registered trademark of Entegris
Halar® is a registered trademark of Solvay
TFM™ is a registered trademark of Dyneon/3M Company
Kevlar® is a registered trademark of DuPont

Worldwide presence

AUSTRALIA

GEMÜ Australia Pty. Ltd Unit 4 - 8/10 Yandina Road West Gosford, NSW 2250 Phone: +61-2-43 23 44 93 Fax: +61-2-43 23 44 96 mail@gemu.com.au

AUSTRIA

GEMÜ GmbH Europaring F15 401 2345 Brunn am Gebirge Phone: +43 2236 30 43 45-0 Fax:+43 2236 30 43 45-31 info@gemue.at

BELGIUM

GEMÜ Valves bvba/sprl Koning Albert 1 laan, 64 1780 Wemmel Phone: +32 2 702 09 00 Fax: +32 2 705 55 03 info@gemue.be

BRAZIL / SOUTH AMERICA

GEMÜ Indústria de Produtos Plásticos e Metalúrgicos Ltda. Rue Marechal Hermes, 1141 83.065-000 São José dos Pinhais Paraná Phone: +55-41-33 82 24 25

Phone: +55-41-33 82 24 2 Fax: +55-41-33 82 35 31 gemu@gemue.com.br

CANADA

GEMÜ Valves Canada Inc. 2572 Daniel-Johnson Boulevard Laval, Quebec H7T 2R8 Phone: +1-450-902-2690 Fax: +1-404-3 44 4003 info@gemu.com

CHINA

GEMÜ Valves (China) Co., Ltd No.518, North Hengshahe Road Minhang District, 201108 Shanghai Phone: +86-21-2409 9878 info@gemue.com.cn

DENMARK

GEMÜ ApS Industriparken 16-18 2750 Ballerup Phone: +45 70 222 516 info@gemue.dk

FRANCE

GEMÜ S.A.S 1 Rue Jean Bugatti CS 99308 Duppigheim 67129 Molsheim Cedex Phone: +33-3 88 48 21 00 info@gemu.fr

INTERCARAT 1 Rue Jean Bugatti CS 99308 Duppigheim 67129 Molsheim Cedex Phone: +33-3 88 48 21 20 sales@intercarat.com

GERMANY

GEMÜ Gebr. Müller GmbH & Co. KG Fritz-Müller-Straße 6 - 8 74653 Ingelfingen-Criesbach Postfach 30 74665 Ingelfingen-Criesbach

Phone: +49 (0)7940-12 30 Fax: +49 (0)7940-12 31 92 (Domestic) Fax: +49 (0)7940-12 32 24 (Export) info@gemue.de

Inevvo solutions GmbH & Co. KG Fritz-Müller-Platz 1 74676 Niedernhall-Waldzimmern Phone: +49 (0)7940-12 38 681 info@inevvo-solutions.com

GREAT BRITAIN

GEMÜ Valves Ltd. 10 Olympic Way Birchwood, Warrington WA2 0YL Phone:+44-19 25-82 40 44 Fax:+44-19 25-82 80 02 info@gemu.co.uk

6 HONG KONG

GEMÜ (Hong Kong) Co., Ltd. Room 2015, Tower B, Regent Centre, 70 TA Chuen Ping Street Kwai Chung, N.T., Hong Kong P.R. China Phone: +852 6873 8280 Fax: +852 6873 8280 info@gemue.com.cn

DINDIA

GEMÜ Branch Office India Room Number 135, 1st Floor, 101-104, B-Wing, GCP Business Centre Opp. Memnagar Fire Station Vijay Cross Road Ahmedabad - 380 014 Phone: +91-79-6134 4423 Fax: +91-79-25450439 sales@gemu.in

GINDONESIA

GEMU Valves Pte Ltd (Indonesia Representative Office) Rukan Mangga Dua Square Block F17, 2nd Floor Jl. Gunung Sahari Raya No. 1 Jakarta Utara 14420 Indonesia Phone: +62 (21) - 6231 0035 Fax +62 (21) - 2907 4643 info@gemu.co.id

G IRELAND

GEMÜ Ireland Ltd 15 Eastgate Drive Eastgate Business Park Little Island Co. Cork Phone: +353 (0)21 4232023 Fax: +353 (0)21 4232024 info@gemu.ie

GITALY

GEMÜ S.r.l. Via Giovanni Gentile, 3 20157 Milano Phone: +39-02-40044080 Fax: +39-02-40044081 info@gemue.it

GJAPAN

GEMÜ Japan Co., Ltd. 2-5-6, Aoi, Higashi-ku, Nagoya, Aichi, 461-0004 Phone: +81-52-936-2311 Fax: +81-52-936-2312 info@gemu.jp

MALAYSIA

GEMU VALVES MALAYSIA SDN. BHD. D-2-01, Capital 4,Oasis Square No. 2, Jalan PJU 1A/7A Ara Damansara 47301 Petaling Jaya Selangor Darul Ehsan Phone: +(603)- 7832 7640 Fax: +(603)- 7832 7649 info@gemu.com.sq

MEXICO

GEMU Valvulas S.A. de C.V. German Centre, Av. Santa Fe No. 170 – OF. 5-1-05 Col. Lomas de Santa Fe, Del. Alvaro Obregon 01210 Mexico, D.F. Phone: +52 55 7090 4161 +52 55 7090 4179

BRUSSIA

OOO "GEMÜ GmbH" Uliza Shipilovskaya, 28A 115563, Moskau Phone: +7(495) 662-58-35 Fax: +7(495) 662-58-35 info@gemue.ru

SINGAPORE

GEMÜ Valves PTE. LTD. 25 International Business Park German Centre #03-73/75 Singapore 609916 Phone: +65-65 62 76 40 Fax: +65-65 62 76 49 info@gemu.com.sg

SOUTH AFRICA

GEMÜ Valves Africa Pty. Ltd Cnr Olympic Duel Avenue And Angus Cresent, Northlands Business Park (Stand 379), New Market Road Randburg Phone: +27 11 462 7795 Fax: +27 11 462 4226 info@gemue.co.za

SWEDEN

GEMÜ Armatur AB Heljesvägen 8 437 36 Lindome Phone: +46-31-996500 order@gemu.se

SWITZERLAND

GEMÜ GmbH Seetalstr. 210 6032 Emmen Phone: +41-41-7 99 05 05 Fax: +41-41-7 99 05 85 info@gemue.ch

GEMÜ Vertriebs AG Lettenstrasse 3 6343 Rotkreuz Phone: +41-41-7 99 05 55 Fax: +41-41-7 99 05 85 vertriebsag@gemue.ch

TAIWAN

GEMÜ Taiwan Ltd. 9F.-5, No.8, Ziqiang S. Rd. Zhubei City Hsinchu County 302, Taiwan (R.O.C.) Phone: +886-3-550-7265 Fax: +886-3-550-7201 office@gemue.tw

UNITED STATES

GEMÜ Valves Inc. 3800 Camp Creek Parkway Suite 120, Building 2600 Atlanta, Georgia 30331 Phone: +1-678-5 53 34 00 Fax: +1-404-3 44 93 50 info@gemu.com

In addition to these subsidiaries, GEMÜ has a global partner network.

Contact details: www.gemu-group.com/ en_GB/kontakte/



GEMÜ Manufacturing site GEMÜ Produktionsstandort

GEMÜ Subsidiary

GEMÜ Tochtergesellschaft